STATISTICAL AUDIT

OKLAHOMA HORSE RACING COMMISSION STATISTICAL REPORT OF OPERATIONS - REMINGTON PARK THOROUGHBRED RACE MEETING

August 18, 2011 through December 10, 2011





Oklahoma State Auditor & Inspector Gary A. Jones, CPA, CFE OKLAHOMA HORSE RACING COMMISSION
STATISTICAL REPORT OF OPERATIONS
REMINGTON PARK – THOROUGHBRED RACE MEETING
AUGUST 18, 2011 THROUGH DECEMBER 10, 2011

Oklahoma State Auditor & Inspector

2300 N. Lincoln Blvd. • State Capitol, Room 100 • Oklahoma City, OK 73105 • Phone: 405.521.3495 • Fax: 405.521.3426

March 30, 2012

TO THE MEMBERS OF THE OKLAHOMA HORSE RACING COMMISSION

Transmitted herewith is the Statistical Report of Operations for Remington Park Thoroughbred Meet of August 18, 2011 through December 10, 2011. The report is the result of our monitoring and data accumulation in accordance with the State Auditor and Inspector's contract with the Oklahoma Horse Racing Commission.

The goal of the State Auditor and Inspector is to promote accountability and fiscal integrity in state and local government. Maintaining our independence as we provide this service to the taxpayers of Oklahoma is of utmost importance.

We wish to take this opportunity to express our appreciation for the assistance and cooperation extended to our Office during our engagement.

Sincerely,

GARY A. JONE, CPA, CPE

say af

OKLAHOMA STATE AUDITOR & INSPECTOR

OKLAHOMA HORSE RACING COMMISSION STATISTICAL REPORT OF OPERATIONS REMINGTON PARK – THOROUGHBRED RACE MEETING AUGUST 18, 2011 THROUGH DECEMBER 11, 2011

TABLE OF CONTENTS

	Page
STATE AUDITOR AND INSPECTOR LETTER	ii
INTRODUCTORY COMMENTS	iii
DISTRIBUTION SUMMARY OF NET WAGERED	2
DISTRIBUTION SUMMARY OF NET WAGERED - LIVE DAYS	3
DISTRIBUTION SUMMARY OF NET WAGERED - SIMULCAST DAYS	4
DISTRIBUTION SUMMARY OF NET WAGERED - GUEST FACILITIES	5
NET WAGERED BY POOL	6
NET WAGERED BY BREED	7
NUMBER OF RACES BY BREED	8
OTHER STATISTICAL INFORMATION	9
PRIOR YEAR COMPARISON OF DISTRIBUTION SUMMARY OF NET WAGERED	10
PRIOR YEAR COMPARISON OF NET WAGERED BY POOL	11
PRIOR YEAR COMPARISON OF NET WAGERED BY BREED	12
PRIOR YEAR COMPARISON OF NUMBER OF RACES BY BREED	13
PRIOR YEAR COMPARISON OF OTHER STATISTICAL INFORMATION	14
ENDNOTES	15
APPENDIX	16

2300 N. Lincoln Blvd. • State Capitol, Room 100 • Oklahoma City, OK 73105 • Phone: 405.521.3495 • Fax: 405.521.3426

TO THE MEMBERS OF THE OKLAHOMA HORSE RACING COMMISSION

We compiled the information presented in this report from the statistical data obtained from the American Tote Company located at Remington Park for the Thoroughbred Race Meeting for August 18, 2011 through December 10, 2011.

We were not engaged to perform an audit in accordance with generally accepted auditing standards, the objective of which would be the expression of an opinion on specified elements or accounts. Accordingly, we do not express such an opinion. This report relates only to the procedures specified above and does not extend to any financial statements of the racetracks taken as a whole.

In planning and performing these procedures, we considered the internal control structure of the pari-mutuel departments; however, our procedures were substantially less in scope than the procedures we would have applied if we had been engaged to express an opinion on the internal control. Accordingly, we do not express an opinion on their internal control structure.

Sincerely.

GARY A. JONES, CPA, CPE

OKLAHOMA STATE AUDITOR & INSPECTOR

March 30, 2012

INTRODUCTORY COMMENTS

Statistical data and information contained herein are for presentation purposes only. Summations may differ due to rounding.

Statistical data compiled for this report is presented as a summary of wagers (handle), distribution of fees, commissions, and purses for each race meeting by association or fair. This compilation of statistical data does not purport to replace any association or independent auditor's end-of-meet conclusions.

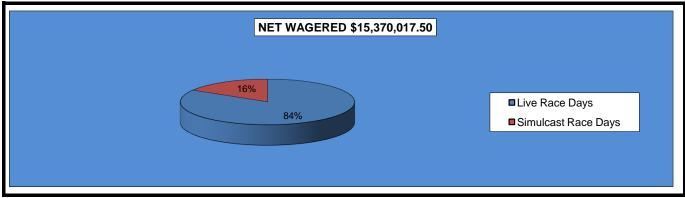
Data contained in this report was compiled from the American Tote Company located at Remington Park.

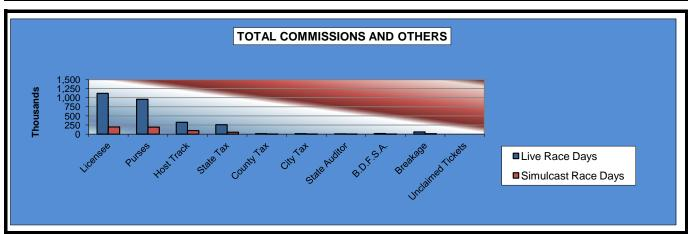
Reference notes behind titles (See Note) indicate clarifying data in the Endnotes of this report.

A glossary of report terms, titles, and headings can be found in the Appendix.

OKLAHOMA HORSE RACING COMMISSION STATISTICAL REPORT OF OPERATIONS REMINGTON PARK THOROUGHBRED RACE MEET DISTRIBUTION SUMMARY OF NET WAGERED AUGUST 18, 2011 THROUGH DECEMBER 10, 2011

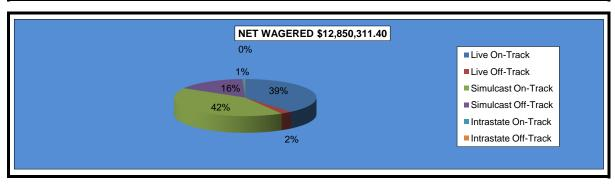
	Live Days	Simulcast Days	Total	Guest Facilities (See Note 1)	Grand Total
NET WAGERED	\$12,850,311.40	\$2,519,706.10	\$15,370,017.50	\$48,160,960.82	\$63,530,978.32
COMMISSIONS:					
Licensee	1,120,679.17	195,891.05	1,316,570.22	789,166.26	2,105,736.48
Purses	957,704.61	191,015.98	1,148,720.59	567,820.54	1,716,541.13
Host Track	325,171.87	95,889.30	421,061.17	0.00	421,061.17
State Tax	257,006.21	50,394.12	307,400.33	143,233.39	450,633.72
County Tax (See Note 4)	10,706.88	3,566.95	14,273.83	0.00	14,273.83
City Tax (See Note 4)	10,706.88	3,566.95	14,273.83	0.00	14,273.83
State Auditor	7,768.47	2,495.38	10,263.85	0.00	10,263.85
Breeding Development Fund					
Special Account (B.D.F.S.A.)	14,890.50	75.56	14,966.06	23,118.27	38,084.33
OTHERS:					
Breakage	60,133.96	9,512.00	69,645.96	0.00	69,645.96
Unclaimed Tickets (See Note 3)	0.00	0.00	0.00	0.00	0.00
TOTAL COMMISSIONS AND OTHERS:	\$2,764,768.55	\$552,407.29	\$3,317,175.84	\$1,523,338.46	\$4,840,514.30
NET PAID TO THE PUBLIC	\$10,085,542.85	\$1,967,298.81	\$12,052,841.66		

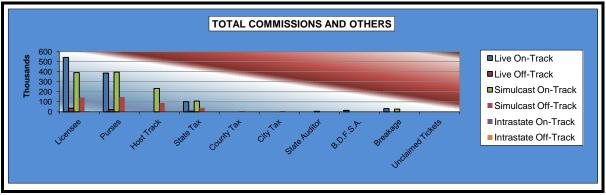




OKLAHOMA HORSE RACING COMMISSION STATISTICAL REPORT OF OPERATIONS REMINGTON PARK THOROUGHBRED RACE MEET DISTRIBUTION SUMMARY OF NET WAGERED-LIVE DAYS AUGUST 18, 2011 THROUGH DECEMBER 10, 2011

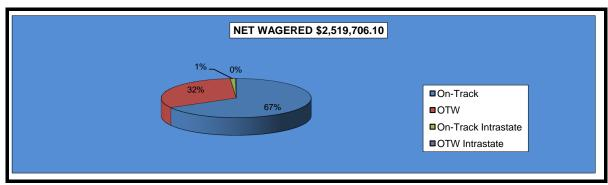
			Live Da	ys			
	Live)	Simu	lcast	Intra	state	Grand
	On-Track	OTW	On-Track	OTW	On-Track	OTW	Total
NET WAGERED	\$5,012,051.20	\$319,042.80	\$5,389,156.40	\$2,036,623.10	\$69,797.00	\$23,640.90	\$12,850,311.40
COMMISSIONS:							
Licensee	541,993.13	37,293.96	391,523.58	142,035.93	6,149.40	1,683.17	1,120,679.17
Purses	385,551.98	22,862.24	395,965.50	147,011.09	4,613.94	1,699.86	957,704.61
Host Track	0.00	0.00	233,276.52	88,157.83	2,791.88	945.64	325,171.87
State Tax	100,241.02	6,380.86	107,783.13	40,732.46	1,395.94	472.80	257,006.21
County Tax	0.00	1,435.69	0.00	9,164.80	0.00	106.38	10,706.88
City Tax	0.00	1,435.69	0.00	9,164.80	0.00	106.38	10,706.88
State Auditor	0.00	319.04	5,389.16	2,036.62	0.00	23.64	7,768.47
Breeding Development Fund							
Special Account (B.D.F.S.A.)	14,678.78	0.00	0.00	0.00	211.72	0.00	14,890.50
OTHERS:							
Breakage	32,565.53	0.00	27,215.33	0.00	353.10	0.00	60,133.96
Unclaimed Tickets	0.00	0.00	0.00	0.00	0.00	0.00	0.00
TOTAL COMMISSIONS							
AND OTHERS:	\$1,075,030.44	\$69,727.49	\$1,161,153.22	\$438,303.54	\$15,515.98	\$5,037.88	\$2,764,768.55
NET PAID TO THE PUBLIC	\$3,937,020.76	\$249,315.31	\$4,228,003.18	\$1,598,319.56	\$54,281.02	\$18,603.02	\$10,085,542.85

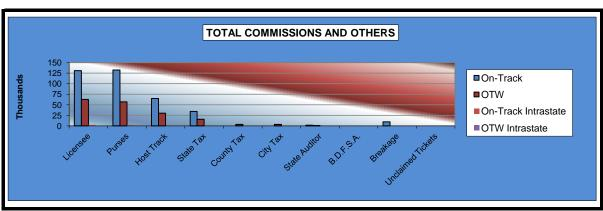




OKLAHOMA HORSE RACING COMMISSION STATISTICAL REPORT OF OPERATIONS REMINGTON PARK THOROUGHBRED RACE MEET DISTRIBUTION SUMMARY OF NET WAGERED-SIMULCAST DAYS AUGUST 18, 2011 THROUGH DECEMBER 10, 2011

		Simulcas	t Days		
	Simulcas	st	Intrastat	e	Grand
	On-Track	OTW	On-Track	OTW	Total
NET WAGERED	\$1,702,728.90	\$787,723.10	\$24,322.40	\$4,931.70	\$2,519,706.10
COMMISSIONS:					
Licensee	130,873.23	62,481.08	2,144.20	392.54	195,891.05
Purses	132,275.98	56,775.76	1,613.35	350.89	191,015.98
Host Track	64,759.73	29,959.40	972.90	197.27	95,889.30
State Tax	34,054.58	15,754.46	486.45	98.63	50,394.12
County Tax	0.00	3,544.75	0.00	22.19	3,566.95
City Tax	0.00	3,544.75	0.00	22.19	3,566.95
State Auditor	1,702.73	787.72	0.00	4.93	2,495.38
Breeding Development Fund					
Special Account (B.D.F.S.A.)	0.00	0.00	75.56	0.00	75.56
OTHERS:					
Breakage	9,402.36	0.00	109.64	0.00	9,512.00
Unclaimed Tickets	0.00	0.00	0.00	0.00	0.00
TOTAL COMMISSIONS					
AND OTHERS:	\$373,068.61	\$172,847.93	\$5,402.10	\$1,088.65	\$552,407.29
NET PAID TO THE PUBLIC	\$1,329,660.29	\$614,875.17	\$18,920.30	\$3,843.05	\$1,967,298.81

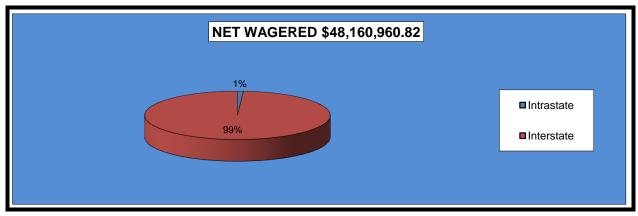


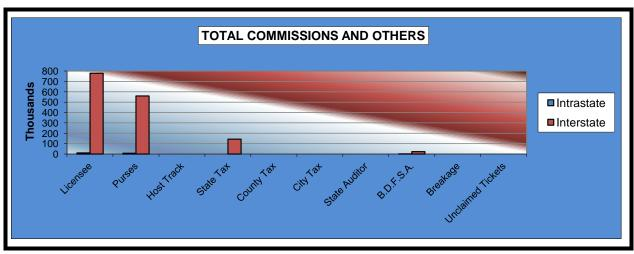


OKLAHOMA HORSE RACING COMMISSION STATISTICAL REPORT OF OPERATIONS REMINGTON PARK THOROUGHBRED RACE MEET

DISTRIBUTION SUMMARY OF NET WAGERED-GUEST FACILITIES AUGUST 18, 2011 THROUGH DECEMBER 10, 2011

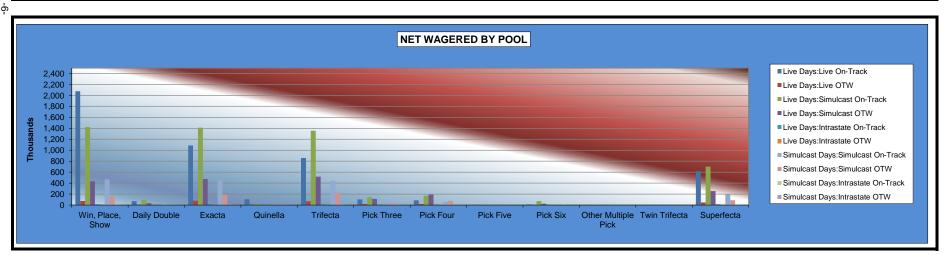
	Guest F		Grand
	Intrastate	Interstate	Total
NET WAGERED	\$484,243.80	\$47,676,717.02	\$48,160,960.82
	¥ 10 1,= 10100	¥, o. o, o _	¥ 15,135,03535=
COMMISSIONS:			
Licensee	10,879.20	778,287.06	789,166.26
Purses	7,896.91	559,923.63	567,820.54
Host Track	0.00	0.00	0.00
State Tax	0.00	143,233.39	143,233.39
County Tax	0.00	0.00	0.00
City Tax	0.00	0.00	0.00
State Auditor	0.00	0.00	0.00
Breeding Development Fund			
Special Account (B.D.F.S.A.)	335.01	22,783.26	23,118.27
OTHERS:			
Breakage	0.00	0.00	0.00
Unclaimed Tickets	0.00	0.00	0.00
TOTAL COMMISSIONS			
AND OTHERS:	\$19,111.12	\$1,504,227.34	\$1,523,338.46





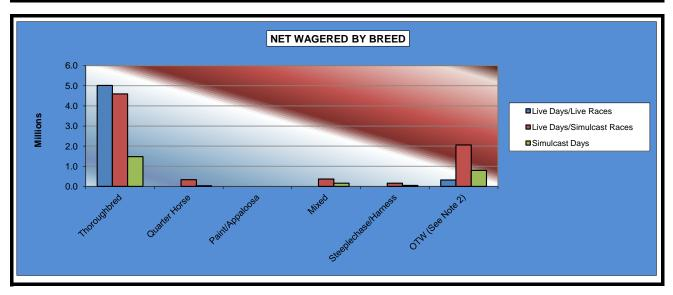
OKLAHOMA HORSE RACING COMMISSION STATISTICAL REPORT OF OPERATIONS REMINGTON PARK THOROUGHBRED RACE MEET NET WAGERED BY POOL AUGUST 18, 2011 THROUGH DECEMBER 10, 2011

			Live Da	ivs				Simulcast	Davs				
	Live Ra	ices	Simulcas	t Races	Intras	tate	Simulcast	Races	Intrasta	ate	Tot	al	Grand
	On-Track	OTW	On-Track	OTW	On-Track	OTW	On-Track	OTW	On-Track	OTW	On-Track	OTW	Total
Win, Place, Show	\$2,076,286.00	\$74,003.00	\$1,422,826.00	\$432,225.00	\$15,895.00	\$7,026.00	\$472,002.00	\$154,834.00	\$5,101.00	\$993.00	\$3,992,110.00	\$669,081.00	\$4,661,191.00
Daily Double	70,225.00	8,206.00	95,424.00	31,431.00	746.00	57.00	27,848.00	9,926.00	204.00	8.00	194,447.00	49,628.00	244,075.00
Exacta	1,086,700.00	80,594.00	1,409,407.00	472,681.00	18,304.00	6,869.00	449,362.00	189,998.00	7,148.00	1,121.00	2,970,921.00	751,263.00	3,722,184.00
Quinella	104,488.00	3,917.00	24,508.00	2,509.00	2,216.00	219.00	5,860.00	1,174.00	716.00	50.00	137,788.00	7,869.00	145,657.00
Trifecta	857,478.00	67,597.00	1,354,100.00	516,668.00	15,895.00	6,696.50	442,657.00	225,516.00	5,176.00	2,264.50	2,675,306.00	818,742.00	3,494,048.00
Pick Three	103,163.00	16,932.00	139,969.00	110,713.00	311.00	4.00	38,647.00	32,139.00	269.00	2.00	282,359.00	159,790.00	442,149.00
Pick Four	85,138.00	17,645.00	170,079.00	190,942.00	91.00	9.00	58,181.00	77,874.00	81.00	2.00	313,570.00	286,472.00	600,042.00
Pick Five	0.00	0.00	0.00	0.00	0.00	0.00	0.00	0.00	0.00	0.00	0.00	0.00	0.00
Pick Six	11,445.00	3,278.00	70,394.00	24,492.00	0.00	0.00	14,400.00	7,156.00	0.00	0.00	96,239.00	34,926.00	131,165.00
Other Multiple Pick	0.00	0.00	0.00	0.00	0.00	0.00	0.00	0.00	0.00	0.00	0.00	0.00	0.00
Twin Trifecta	0.00	0.00	0.00	0.00	0.00	0.00	0.00	0.00	0.00	0.00	0.00	0.00	0.00
Superfecta	617,128.20	46,870.80	702,449.40	254,962.10	16,339.00	2,760.40	193,771.90	89,106.10	5,627.40	491.20	1,535,315.90	394,190.60	1,929,506.50
NET WAGERED	\$5,012,051.20	\$319,042.80	\$5,389,156.40	\$2,036,623.10	\$69,797.00	\$23,640.90	\$1,702,728.90	\$787,723.10	\$24,322.40	\$4,931.70	\$12,198,055.90	\$3,171,961.60	\$15,370,017.50



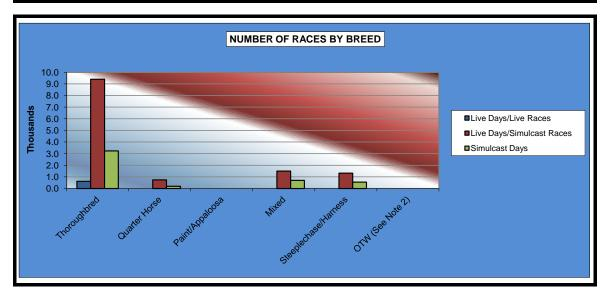
OKLAHOMA HORSE RACING COMMISSION STATISTICAL REPORT OF OPERATIONS REMINGTON PARK THOROUGHBRED RACE MEET NET WAGERED BY BREED AUGUST 18, 2011 THROUGH DECEMBER 10, 2011

	Live Da	avs		Total	Total	
	Live Simulcast Races Races		Simulcast Days	Live Races	Simulcast Races	Grand Total
Thoroughbred	\$5,012,051.20	\$4,594,632.00	\$1,481,441.50	\$5,012,051.20	\$6,076,073.50	\$11,088,124.70
Quarter Horse	0.00	334,764.00	37,038.00	0.00	371,802.00	371,802.00
Paint/Appaloosa	0.00	0.00	0.00	0.00	0.00	0.00
Mixed	0.00	368,329.60	163,086.90	0.00	531,416.50	531,416.50
Steeplechase/Harness	0.00	161,227.80	45,484.90	0.00	206,712.70	206,712.70
OTW (See Note 2)	319,042.80	2,060,264.00	792,654.80	319,042.80	2,852,918.80	3,171,961.60
		_		_	_	
NET WAGERED	\$5,331,094.00	\$7,519,217.40	\$2,519,706.10	\$5,331,094.00	\$10,038,923.50	\$15,370,017.50



OKLAHOMA HORSE RACING COMMISSION STATISTICAL REPORT OF OPERATIONS REMINGTON PARK THOROUGHBRED RACE MEET NUMBER OF RACES BY BREED AUGUST 18, 2011 THROUGH DECEMBER 10, 2011

	Live Races	e Days Simulcast Races	Simulcast Days	Total imulcast Live Days Races		Grand Total
Thoroughbred	614	9,401	3,233	614	12,634	13,248
Quarter Horse	0	736	188	0	924	924
Paint/Appaloosa	0	0	0	0	0	0
Mixed	0	1,503	696	0	2,199	2,199
Steeplechase/Harness	0	1,315	545	0	1,860	1,860
OTW (See Note 2)	0	0	0	0	0	0
Number of Races	614	12,955	4,662	614	17,617	18,231

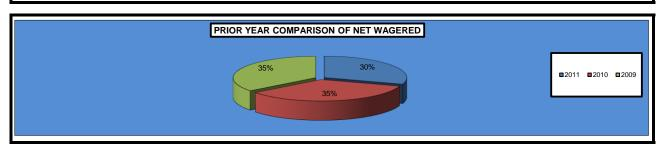


OKLAHOMA HORSE RACING COMMISSION STATISTICAL REPORT OF OPERATIONS REMINGTON PARK THOROUGHBRED RACE MEET OTHER STATISTICAL INFORMATION AUGUST 18, 2011 THROUGH DECEMBER 10, 2011

	Live Days (See Note 5)	Simulcast Days (See Note 5)	Race Meeting Totals/Averages
Net Wagered	\$12,850,311.40	\$2,519,706.10	\$15,370,017.50
Number of Race Days	67	48	115
Average Daily Handle	191,795.69	52,493.88	133,652.33
LIVE RACES			
Average Wagered Per Race:			
Thoroughbred	8,162.95	0.00	8,162.95
Quarter Horse	0.00	0.00	0.00
Paint/Appaloosa	0.00	0.00	0.00
Mixed	0.00	0.00	0.00
Steeplechase/Harness	0.00	0.00	0.00
OTW	519.61	0.00	519.61
Average Races Per Day			
Thoroughbred	9.16	0.00	9.16
Quarter Horse	0.00	0.00	0.00
Paint/Appaloosa	0.00	0.00	0.00
Mixed	0.00	0.00	0.00
Steeplechase/Harness	0.00	0.00	0.00
OTW	9.16	0.00	9.16
SIMULCAST RACES			
Average Wagered Per Race:			
Thoroughbred	488.74	458.23	480.93
Quarter Horse	454.84	197.01	402.38
Paint/Appaloosa	0.00	0.00	0.00
Mixed	245.06	234.32	241.66
Steeplechase/Harness OTW	122.61 159.03	83.46 170.02	111.14 161.94
OTW	159.05	170.02	101.94
Average Races Per Day			
Thoroughbred	140.31	67.35	109.86
Quarter Horse	10.99	3.92	8.03
Paint/Appaloosa	0.00	0.00	0.00
Mixed	22.43	14.50	19.12
Steeplechase/Harness	19.63	11.35	16.17
OTW	193.36	97.13	153.19
Federal Income Tax Withheld	\$13,104.00	\$0.00	\$13,104.00
State Income Tax Withheld	\$2,960.00	\$0.00	\$2,960.00

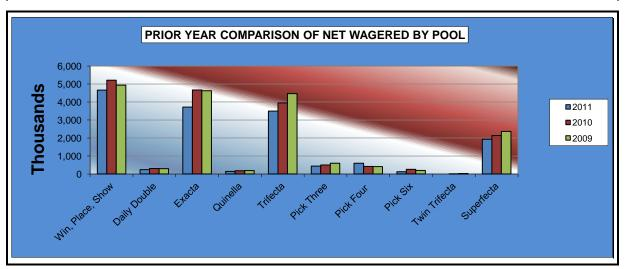
OKLAHOMA HORSE RACING COMMISSION STATISTICAL REPORT OF OPERATIONS REMINGTON PARK THOROUGHBRED RACE MEET PRIOR YEAR COMPARISON - DISTRIBUTION SUMMARY OF NET WAGERED AUGUST 18, 2011 THROUGH DECEMBER 10, 2011

	2011	2010	2009	2010 to 2011 Increase (Decrease)	% Change	2009 to 2010 increase (Decrease)	% Change
NET WAGERED	\$15,370,017.50	\$17,654,057.20	\$18,127,277.00	(\$2,284,039.70)	-12.94%	(\$473,219.80)	-2.61%
COMMISSIONS:							
Licensee	2,105,736.48	2,300,086.62	2.086.155.00	(194,350.14)	-8.45%	213.931.62	10.25%
Purses	1,716,541.13	1,899,944.65	1,762,564.65	(183,403.52)	-9.65%	137,380.00	7.79%
Host Track	421,061.17	448,901.08	476,737.04	(27,839.91)	-6.20%	(27,835.96)	-5.84%
State Tax	450,633.72	500,246.82	463,175.16	(49,613.10)	-9.92%	37,071.66	8.00%
County Tax (See Note 4)	14,273.83	26,106.99	31,554.89	(11,833.16)	-45.33%	(5,447.90)	-17.26%
City Tax (See Note 4)	14,273.83	26,106.99	31,554.89	(11,833.16)	-45.33%	(5,447.90)	-17.26%
State Auditor Breeding Development Fund	10,263.85	12,556.12	13,684.78	(2,292.27)	-18.26%	(1,128.66)	-8.25%
Special Account	38,084.33	39,603.67	30,956.95	(1,519.34)	-3.84%	8,646.72	0.00%
OTHERS:							
Breakage	69,645.96	77,988.86	78,877.44	(8,342.90)	-10.70%	(888.58)	-1.13%
Unclaimed Tickets	0.00	0.00	0.00	0.00	0.00%	0.00	0.00%
TOTAL COMMISSIONS AND							
OTHERS	\$4,840,514.30	\$5,331,541.80	\$4,975,260.80	(\$491,027.50)	-9.21%	\$356,281.00	7.16%
TOTAL COMMISSIONS RECEIVED FROM GUEST							
FACILITIES	\$1,523,338.46	\$1,564,047.39	\$1,081,423.25	(\$40,708.93)	-2.60%	\$482,624.14	44.63%
NET PAID TO THE PUBLIC	\$12,052,841.66	\$13,886,562.79	\$14,233,439.45	(\$1,833,721.13)	-13.21%	(\$346,876.66)	-2.44%



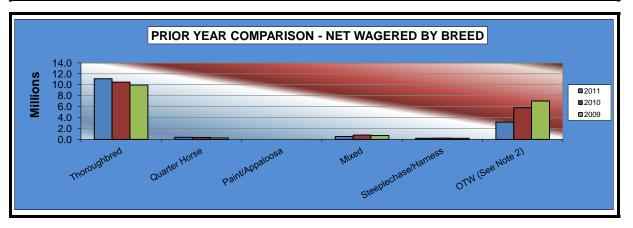
OKLAHOMA HORSE RACING COMMISSION STATISTICAL REPORT OF OPERATIONS REMINGTON PARK THOROUGHBRED RACE MEET PRIOR YEAR COMPARISON - NET WAGERED BY POOL AUGUST 18, 2011 THROUGH DECEMBER 10, 2011

	2011	2010	2009	2010 to 2011 Increase (Decrease)	% Change	2009 to 2010 increase (Decrease)	% Change
Win, Place, Show	\$4,661,191.00	\$5,214,377.00	\$4,934,766.00	(553,186.00)	-10.61%	\$279,611.00	5.67%
Daily Double	244,075.00	309,129.00	294,504.00	(65,054.00)	-21.04%	14,625.00	4.97%
Exacta	3,722,184.00	4,668,268.00	4,623,037.00	(946,084.00)	-20.27%	45,231.00	0.98%
Quinella	145,657.00	181,920.00	188,833.00	(36,263.00)	-19.93%	(6,913.00)	-3.66%
Trifecta	3,494,048.00	3,954,100.50	4,468,395.70	(460,052.50)	-11.63%	(514,295.20)	-11.51%
Pick Three	442,149.00	499,032.00	598,645.50	(56,883.00)	-11.40%	(99,613.50)	-16.64%
Pick Four	600,042.00	418,315.15	416,552.90	181,726.85	43.44%	1,762.25	0.42%
Pick Five	0.00	0.00	0.00	0.00	0.00%	0.00	0.00%
Pick Six	131,165.00	257,718.25	202,062.00	(126,553.25)	-49.11%	55,656.25	27.54%
Other Multiple Pick	0.00	0.00	0.00	0.00	0.00%	0.00	0.00%
Twin Trifecta	0.00	14,663.10	32,976.00	(14,663.10)	-100.00%	(18,312.90)	-55.53%
Superfecta	1,929,506.50	2,136,534.20	2,367,504.90	(207,027.70)	-9.69%	(230,970.70)	-9.76%
NET WAGERED	\$15,370,017.50	\$17,654,057.20	\$18,127,277.00	(\$2,284,039.70)	-12.94%	(\$473,219.80)	-2.61%



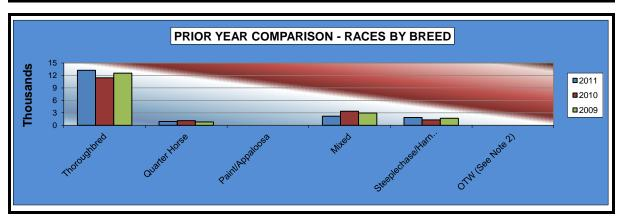
OKLAHOMA HORSE RACING COMMISSION STATISTICAL REPORT OF OPERATIONS REMINGTON PARK THOROUGHBRED RACE MEET PRIOR YEAR COMPARISON - NET WAGERED BY BREED AUGUST 18, 2011 THROUGH DECEMBER 10, 2011

	2011	2010	2009	2010 to 2011 Increase (Decrease)	% Change	2009 to 2010 increase (Decrease)	% Change
Thoroughbred	\$11,088,124.70	\$10,475,871.95	\$9,935,116.60	\$612,252.75	5.84%	540,755.35	5.44%
Quarter Horse	371,802.00	349,392.30	263,600.70	22,409.70	6.41%	85,791.60	32.55%
Paint/Appaloosa	0.00	0.00	0.00	0.00	0.00%	0.00	0.00%
Mixed	531,416.50	785,718.00	713,003.60	(254,301.50)	-32.37%	72,714.40	10.20%
Steeplechase/Harness	206,712.70	241,519.70	203,357.30	(34,807.00)	-14.41%	38,162.40	18.77%
OTW (See Note 2)	3,171,961.60	5,801,555.25	7,012,198.80	(2,629,593.65)	0.00%	(1210643.55)	-17.26%
NET WAGERED	\$15,370,017.50	\$17,654,057.20	\$18,127,277.00	(\$2,284,039.70)	-12.94%	(\$473,219.80)	-2.61%



OKLAHOMA HORSE RACING COMMISSION STATISTICAL REPORT OF OPERATIONS REMINGTON PARK THOROUGHBRED RACE MEET PRIOR YEAR COMPARISON - NUMBER OF RACES BY BREED AUGUST 18, 2011 THROUGH DECEMBER 10, 2011

	2011	2010	2009	2010 to 2011 Increase (Decrease)	% Change	2009 to 2010 increase (Decrease)	% Change
Thoroughbred	13,248	11,425	12,548	1,823	15.96%	(1,123)	-8.95%
Quarter Horse	924	1,118	791	(194)	-17.35%	327	41.34%
Paint/Appaloosa	0	0	0	0	0.00%	0	0.00%
Mixed	2,199	3,394	2,973	(1,195)	-35.21%	421	14.16%
Steeplechase/Harness	1,860	1,315	1,690	545	41.44%	(375)	-22.19%
OTW (See Note 2)	0	0	0	0	0.00%	0	0.00%
Number of Races	18,231	17,252	18,002	979	5.67%	(750)	-4.17%



OKLAHOMA HORSE RACING COMMISSION STATISTICAL REPORT OF OPERATIONS REMINGTON PARK THOROUGHBRED RACE MEET PRIOR YEAR COMPARISON - STATISTICAL INFORMATION AUGUST 18, 2011 THROUGH DECEMBER 10, 2011

	2011	2010	2009	2010 to 2011 Increase (Decrease)	% Change	2009 to 2010 increase (Decrease)	% Change
Net Wagered	\$15,370,017.50	\$17,654,057.20	\$18,127,277.00	(\$2,284,039.70)	-12.94%	(\$473,219.80)	-2.61%
Number of Race Days	115	115	116	0	0.00%	(1)	-0.86%
Number of Live Days	67	67	67	0	0.00%	0	0.00%
Average Daily Handle	\$133,652.33	\$153,513.54	\$156,269.63	(\$19,861.21)	-12.94%	(\$2,756.09)	-1.76%
LIVE RACES Average Wagered Per Race: Thoroughbred Quarter Horse Paint/Appaloosa Mixed Steeplechase/Harness OTW	8,162.95 0.00 0.00 0.00 0.00 519.61	7,914.66 0.00 0.00 0.00 0.00 889.77	7,153.45 0.00 0.00 0.00 0.00 990.09	248.29 0.00 0.00 0.00 0.00 0.00 (370.16)	0.00% 0.00% 0.00% 0.00% 0.00%	761.21 0.00 0.00 0.00 0.00 (100.32)	10.64% 0.00% 0.00% 0.00% 0.00% -10.13%
Average Races Per Day Thoroughbred Quarter Horse Paint/Appaloosa Mixed Steeplechase/Harness OTW	9.16 0.00 0.00 0.00 0.00 0.00 9.16	9.52 0.00 0.00 0.00 0.00 9.52	9.10 0.00 0.00 0.00 0.00 9.10	(0.36) 0.00 0.00 0.00 0.00 (0.36)	-3.78% 0.00% 0.00% 0.00% 0.00% -3.78%	0.42 0.00 0.00 0.00 0.00 0.00	4.62% 0.00% 0.00% 0.00% 0.00% 4.62%
SIMULCAST RACES Average Wagered Per Race: Thoroughbred Quarter Horse Paint/Appaloosa Mixed Steeplechase/Harness OTW	480.93 402.38 0.00 241.66 111.14 161.94	503.04 312.52 0.00 231.50 183.67 315.03	466.70 333.25 0.00 239.83 120.33 368.46	(22.11) 89.86 0.00 10.16 (72.53) (153.09)	-4.40% 28.75% 0.00% 4.39% -39.49% -48.59%	36.34 (20.73) 0.00 (8.33) 63.34 (53.43)	7.79% -6.22% 0.00% -3.47% 52.64% -14.50%
Average Races Per Day Thoroughbred Quarter Horse Paint/Appaloosa Mixed Steeplechase/Harness OTW Federal Income Tax Withheld	109.86 8.03 0.00 19.12 16.17 153.19	93.80 9.72 0.00 29.51 11.43 144.47	102.91 6.82 0.00 25.63 14.57 149.93	16.06 (1.69) 0.00 (10.39) 4.74 8.72 (8,853.00)	17.12% -17.39% 0.00% -35.21% 41.47% 0.00%	(9.11) 2.90 0.00 3.88 (3.14) (5.46)	-8.85% 42.52% 0.00% 15.14% -21.55% -3.64%
State Income Tax Withheld	\$13,104.00 \$2,960.00	\$21,957.00 \$4,959.00	\$36,300.00 \$8,199.00	(1,999.00)	-40.32% -40.31%	(\$3,240.00)	-39.51%

ENDNOTES

NOTE 1

Handle for guest facilities are not considered a part of the total net wagered. Intrastate guest commissions are also reported as a Host payment from another in-state racing facility.

Note 2

Wagers and number of races placed at OTW sites are not available by breed at this time.

NOTE 3

2011 unclaimed tickets will be reported in the year-end report for all tracks.

NOTE 4

City and County tax amounts represent both live and simulcast races.

NOTE 5

Race day number totals and net wagered dollars are a compilation of on-track and OTW amounts. Therefore, care must be taken when interpreting and analyzing averages.

(TERMS, HEADINGS, AND TITLES)

APPALOOSA HORSE RACING The form of horse racing in which each participating horse is an Appaloosa registered with the Appaloosa Horse Club or any successor organization and mounted by a Jockey.

ARABIAN HORSE RACING The form of horse racing in which each participating horse is an Arabian registered with the Arabian Horse Club Registry of America and approved by the Arabian Horse Racing Association of America or any successor organization, mounted by a Jockey, and engaged in races on the flat over a distance of not less than one-quarter (1/4) mile or more than four (4) miles.

ATTENDANCE Number of people at licensed Oklahoma wagering sites as reported by individual associations or fairs.

BREEDING DEVELOPMENT FUND SPECIAL ACCOUNT (B.D.F.S.A.) All monies received by the Commission for deposit in the fund as revenue received from commissions on exotic wagering as determined by Oklahoma Statutes.

BREAKAGE The odd cents by which the amount payable on each dollar wagered exceeds a multiple of ten cents.

COMMISSIONS Takeout or monies withheld from pari-mutuel wagering as prescribed by Oklahoma Statutes.

EXOTIC POOLS Means the total wagers under the pari-mutuel system on the finishing position of two or more horses on one race or on the finishing position on one or more horses for two or more races.

GUEST FACILITY An association authorized by the Commission to offer, sell, cash, redeem, or exchange pari-mutuel tickets on races being run at a host association.

HOST TRACK An association conducting a licensed pari-mutuel meeting from which authorized contests or entire performances are simulcast.

INTERSTATE Refers to between states, i.e. Wagering conducted by a betting system outside the State of Oklahoma on the results of one or more races running at an Oklahoma host association.

(TERMS, HEADINGS, AND TITLES)

INTRASTATE Refers to within the State, i.e. the exchange of live racing programs between any Oklahoma racing associations for the purpose of wagering.

LICENSEE A pari-mutuel organization granted a license by the Oklahoma Horse Racing Commission to conduct pari-mutuel racing.

LOCAL TAX (CITY/COUNTY) Additional takeout designated for distribution to local municipalities. Local municipalities receive a distribution of total monies wagered at an off-track wagering facility as designated by law.

NET PAID TO PUBLIC Winnings from pari-mutuel wagers returned to the public.

NET WAGERED The Net Wagered column includes all common pool wagering accepted by Oklahoma organizational licenses on live and simulcast races.

OFF-TRACK WAGERING (OTW) Any organization licensee shall file with the Oklahoma Horse Racing Commission its plan to conduct pari-mutuel wagering at a facility or facilities located outside the organization licensee's racing enclosure.

OKLAHOMA BRED PROGRAM An accredited Oklahoma-Bred horse shall mean an Arabian, Appaloosa, Quarter, Paint, Pinto, Thoroughbred, and any other breed not otherwise specified in the Act, and which meets certain requirements.

ON-TRACK Refers to activity at the host track facility.

PAINT HORSE RACING The form of horse racing in which each participating horse is a Paint horse registered with the American Paint Horse Association or any successor organization and mounted by a Jockey.

PARI-MUTUEL A form of wagering on the outcome of horse races whereby wagers are placed into wagering pools; win, place, show, or other pools designating the finishing position of two or more horses in a race or races. When the outcome of the race or races has been declared official, wagers comprising each pool are distributed as winnings less the amounts retained as takeout: licensee, purses, host, etc.

(TERMS, HEADINGS, AND TITLES)

PARI-MUTUEL SYSTEM OF WAGERING The form of wagering on the outcome of horse races in which those who wager, purchase tickets of various denominations on a horse or horses.

PARI-MUTUEL TAX Taxes of wagered retained by the State of Oklahoma from pari-mutuel wagering.

PER CAPITA Per capita, total wagers divided by total attendance.

PINTO HORSE RACING The form of horse racing in which each participating horse is a Pinto horse registered with the Pinto Horse Association of American, Inc., or any successor organization and mounted by a Jockey.

PURSES Portion of the takeout retained by horsemen from pari-mutuel wagering as determined by Oklahoma Statutes.

QUARTER HORSE RACING The form of horse racing in which each participating horse is a Quarter Horse registered with the American Quarter Horse Association or any successor organization, mounted by a Jockey, and engaged in a race on the flat.

RACE DAY A day during which horse races are conducted at a sanctioned track.

RACE MEETING The entire period of time not to exceed twenty (20) calendar days separating any race days for which an organization license has been granted to a person by the Commission to hold horse racing where a pari-mutuel system of wagering is conducted.

(TERMS, HEADINGS, AND TITLES)

SIMULCAST Means audio-visual transmission of a race meeting to off-track betting systems for the purpose of accepting wagers on the results of horse racing events. This may include the transmission of pari-mutuel wagering odds, amounts wagered and the payoffs of such events, and other horse racing programming relating to the racehorses or participants.

SIMULCAST DAYS Day when the organization licensee is not conducting live racing, the licensee may accept wagers on the results of not more than six out-of-state full racing programs.

STATE AUDITOR FEE The State Auditor and Inspector receives one-tenth of one percent (1/10th of 1%) of total monies wagered at the racing enclosure on out-of-state simulcast races as well as OTW facilities on all races.

THOROUGHBRED HORSE RACING The form of horse racing in which each participating horse is a Thoroughbred horse registered with The Jockey Club or any successor organization, mounted by a Jockey, and engaged in races on the flat.

UNCLAIMED TICKETS Ticket must be cashed within sixty (60) days after its purchase. Any unclaimed proceeds will be deposited into the Oklahoma Breeding Development Fund Special Account on a calendar quarterly basis.

WIN, PLACE, SHOW (WPS) The total wagers under the pari-mutuel system on any horse in a particular race to finish first, second, or third.



OFFICE OF THE STATE AUDITOR AND INSPECTOR 2300 N. LINCOLN BOULEVARD, ROOM 100 OKLAHOMA CITY, OK 73105-4896

WWW.SAI.OK.GOV