

OKLAHONA SSO

Oklahoma State Auditor & Inspector

OKLAHOMA HORSE RACING COMMISSION
STATISTICAL REPORT OF OPERATIONS
WILL ROGERS DOWNS – THOROUGHBRED RACE MEETING
FEBRUARY 22, 2010 THROUGH MAY 18, 2010

This publication is printed and issued by the State Auditor and Inspector as authorized by 74 O.S. 2001, § 212 and 74 O.S. 2001, § 3105(B). Thirty-five copies have been prepared and distributed at a cost of \$69.00. Copies have been deposited with the Publications Clearinghouse of the Oklahoma Department of Libraries.

# STATE AUDITOR AND INSPECTOR

#### STEVE BURRAGE, CPA State Auditor

# MICHELLE R. DAY, ESQ. Chief Deputy



2300 N. Lincoln Boulevard State Capitol, Room 100 Oklahoma City, OK 73105-4801 Phone (405) 521-3495 Fax (405) 521-3426 www.sai.ok.gov

June 21, 2010

#### TO THE MEMBERS OF THE OKLAHOMA HORSE RACING COMMISSION

This is the Statistical Report of Operations for Will Rogers Downs – Thoroughbred Race Meeting February 22, 2010 through May 18, 2010.

Thank you for the assistance and cooperation extended to our office during the course of our audit. We are committed to providing independent audit reports that serve as a management tool and provide accountability to the people of the State of Oklahoma.

Sincerely,

STEVE BURRAGE, CPA STATE AUDITOR & INSPECTOR

# OKLAHOMA HORSE RACING COMMISSION STATISTICAL REPORT OF OPERATIONS REMINGTON PARK – THOROUGHBRED RACE MEETING FEBRUARY 22, 2010 THROUGH MAY 18, 2010

#### TABLE OF CONTENTS

	PAGE
STATE AUDITOR AND INSPECTOR LETTER	ii
INTRODUCTORY COMMENTS	iii
DISTRIBUTION SUMMARY OF NET WAGERED	2
DISTRIBUTION SUMMARY OF NET WAGERED - LIVE DAYS	3
DISTRIBUTION SUMMARY OF NET WAGERED - SIMULCAST DAYS	4
DISTRIBUTION SUMMARY OF NET WAGERED - GUEST FACILITIES	5
NET WAGERED BY POOL	6
NET WAGERED BY BREED.	7
NUMBER OF RACES BY BREED	8
OTHER STATISTICAL INFORMATION	9
PRIOR YEAR COMPARISON OF DISTRIBUTION SUMMARY OF NET WAGERED	10
PRIOR YEAR COMPARISON OF NET WAGERED BY POOL	11
PRIOR YEAR COMPARISON OF NET WAGERED BY BREED	12
PRIOR YEAR COMPARISON OF NUMBER OF RACES BY BREED	13
PRIOR YEAR COMPARISON OF OTHER STATISTICAL INFORMATION	14
ENDNOTES	15
Appendix	16

# STATE AUDITOR AND INSPECTOR

#### STEVE BURRAGE, CPA State Auditor

# MICHELLE R. DAY, ESQ. Chief Deputy



2300 N. Lincoln Boulevard State Capitol, Room 100 Oklahoma City, OK 73105-4801 Phone (405) 521-3495 Fax (405) 521-3426 www.sai.ok.gov

#### TO THE MEMBERS OF THE OKLAHOMA HORSE RACING COMMISSION

We compiled the information presented in this report from the statistical data obtained from the United Tote Company located at Will Rogers Downs for the Thoroughbred Race Meeting for February 22, 2010 through May 18, 2010.

We were not engaged to perform an audit in accordance with generally accepted auditing standards, the objective of which would be the expression of an opinion on specified elements or accounts. Accordingly, we do not express such an opinion. This report relates only to the procedures specified above and does not extend to any financial statements of the racetracks taken as a whole.

In planning and performing these procedures, we considered the internal control structure of the pari-mutuel departments; however, our procedures were substantially less in scope than the procedures we would have applied if we had been engaged to express an opinion on the internal control. Accordingly, we do not express an opinion on their internal control structure.

Sincerely,

STEVE BURRAGE, CPA

STATE AUDITOR & INSPECTOR

June 21, 2010

### INTRODUCTORY COMMENTS

Statistical data and information contained herein are for presentation purposes only. Summations may differ due to rounding.

Statistical data compiled for this report is presented as a summary of wagers (handle), distribution of fees, commissions, and purses for each race meeting by association or fair. This compilation of statistical data does not purport to replace any association or independent auditor's end-of-meet conclusions.

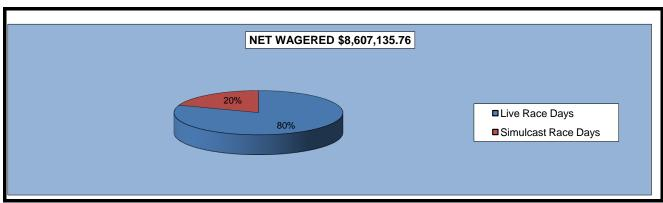
Data contained in this report was compiled from the United Tote Company located at Will Rogers Downs.

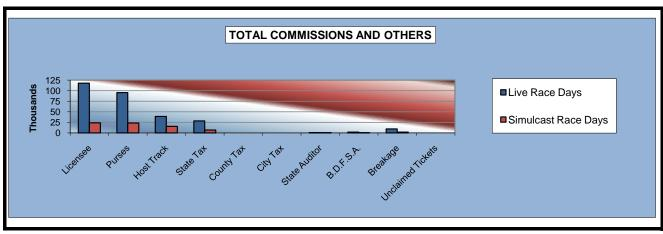
Reference notes behind titles (See Note) indicate clarifying data in the Endnotes of this report.

A glossary of report terms, titles, and headings can be found in the Appendix.

#### OKLAHOMA HORSE RACING COMMISSION STATISTICAL REPORT OF OPERATIONS WILL ROGERS DOWNS - THOROUGHBRED RACE MEETING DISTRIBUTION SUMMARY OF NET WAGERED FEBRUARY 22, 2010 THROUGH MAY 18, 2010

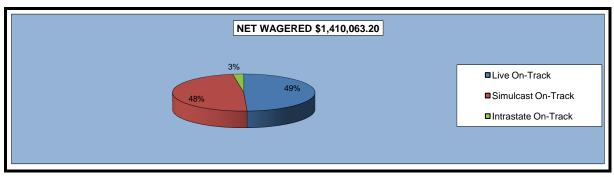
	Live Days	Simulcast Days	Total	Guest Facilities (See Note 1)	Grand Total
NET WAGERED	\$1,410,063.20	\$342,132.30	\$1,752,195.50	\$6,854,940.26	\$8,607,135.76
COMMISSIONS:					
Licensee	117,899.45	23,868.54	141,767.99	108,224.37	249,992.36
Purses	95,247.24	23,279.94	118,527.18	78,240.41	196,767.59
Host Track	39,031.19	15,326.15	54,357.34	0.00	54,357.34
State Tax	28,201.27	6,842.60	35,043.87	18,347.02	53,390.89
County Tax (See Note 4)	0.00	0.00	0.00	0.00	0.00
City Tax (See Note 4)	0.00	0.00	0.00	0.00	0.00
State Auditor Breeding Development Fund	680.36	299.68	980.04	0.00	980.04
Special Account (B.D.F.S.A.)	1,852.67	117.24	1,969.91	3,263.70	5,233.61
OTHERS:					
Breakage	9,405.94	1,860.21	11,266.15	0.00	11,266.15
Unclaimed Tickets (See Note 3)	0.00	0.00	0.00	0.00	0.00
TOTAL COMMISSIONS AND OTHERS:	\$292,318.12	\$71,594.36	\$363,912.48	\$208,075.50	\$571,987.98
NET PAID TO THE PUBLIC	\$1,117,745.08	\$270,537.94	\$1,388,283.02		

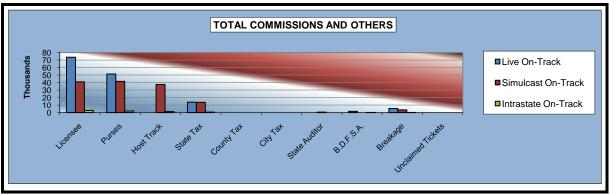




#### OKLAHOMA HORSE RACING COMMISSION STATISTICAL REPORT OF OPERATIONS WILL ROGERS DOWNS - THOROUGHBRED RACE MEETING DISTRIBUTION SUMMARY OF NET WAGERED-LIVE DAYS FEBRUARY 22, 2010 THROUGH MAY 18, 2010

			Live Day	/S			
	Live		Simul	cast	Intras	tate	Grand
	On-Track	OTW	On-Track	OTW	On-Track	OTW	Total
NET WAGERED	\$694,384.30	\$0.00	\$680,357.50	\$0.00	\$35,321.40	\$0.00	\$1,410,063.20
COMMISSIONS:							
Licensee	73,816.54	0.00	41,003.38	0.00	3,079.53	0.00	117,899.45
Purses	51,309.46	0.00	41,683.77	0.00	2,254.01	0.00	95,247.24
Host Track	0.00	0.00	37,618.32	0.00	1,412.87	0.00	39,031.19
State Tax	13,887.71	0.00	13,607.13	0.00	706.43	0.00	28,201.27
County Tax	0.00	0.00	0.00	0.00	0.00	0.00	0.00
City Tax	0.00	0.00	0.00	0.00	0.00	0.00	0.00
State Auditor	0.00	0.00	680.36	0.00	0.00	0.00	680.36
Breeding Development Fund							
Special Account (B.D.F.S.A.)	1,756.08	0.00	0.00	0.00	96.59	0.00	1,852.67
OTHERS:							
Breakage	5,482.26	0.00	3,705.67	0.00	218.01	0.00	9,405.94
Unclaimed Tickets	0.00	0.00	0.00	0.00	0.00	0.00	0.00
TOTAL COMMISSIONS							
AND OTHERS:	\$146,252.05	\$0.00	\$138,298.63	\$0.00	\$7,767.44	\$0.00	\$292,318.12
NET PAID TO THE PUBLIC	\$548,132.25	\$0.00	\$542,058.87	\$0.00	\$27,553.96	\$0.00	\$1,117,745.08

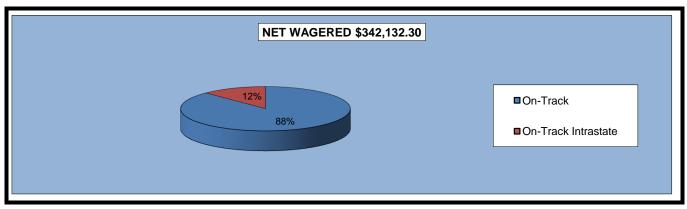


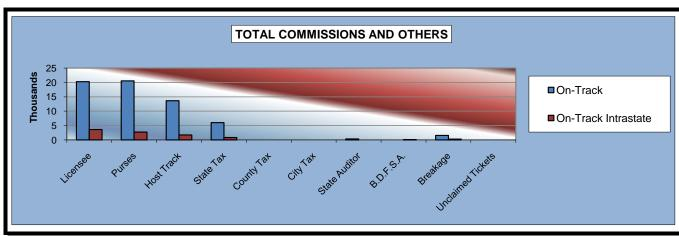


# OKLAHOMA HORSE RACING COMMISSION STATISTICAL REPORT OF OPERATIONS

# WILL ROGERS DOWNS - THOROUGHBRED RACE MEETING DISTRIBUTION SUMMARY OF NET WAGERED-SIMULCAST DAYS FEBRUARY 22, 2010 THROUGH MAY 18, 2010

		Simulcas	st Days		
	Simulca	ast	Intrast	ate	Grand
	On-Track	OTW	On-Track	OTW	Total
NET WAGERED	\$299,681.10	\$0.00	\$42,451.20	\$0.00	\$342,132.30
COMMISSIONS:					
Licensee	20,254.41	0.00	3,614.13	0.00	23,868.54
Purses	20,554.11	0.00	2,725.83	0.00	23,279.94
Host Track	13,628.09	0.00	1,698.06	0.00	15,326.15
State Tax	5,993.56	0.00	849.04	0.00	6,842.60
County Tax	0.00	0.00	0.00	0.00	0.00
City Tax	0.00	0.00	0.00	0.00	0.00
State Auditor	299.68	0.00	0.00	0.00	299.68
Breeding Development Fund					
Special Account (B.D.F.S.A.)	0.00	0.00	117.24	0.00	117.24
OTHERS:					
Breakage	1,572.94	0.00	287.27	0.00	1,860.21
Unclaimed Tickets	0.00	0.00	0.00	0.00	0.00
TOTAL COMMISSIONS					
AND OTHERS:	\$62,302.79	\$0.00	\$9,291.57	\$0.00	\$71,594.36
NET PAID TO THE PUBLIC	\$237,378.31	\$0.00	\$33,159.63	\$0.00	\$270,537.94

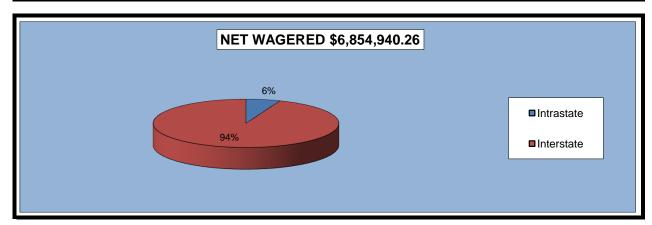


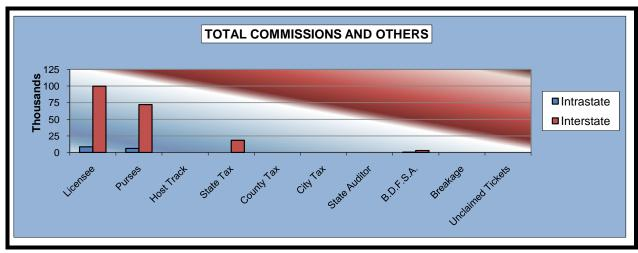


# OKLAHOMA HORSE RACING COMMISSION STATISTICAL REPORT OF OPERATIONS

# WILL ROGERS DOWNS - THOROUGHBRED RACE MEETING DISTRIBUTION SUMMARY OF NET WAGERED-GUEST FACILITIES FEBRUARY 22, 2010 THROUGH MAY 18, 2010

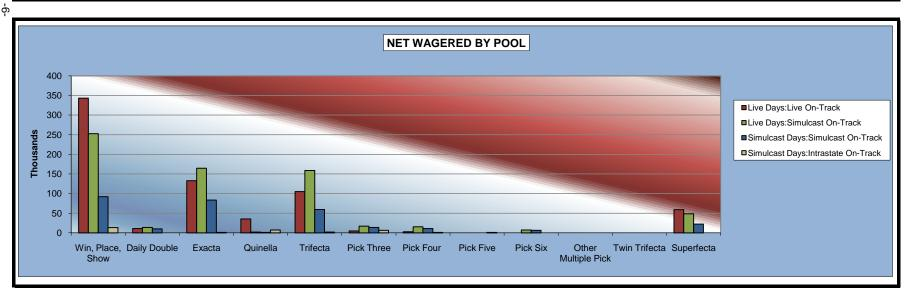
	Guest F (See N	lote 1)	Grand
	Intrastate	Interstate	Total
NET WAGERED	\$409,278.90	\$6,445,661.36	\$6,854,940.26
NET WAGERED	\$409,270. <del>3</del> 0	φ0,443,001.30	\$0,034,340.20
COMMISSIONS:			
Licensee	8,386.05	99,838.32	108,224.37
Purses	6,088.80	72,151.61	78,240.41
Host Track	0.00	0.00	0.00
State Tax	0.00	18,347.02	18,347.02
County Tax	0.00	0.00	0.00
City Tax	0.00	0.00	0.00
State Auditor	0.00	0.00	0.00
Breeding Development Fund			
Special Account (B.D.F.S.A.)	259.33	3,004.37	3,263.70
OTHERS:			
Breakage	0.00	0.00	0.00
Unclaimed Tickets	0.00	0.00	0.00
TOTAL COMMISSIONS			
TOTAL COMMISSIONS	<b>644.704.40</b>	<b>#</b> 400.044.00	#000 075 F0
AND OTHERS:	\$14,734.18	\$193,341.32	\$208,075.50





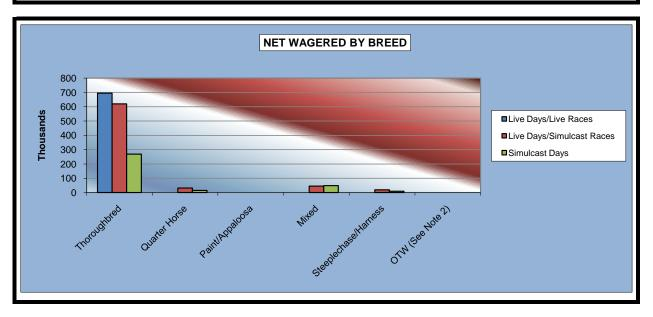
#### OKLAHOMA HORSE RACING COMMISSION STATISTICAL REPORT OF OPERATIONS WILL ROGERS DOWNS - THOROUGHBRED RACE MEETING NET WAGERED BY POOL FEBRUARY 22, 2010 THROUGH MAY 18, 2010

			Live Day	/S				Simulca	st Days				
	Live Rac	es	Simulcast	Races	Intrast	ate	Simulcast	Races	Intrast	tate	Total		Grand
	On-Track	OTW	On-Track	OTW	On-Track	OTW	On-Track	OTW	On-Track	OTW	On-Track	OTW	Total
Win, Place, Show	\$343,165.00	\$0.00	\$252,823.00	\$0.00	\$11,400.00	\$0.00	\$91,928.00	\$0.00	\$13,439.00	\$0.00	\$712,755.00	\$0.00	\$712,755.00
Daily Double	10,718.00	0.00	13,719.00	0.00	402.00	0.00	9,965.00	0.00	972.00	0.00	35,776.00	0.00	35,776.00
Exacta	132,903.00	0.00	164,675.00	0.00	6,311.00	0.00	83,422.00	0.00	7,180.00	0.00	394,491.00	0.00	394,491.00
Quinella	35,379.00	0.00	1,927.10	0.00	1,709.00	0.00	1,277.00	0.00	1,754.00	0.00	42,046.10	0.00	42,046.10
Trifecta	105,282.50	0.00	158,964.00	0.00	7,516.00	0.00	59,588.50	0.00	6,569.00	0.00	337,920.00	0.00	337,920.00
Pick Three	4,969.00	0.00	16,905.50	0.00	592.00	0.00	13,754.50	0.00	1,174.00	0.00	37,395.00	0.00	37,395.00
Pick Four	2,775.00	0.00	15,522.80	0.00	302.00	0.00	10,926.00	0.00	945.00	0.00	30,470.80	0.00	30,470.80
Pick Five	0.00	0.00	0.00	0.00	0.00	0.00	0.00	0.00	0.00	0.00	0.00	0.00	0.00
Pick Six	0.00	0.00	7,242.50	0.00	0.00	0.00	6,400.00	0.00	0.00	0.00	13,642.50	0.00	13,642.50
Other Multiple Pick	0.00	0.00	0.00	0.00	0.00	0.00	0.00	0.00	0.00	0.00	0.00	0.00	0.00
Twin Trifecta	0.00	0.00	0.00	0.00	0.00	0.00	0.00	0.00	0.00	0.00	0.00	0.00	0.00
Superfecta	59,192.80	0.00	48,578.60	0.00	7,089.40	0.00	22,420.10	0.00	10,418.20	0.00	147,699.10	0.00	147,699.10
NET WAGERED	\$694,384.30	\$0.00	\$680,357.50	\$0.00	\$35,321.40	\$0.00	\$299,681.10	\$0.00	\$42,451.20	\$0.00	\$1,752,195.50	\$0.00	\$1,752,195.50



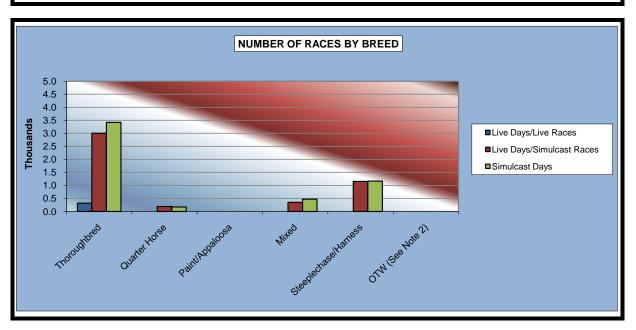
#### OKLAHOMA HORSE RACING COMMISSION STATISTICAL REPORT OF OPERATIONS WILL ROGERS DOWNS - THOROUGHBRED RACE MEETING NET WAGERED BY BREED FEBRUARY 22, 2010 THROUGH MAY 18, 2010

	Live Days Live Simulcast Races Races		Simulcast Days	Total Live Races	Live Simulcast	
Thoroughbred	\$694,384.30	\$619,600.40	\$269,059.20	\$694,384.30	\$888,659.60	\$1,583,043.90
Quarter Horse	0.00	31,935.20	14,930.70	0.00	46,865.90	46,865.90
Paint/Appaloosa	0.00	0.00	0.00	0.00	0.00	0.00
Mixed	0.00	45,123.60	48,168.00	0.00	93,291.60	93,291.60
Steeplechase/Harness	0.00	19,019.70	9,974.40	0.00	28,994.10	28,994.10
OTW (See Note 2)	0.00	0.00	0.00	0.00	0.00	0.00
		_	_			
NET WAGERED	\$694,384.30	\$715,678.90	\$342,132.30	\$694,384.30	\$1,057,811.20	\$1,752,195.50



#### OKLAHOMA HORSE RACING COMMISSION STATISTICAL REPORT OF OPERATIONS WILL ROGERS DOWNS - THOROUGHBRED RACE MEETING NUMBER OF RACES BY BREED FEBRUARY 22, 2010 THROUGH MAY 18, 2010

		e Days		Total	Total	
	Live Races	Simulcast Races	Simulcast Days	Live Races	Simulcast Races	Grand Total
Thoroughbred	316	3,003	3,417	316	6,420	6,736
Quarter Horse	0	187	170	0	357	357
Paint/Appaloosa	0	0	0	0	0	0
Mixed	0	348	471	0	819	819
Steeplechase/Harness	0	1,154	1,164	0	2,318	2,318
OTW (See Note 2)	0	0	0	0	0	0
NET WAGERED	316	4,692	5,222	316	9,914	10,230

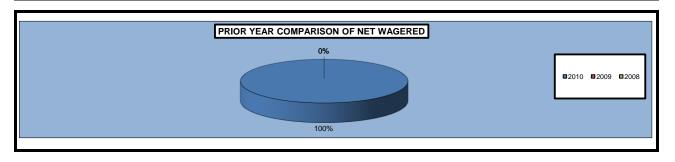


#### OKLAHOMA HORSE RACING COMMISSION STATISTICAL REPORT OF OPERATIONS WILL ROGERS DOWNS - THOROUGHBRED RACE MEETING OTHER STATISTICAL INFORMATION FEBRUARY 22, 2010 THROUGH MAY 18, 2010

	Live Days (See Note 5 )	Simulcast Days (See Note 5)	Race Meeting Totals/Averages
Net Wagered	\$1,410,063.20	\$342,132.30	\$1,752,195.50
Number of Race Days	31	27	58
Average Daily Handle	45,485.91	12,671.57	30,210.27
LIVE RACES			
Average Wagered Per Race:			
Thoroughbred	2,197.42	0.00	2,197.42
Quarter Horse	0.00	0.00	0.00
Paint/Appaloosa	0.00	0.00	0.00
Mixed	0.00	0.00	0.00
Steeplechase/Harness	0.00	0.00	0.00
OTW	0.00	0.00	0.00
Average Races Per Day			
Thoroughbred	10.19	0.00	10.19
Quarter Horse	0.00	0.00	0.00
Paint/Appaloosa	0.00	0.00	0.00
Mixed	0.00	0.00	0.00
Steeplechase/Harness OTW	0.00 0.00	0.00 0.00	0.00 0.00
SIMULCAST RACES			
Average Wagered Per Race:			
Thoroughbred	206.33	78.74	138.42
Quarter Horse	170.78	87.83	131.28
Paint/Appaloosa	0.00	0.00	0.00
Mixed	129.67	102.27	113.91
Steeplechase/Harness	16.48	8.57	12.51
OTW	0.00	0.00	0.00
Average Races Per Day			
Thoroughbred	96.87	126.56	110.69
Quarter Horse	6.03	6.30	6.16
Paint/Appaloosa	0.00	0.00	0.00
Mixed	11.23	17.44	14.12
Steeplechase/Harness OTW	37.23 0.00	43.11 0.00	39.97 0.00
Federal Income Tax Withheld	\$2,852	\$0	\$2,852
State Income Tax Withheld	\$456	\$0	\$456

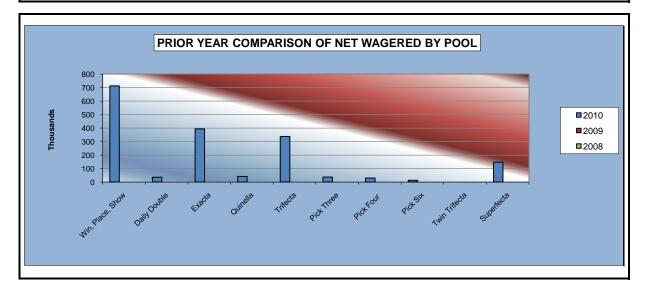
# OKLAHOMA HORSE RACING COMMISSION STATISTICAL REPORT OF OPERATIONS WILL ROGERS DOWNS - THOROUGHBRED RACE MEETING PRIOR YEAR COMPARISON - DISTRIBUTION SUMMARY OF NET WAGERED FEBRUARY 22, 2010 THROUGH MAY 18, 2010

	2010	2009	2008	2009 to 2010 Increase (Decrease)	% Change	2008 to 2009 increase (Decrease)	% Change
NET WAGERED	\$1,752,195.50	\$0.00	\$0.00	\$1,752,195.50	100%	\$0.00	0%
COMMISSIONS:							
Licensee	249,992.36	0.00	0.00	249,992.36	100%	0.00	0%
Purses	196,767.59	0.00	0.00	196,767.59	100%	0.00	0%
Host Track	54,357.34	0.00	0.00	54,357.34	100%	0.00	0%
State Tax	53,390.89	0.00	0.00	53,390.89	100%	0.00	0%
County Tax (See Note 4)	0.00	0.00	0.00	0.00	0%	0.00	0%
City Tax (See Note 4)	0.00	0.00	0.00	0.00	0%	0.00	09
State Auditor	980.04	0.00	0.00	980.04	100%	0.00	09
Breeding Development Fund							
Special Account	5,233.61	0.00	0.00	5,233.61	100%	0.00	09
OTHERS:							
Breakage	11,266.15	0.00	0.00	11,266.15	100%	0.00	09
Unclaimed Tickets	0.00	0.00	0.00	0.00	0%	0.00	09
TOTAL COMMISSIONS AND							
OTHERS	\$571,987.98	\$0.00	\$0.00	\$571,987.98	100.00%	\$0.00	09
TOTAL COMMISSIONS							
RECEIVED FROM GUEST FACILITIES	\$208,075.50	\$0.00	\$0.00	\$208,075.50	100.00%	\$0.00	0
NET PAID TO THE PUBLIC	\$1,388,283.02	\$0.00	\$0.00	\$1,388,283.02	100.00%	\$0.00	0



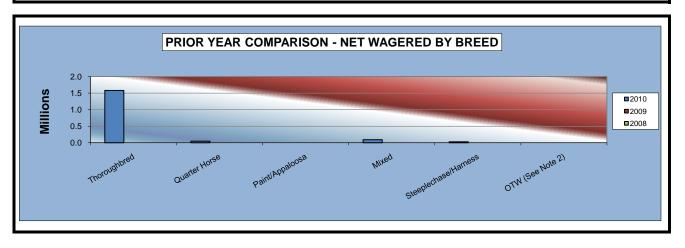
#### OKLAHOMA HORSE RACING COMMISSION STATISTICAL REPORT OF OPERATIONS WILL ROGERS DOWNS - THOROUGHBRED RACE MEETING PRIOR YEAR COMPARISON - NET WAGERED BY POOL FEBRUARY 22, 2010 THROUGH MAY 18, 2010

	2010	2009	2008	2009 to 2010 Increase (Decrease)	% Change	2008 to 2009 increase (Decrease)	% Change
Win, Place, Show	\$712,755.00	\$0.00	\$0.00	\$712,755.00	100%	\$0.00	0%
Daily Double	35,776.00	0.00	0.00	35,776.00	100%	0.00	0%
Exacta	394,491.00	0.00	0.00	394,491.00	100%	0.00	0%
Quinella	42,046.10	0.00	0.00	42,046.10	100%	0.00	0%
Trifecta	337,920.00	0.00	0.00	337,920.00	100%	0.00	0%
Pick Three	37,395.00	0.00	0.00	37,395.00	100%	0.00	0%
Pick Four	30,470.80	0.00	0.00	30,470.80	100%	0.00	0%
Pick Five	0.00	0.00	0.00	0.00	0%	0.00	0%
Pick Six	13,642.50	0.00	0.00	13,642.50	100%	0.00	0%
Other Multiple Pick	0.00	0.00	0.00	0.00	0%	0.00	0%
Twin Trifecta	0.00	0.00	0.00	0.00	0%	0.00	0%
Superfecta	147,699.10	0.00	0.00	147,699.10	100%	0.00	0%
NET WAGERED	\$1,752,195.50	\$0.00	\$0.00	\$1,752,195.50	100%	\$0.00	0%



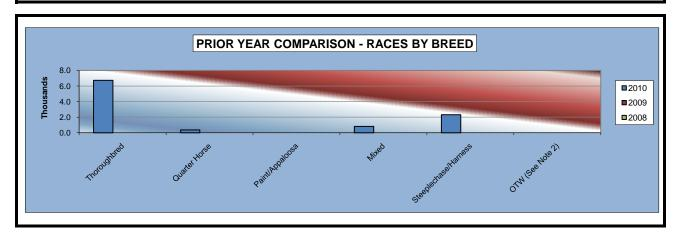
#### OKLAHOMA HORSE RACING COMMISSION STATISTICAL REPORT OF OPERATIONS WILL ROGERS DOWNS - THOROUGHBRED RACE MEETING PRIOR YEAR COMPARISON - NET WAGERED BY BREED FEBRUARY 22, 2010 THROUGH MAY 18, 2010

	2010	2009	2008	2009 to 2010 Increase (Decrease)	% Change	2008 to 2009 increase (Decrease)	% Change
Thoroughbred	\$1,583,043.90	\$0.00	\$0.00	\$1,583,043.90	100%	\$0.00	0%
Quarter Horse	46,865.90	0.00	0.00	46,865.90	100%	0.00	0%
Paint/Appaloosa	0.00	0.00	0.00	0.00	0%	0.00	0%
Mixed	93,291.60	0.00	0.00	93,291.60	100%	0.00	0%
Steeplechase/Harness	28,994.10	0.00	0.00	28,994.10	100%	0.00	0%
OTW (See Note 2)	0.00	0.00	0.00	0.00	0%	0.00	0%
NET WAGERED	\$1,752,195.50	\$0.00	\$0.00	\$1,752,195.50	100%	\$0.00	0%



#### OKLAHOMA HORSE RACING COMMISSION STATISTICAL REPORT OF OPERATIONS WILL ROGERS DOWNS - THOROUGHBRED RACE MEETING PRIOR YEAR COMPARISON - NUMBER OF RACES BY BREED FEBRUARY 22, 2010 THROUGH MAY 18, 2010

	2010	2009	2008	2009 to 2010 Increase (Decrease)	% Change	2008 to 2009 increase (Decrease)	% Change
Thoroughbred	6,736	0	0	6,736	100%	0	0%
Quarter Horse	357	0	0	357	100%	0	0%
Paint/Appaloosa	0	0	0	0	0%	0	09
Mixed	819	0	0	819	100%	0	09
Steeplechase/Harness	2,318	0	0	2,318	100%	0	09
OTW (See Note 2)	0	0	0	0	0%	0	09
NET WAGERED	10,230	0	0	10,230	100%	0	09



#### OKLAHOMA HORSE RACING COMMISSION STATISTICAL REPORT OF OPERATIONS WILL ROGERS DOWNS - THOROUGHBRED RACE MEETING PRIOR YEAR COMPARISON - STATISTICAL INFORMATION FEBRUARY 22, 2010 THROUGH MAY 18, 2010

	2010	2009	2008	2009 to 2010 Increase (Decrease)	% Change	2008 to 2009 increase (Decrease)	% Change
Net Wagered	\$1,752,195.50	\$0.00	\$0.00	\$1,752,195.50	100.00%	\$0.00	0.00%
Number of Race Days	58	0	0	58	100.00%	0	0.00%
Number of Live Days	31	0	0	31	100.00%	0	0.00%
Average Daily Handle	\$30,210.27	\$0.00	\$0.00	\$30,210.27	100.00%	\$0.00	0.00%
LIVE RACES Average Wagered Per Race:							
Thoroughbred	\$2,197.42	\$0.00	\$0.00	\$2,197.42	100.00%	\$0.00	0.00%
Quarter Horse	0.00	0.00	0.00	0.00	0.00%	0.00	0.00%
Paint/Appaloosa	0.00	0.00	0.00	0.00	0.00%	0.00	0.00%
Mixed	0.00	0.00	0.00	0.00	0.00%	0.00	0.00%
Steeplechase/Harness OTW	0.00 0.00	0.00 0.00	0.00 0.00	0.00 0.00	0.00% 0.00%	0.00 0.00	0.00% 0.00%
Average Races Per Day							
Thoroughbred	10.19	0.00	0.00	10.19	100.00%	0.00	0.00%
Quarter Horse	0.00	0.00	0.00	0.00	0.00%	0.00	0.00%
Paint/Appaloosa Mixed	0.00 0.00	0.00 0.00	0.00	0.00 0.00	0.00% 0.00%	0.00 0.00	0.00% 0.00%
Steeplechase/Harness	0.00	0.00	0.00	0.00	0.00%	0.00	0.00%
OTW	0.00	0.00	0.00	6.50	0.00%	0.00	0.00%
SIMULCAST RACES							
Average Wagered Per Race: Thoroughbred	\$138.42	\$0.00	\$0.00	\$138.42	100.00%	\$0.00	0.00%
Quarter Horse	131.28	0.00	0.00	131.28	100.00%	0.00	0.00%
Paint/Appaloosa	0.00	0.00	0.00	0.00	0.00%	0.00	0.00%
Mixed	113.91	0.00	0.00	113.91	100.00%	0.00	0.00%
Steeplechase/Harness	12.51	0.00	0.00	12.51	0.00%	0.00	0.00%
OTW	0.00	0.00	0.00	0.00	0.00%	0.00	0.00%
Average Races Per Day							
Thoroughbred	110.69	0.00	0.00	110.69	100.00%	0.00	0.00%
Quarter Horse	6.16	0.00	0.00	6.16	100.00%	0.00	0.00%
Paint/Appaloosa Mixed	0.00	0.00 0.00	0.00	0.00	0.00%	0.00 0.00	0.00% 0.00%
	14.12 39.97	0.00	0.00	14.12 39.97	100.00%	0.00	
Steeplechase/Harness OTW	0.00	0.00	0.00	0.00	100.00% 0.00%	0.00	0.00% 0.00%
Federal Income Tax Withheld	\$0.00	\$0.00	\$0.00	\$0.00	100.00%	\$0.00	0.00%
State Income Tax Withheld	\$0.00	\$0.00	\$0.00	\$0.00	100.00%	\$0.00	0.00%

### **ENDNOTES**

#### NOTE 1

Handle for guest facilities are not considered a part of the total net wagered. Intrastate guest commissions are also reported as a Host payment from another in-state racing facility.

#### NOTE 2

Wagers and number of races placed at OTW sites are not available by breed at this time.

#### NOTE 3

2009 unclaimed tickets will be reported in the year-end report for all tracks.

#### NOTE 4

City and County tax amounts represent both live and simulcast races.

#### NOTE 5

Race day number totals, net wagered and attendance is a compilation of on-track and OTW amounts. Therefore, care must be taken when interpreting and analyzing averages.

# (TERMS, HEADINGS, AND TITLES)

**APPALOOSA HORSE RACING** The form of horse racing in which each participating horse is an Appaloosa registered with the Appaloosa Horse Club or any successor organization and mounted by a Jockey.

**ARABIAN HORSE RACING** The form of horse racing in which each participating horse is an Arabian registered with the Arabian Horse Club Registry of America and approved by the Arabian Horse Racing Association of America or any successor organization, mounted by a Jockey, and engaged in races on the flat over a distance of not less than one-quarter (1/4) mile or more than four (4) miles.

**ATTENDANCE** People reported at licensed Oklahoma wagering sites as reported by individual associations or fairs.

**BREEDING DEVELOPMENT FUND SPECIAL ACCOUNT (B.D.F.S.A.)** All monies received by the Commission for deposit in the fund as revenue received from commissions on exotic wagering as determined by Oklahoma Statutes.

**BREAKAGE** The odd cents by which the amount payable on each dollar wagered exceeds a multiple of ten cents.

**COMMISSIONS** Takeout or monies withheld from pari-mutuel wagering as prescribed by Oklahoma Statutes.

**EXOTIC POOLS** Means the total wagers under the pari-mutuel system on the finishing position of two or more horses on one race or on the finishing position on one or more horses for two or more races.

**GUEST FACILITY** An association authorized by the Commission to offer, sell, cash, redeem, or exchange pari-mutuel tickets on races being run at a host association.

**HOST TRACK** An association conducting a licensed pari-mutuel meeting from which authorized contests or entire performances are simulcast.

**INTERSTATE** Refers to between states, i.e. Wagering conducted by a betting system outside the State of Oklahoma on the results of one or more races running at an Oklahoma host association.

## (TERMS, HEADINGS, AND TITLES)

**INTRASTATE** Refers to within the State, i.e. the exchange of live racing programs between any Oklahoma racing associations for the purpose of wagering.

**LICENSEE** A pari-mutuel organization granted a license by the Oklahoma Horse Racing Commission to conduct pari-mutuel racing.

**LOCAL TAX (CITY/COUNTY)** Additional takeout designated for distribution to local municipalities. Local municipalities receive a distribution of total monies wagered at an off-track wagering facility as designated by law.

**NET PAID TO PUBLIC** Winnings from pari-mutuel wagers returned to the public.

**NET WAGERED** The Net Wagered column includes all common pool wagering accepted by Oklahoma organizational licenses on live and simulcast races.

**OFF-TRACK WAGERING (OTW)** Any organization licensee shall file with the Oklahoma Horse Racing Commission its plan to conduct pari-mutuel wagering at a facility or facilities located outside the organization licensee's racing enclosure.

**OKLAHOMA BRED PROGRAM** An accredited Oklahoma-Bred horse shall mean an Arabian, Appaloosa, Quarter, Paint, Pinto, Thoroughbred, and any other breed not otherwise specified in the Act, and which meets certain requirements.

**ON-TRACK** Refers to activity at the host track facility.

**PAINT HORSE RACING** The form of horse racing in which each participating horse is a Paint horse registered with the American Paint Horse Association or any successor organization and mounted by a Jockey.

**PARI-MUTUEL** A form of wagering on the outcome of horse races whereby wagers are placed into wagering pools; win, place, show, or other pools designating the finishing position of two or more horses in a race or races. When the outcome of the race or races has been declared official, wagers comprising each pool are distributed as winnings less the amounts retained as takeout: licensee, purses, host, etc.

# (TERMS, HEADINGS, AND TITLES)

**PARI-MUTUEL SYSTEM OF WAGERING** A form of wagering on the outcome of horse races, in which those who wager, purchase tickets of various denominations on a horse or horses.

**PARI-MUTUEL TAX** Portion of monies wagered retained by the State of Oklahoma from parimutuel wagering.

**PER CAPITA** Total wagers divided by total attendance.

**PINTO HORSE RACING** The form of horse racing in which each participating horse is a Pinto horse registered with the Pinto Horse Association of American, Inc., or any successor organization and mounted by a Jockey.

**PURSES** A portion of the takeout retained by horsemen from pari-mutuel wagering as determined by Oklahoma Statutes.

**QUARTER HORSE RACING** The form of horse racing in which each participating horse is a Quarter Horse registered with the American Quarter Horse Association or any successor organization, mounted by a Jockey, and engaged in a race on the flat.

**RACE DAY** A day, during which horse races are conducted.

**RACE MEETING** The entire period of time not to exceed twenty (20) calendar days separating any race days for which an organization license has been granted to a person by the Commission to hold horse racing where a pari-mutuel system of wagering is conducted.

## (TERMS, HEADINGS, AND TITLES)

**SIMULCAST** Means audio-visual transmission of a race meeting to off-track betting systems for the purpose of accepting wagers on the results of horse racing events. It may include the transmission of pari-mutuel wagering odds, amounts wagered and the payoffs of such events, and other horse racing programming relating to the racehorses or participants.

**SIMULCAST DAYS** A day when the organization licensee is not conducting live racing, the licensee may accept wagers on the results of not more than six out-of-state full racing programs.

**STATE AUDITOR FEE** The State Auditor and Inspector receives one-tenth of one percent (1/10th of 1%) of total monies wagered at the racing enclosure on out-of-state simulcast races as well as OTW facilities on all races.

**THOROUGHBRED HORSE RACING** The form of horse racing in which each participating horse is a Thoroughbred horse registered with The Jockey Club or any successor organization, mounted by a Jockey, and engaged in races on the flat.

**UNCLAIMED TICKETS** A ticket must be cashed within sixty (60) days after the purchase. Any unclaimed proceeds will be deposited into the Oklahoma Breeding Development Fund Special Account on a calendar quarterly basis.

WIN, PLACE, SHOW (WPS) The total wagers under the pari-mutuel system on any horse in a particular race to finish first, second, or third.



# OFFICE OF THE STATE AUDITOR AND INSPECTOR 2300 N. LINCOLN BOULEVARD, ROOM 100 OKLAHOMA CITY, OK 73105-4896

**WWW.SAI.OK.GOV**