# ANNUAL FINANCIAL REPORT INDEPENDENT SCHOOL DISTRICT NO. 1 GUTHRIE PUBLIC SCHOOL DISTRICT LOGAN COUNTY, OKLAHOMA JULY 1, 2013 TO JUNE 30, 2014

#### GUTHRIE PUBLIC SCHOOLS INDEPENDENT SCHOOL DISTRICT NO. 1 LOGAN COUNTY, OKLAHOMA JUNE 30, 2014

#### TABLE OF CONTENTS

#### INDEPENDENT AUDITOR'S REPORT

#### COMBINED FINANCIAL STATEMENTS

Combined Statement of Assets, Liabilities, and Equity – Regulatory Basis All Fund Types and Account Groups

Combined Statement of Revenues Collected, Expenditures Paid, and Changes in Fund Balances – Regulatory Basis – All Governmental Fund Types

Combined Statement of Revenues, Expenditures and Changes in Fund Balances –
Budget and Actual – Regulatory Basis – Budgeted Governmental Fund Types
Notes to Combined Financial Statements

#### OTHER SUPPLEMENTARY INFORMATION

Combining Statements of Assets, Liabilities, and Fund Balances – Regulatory Basis—All Special Revenue Funds

Combining Statements of Revenues Collected, Expenditures Paid, and Changes in Fund Balances – Regulatory Basis – All Special Revenue Funds

Combining Statement of Revenues, Expenditures, and Changes in Fund Balances-Budget and Actual – Regulatory Basis – All Special Revenue Funds

Combining Statements of Assets, Liabilities, and Fund Balances – Regulatory Basis—All Capital Project Funds

Combining Statements of Revenues Collected, Expenditures Paid, and Changes in Fund Balances – Regulatory Basis – All Capital Project Funds

Combining Statement of Changes in Cash Balances – Regulatory Basis – Activity Funds

#### Supporting Schedules

Schedule of Federal Awards Expended Statutory, Fidelity, and Honesty Bonds

#### INTERNAL CONTROL AND COMPLIANCE REPORTS

Report on the Internal Control and Compliance over Financial Reporting in Accordance with Government Auditing Standards

Single Audit Report on Internal Control and Compliance over Major Federal Programs

SCHEDULE OF FINDINGS AND QUESTIONED COSTS

ACCOUNTANTS' PROFESSIONAL LIABILITY INSURANCE AFFIDAVIT

MANAGEMENT LETTER COMMENTS/ MANAGEMENT'S RESPONSE

#### GUTHRIE PUBLIC SCHOOLS INDEPENDENT SCHOOL DISTRICT NO. 1 LOGAN COUNTY, OKLAHOMA JULY 1, 2013 TO JUNE 30, 2014

#### SCHOOL DISTRICT BOARD MEMBERS

Janna Pierson
Tom Holtz
Gail Davis
Travis Sallee
Sharon Watts
Terry Pennington
Orville Cornelius – July 1, 2013 to March 10, 2014
Jennifer Bennett Johnson – March 10, 2014 to June 30, 2014

#### SUPERINTENDENT OF SCHOOL DISTRICT

Dr. Mike Simpson

#### CLERK OF THE BOARD

**Sharon Watts** 

#### SCHOOL DISTRICT TREASURER

Donna Scheihing

#### PUTNAM& COMPANY, PLLC

CERTIFIED PUBLIC ACCOUNTANTS 169 S.E. 32<sup>ND</sup> EDMOND, OKLAHOMA 73013 (405)348-3800 Fax(405)348-3846

#### **INDEPENDENT AUDITOR'S REPORT**

February 18, 2015

The Honorable Board of Education Guthrie School District No. 1 Logan County, Oklahoma

#### Report on the Financial Statements

We have audited the accompanying combined fund type and account group financial statements-regulatory basis of Guthrie School District No. 1, Logan County, Oklahoma, as of and for the year ended June 30, 2014, as listed in the table of contents.

#### Management's Responsibility for the Financial Statements

Management is responsible for the preparation and fair presentation of these financial statements in accordance with financial reporting provisions of the Oklahoma State Department of Education. Management is also responsible for the design, implementation, and maintenance of internal control relevant to the preparation and fair presentation of financial statements that are free from material misstatement, whether due to fraud or error.

#### **Auditor's Responsibility**

Our responsibility is to express an opinion on these financial statements based on our audit. We conducted our audit in accordance with auditing standards generally accepted in the United States of America. Those standards require that we plan and perform the audit to obtain reasonable assurance about whether the financial statements are free of material misstatement.

An audit involves performing procedures to obtain audit evidence about the amounts and disclosures in the financial statements. The procedures selected depend on the auditor's judgment, including the assessment of the risks of material misstatement of the financial statements, whether due to fraud or error. In making those risk assessments, the auditor considers internal control relevant to the entity's preparation and fair presentation of the financial statements in order to design audit procedures that are appropriate in the circumstances, but not for the purpose of expressing an opinion on the effectiveness of the entity's internal control. Accordingly, we express no such opinion. An Audit also includes evaluating the appropriateness of accounting policies used and the reasonableness of significant accounting estimates made by management, as well as evaluating their overall presentation of the financial statements.

We believe that the audit evidence we have obtained is sufficient and appropriate to provide a basis for our audit opinion.

#### Basis for Adverse Opinion on U.S. Generally Accepted Accounting Principles

As discussed in Note 1, these financial statements were prepared by the District, on the basis of the financial reporting provisions of the Oklahoma State Department of Education, which is a basis of accounting other than accounting principles generally accepted in the United States of America, to comply with the requirements of the Oklahoma State Department of Education. The effects on the financial statements of the variances between the regulatory basis of accounting described in Note 1 and accounting principles generally accepted in the United States of America, although not reasonable determined, are presumed to be material.

#### Adverse Opinion of U.S. Generally Accepted Accounting Principles

In our opinion, because the significance of the matter discussed in the "Basis for Adverse Opinion on U.S. Generally Accepted Accounting Principles" paragraph, the financial statements referred to in the first paragraph do not present fairly, in accordance with accounting principles generally accepted in the United States of America, the financial position of the District as of June 30, 2014, the changes in its financial position, or, where applicable, its cash flows for the year then ended.

#### **Opinions on Regulatory Basis of Accounting**

In our opinion, the financial statements referred to in the first paragraph present fairly, in all material respects, the assets, liabilities and fund balance arising from regulatory basis transactions of each fund type and account group of the District, as of June 30, 2014, and the revenues collected and expenditures paid and encumbered for the year then ended on the regulatory basis of accounting described in Note 1.

#### Other Matters

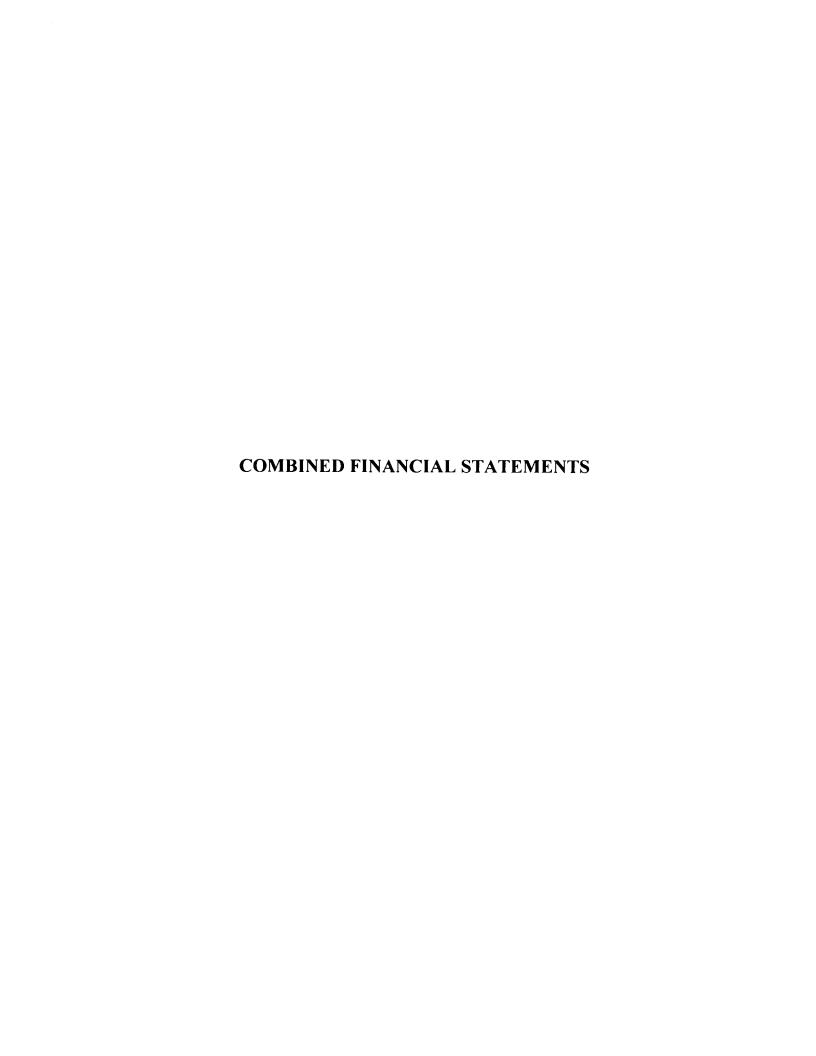
Our audit was conducted for the purpose of forming opinions on the financial statements that collectively comprise the District's basic financial statements. The combining statement – regulatory basis, are presented for purposes of additional analysis and are not a required part of the basic financial statements. The schedule of expenditures of federal awards is presented for purposes of additional analysis as required by the U.S. Office of Management and Budget Circular A-133, Audits of States, Local Governments, and Non-Profit Organizations, and is also not required part of the basic financial statements.

The combining statements – regulatory basis and the schedule of expenditures of federal awards are the responsibility of the management and were derived from and relate directly to the underlying accounting and other records used to prepare the basic financial statements. Such information has been subjected to the auditing procedures applied in the audit of the basic financial statements and certain additional procedures, including comparing and reconciling such information directly to the underlying accounting and other records used to prepare the basic financial statements or to the basic financial statements themselves, and the other additional procedures in accordance with auditing standards generally accepted in the United States of America. In our opinion, the combined statements – regulatory basis and the schedule of expenditures of federal awards are fairly stated in all material respects in relation to the basic financial statements as a whole.

#### Other Reporting Required by Government Auditing Standards

In accordance with Government Auditing Standards, we have also issued our report dated February 18, 2015 on our consideration of the District's internal control over financial reporting an on our tests of its compliance with certain provisions of laws, regulations, contracts and grant agreements and to other matters. The purpose of that report is to describe the scope of our testing of internal control over financial reporting and compliance and the results of that testing, and not to provide an opinion on the internal control over financial reporting or on compliance. That report is an integral part of an audit performed in accordance with Government Auditing Standards In considering the District's internal control over financial reporting and compliance.

Putnam & Company, PLLC



### COMBINED STATEMENT OF ASSETS AND LIABILITIES (ALL FUND TYPES AND ACCOUNT GROUPS) - REGULATORY BASIS JUNE 30, 2014

	Governmental Fund Types		Fiduciary Account Fund Types Groups			Totala	
	Govern	nmental Fund Ty	pes	Fund Types Trust	Grou	General	Totals
	General	Special Revenue	Debt Service	and Agency	Fixed Assets	Long-TermDebt	(Memorandum Only)
ASSETS Cash and Cash Equivalents Amount available in Debt Service Fund Land, Equipment, Vehicles & Buildings	\$4,878,566	1,133,853	81,054	467,956	22,612,552	7,562	6,561,429 7,562 22,612,552
Accumulated Depreciation					(11,850,018)		(11,850,018)
Total Assets	4,878,566	1,133,853	81,054	467,956	10,762,534	7,562	17,331,525
LIABILITIES Warrants Payable Capital Lease Obligations Payable General Obligation Bonds Payable Interest Payable on Bonds	1,088,426	70,372		27,392		7,562	1,186,190 7,562 0 0
Total Liabilities	1,088,426	70,372	0	27,392	0	7,562	1,193,752
FUND EQUITY Fund Balances: Reserved for Encumbrances Designated for Debt Service Designated for Student Activities	1,044,701	158,514	81,054	355,790			1,203,215 81,054 355,790
Fund Balance	2,745,439	904,967		84,774	10,762,534_		14,497,714_
Total Fund Balance	3,790,140	1,063,481	81,054	440,564	10,762,534_	0	16,137,773
Total Liabilities and Fund Equity	\$4,878,566	1,133,853	81,054	467,956	10,762,534	7,562	17,331,525

### COMBINED STATEMENT OF REVENUES, EXPENDITURES, AND CHANGES IN FUND BALANCE ALL GOVERNMENTAL FUND TYPES AND SIMILAR TRUST FUNDS - REGULATORY BASIS FOR THE YEAR ENDED JUNE 30, 2014

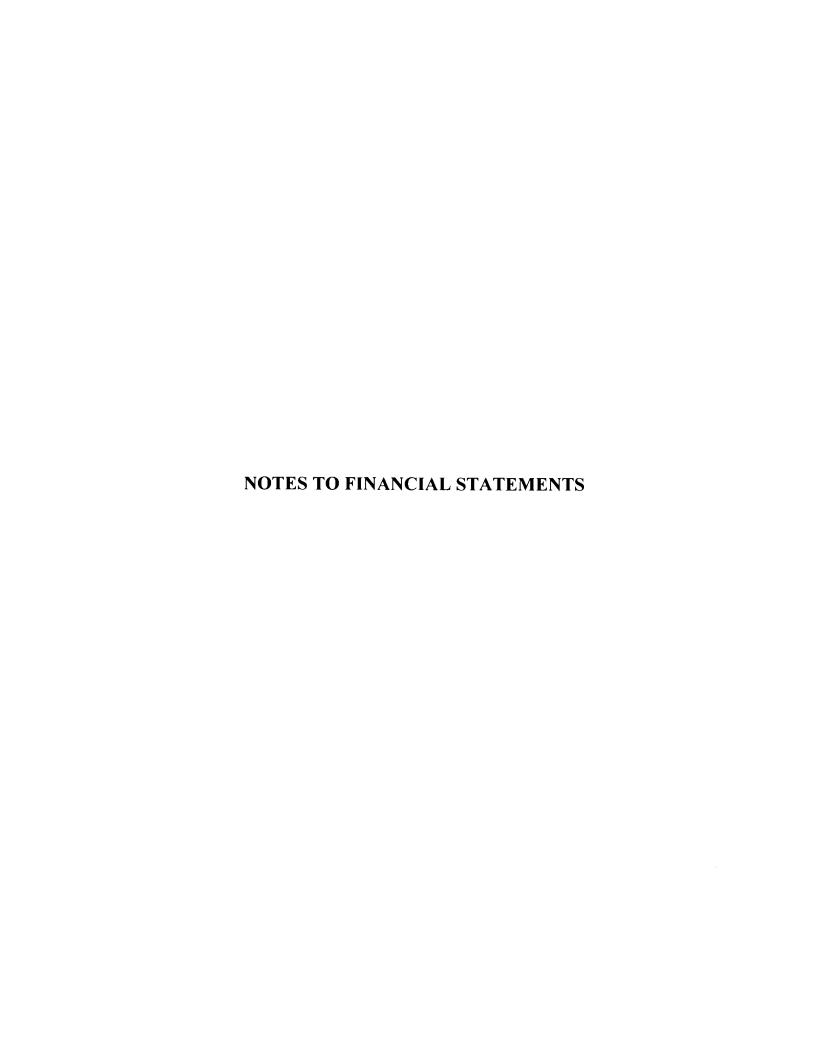
	Gov	vernmental Fund Ty	Fiducuary Fund Types	Totals	
PEVENUEO.	General	Special Revenue	Debt Service	Trust and Agency	(Memorandum Only)
REVENUES: Local Sources	<b>#4.005.447</b>	4 4 4 4 4 4 0 0	40.000	4 040 070	7.007.000
Intermediate Sources	\$4,895,117 752,268	1,114,480	16,330	1,012,072	7,037,999
State Sources	752,268 14,369,924	33 183.558			752,301
Federal Sources	1,787,055	965,035			14,553,482 2,752,090
rederar Sources	1,767,055	900,000			2,752,090
Total Revenues	21,804,364	2,263,106	16,330	1,012,072	25,095,872
EXPENDITURES:					
Instruction	12,266,256				12,266,256
Support Services	9,995,723	568,877			10,564,600
Non-Instructional Services	118,297	1,513,852		954,568	2,586,717
Facilities Acquisition & Construction Services		130,551			130,551
Other Outlays	18,672	119,403			138,075
Other Uses				500	500
Repayments		678			678
DEBT SERVICE					
Bonds Paid					0
Coupons Paid					0
Total Expenditures	22,398,948	2,333,361	0	955,068	25,687,377
Revenues Over (Under) Expenditures	(594,584)	(70,255)	16,330	57,004	(591,505)
OTHER FINANCING SOURCES (USES):					
Estopped Warrants	4,130	105			4,235
Deobligation of Prior Year Funds	20,871	4,807			25,678
Return of Assets	209,692	1,378_			211,070
Total Other Financing Sources (Uses)	234,693	6,290	0	0	240,983
Revenue and Other Sources Over (Under) Expenditures and Other Uses	(359,891)	(63,965)	16,330_	57,004	(350,522)
F 181 - 8 : :	0.405.000		0.4.70:	200 500	4 500 5 10
Fund Balance, Beginning of Year	3,105,330	968,932	64,724	383,560	4,522,546
Fund Balance, End of Year	\$2,745,439	904,967	81,054	440,564	4,172,024

#### COMBINED STATEMENT OF REVENUES, EXPENDITURES, AND CHANGES IN FUND BALANCE

#### **BUDGET AND ACTUAL - REGULATORY BASIS**

#### GENERAL FUND AND BUDGETED SPECIAL REVENUE FUNDS FOR THE YEAR ENDED JUNE 30, 2014

		General Fund			evenue Funds	ds	
	Original/ Final Budget	Actual	Variance Favorable (Unfavorable)	Original Budget	Final Budget	Actual	Variance Favorable (Unfavorable)
REVENUES:							(011101010)
Local Sources	\$4,237,505	4,895,117	657,612	989,020	1,023,036	1,114,480	91,444
Intermediate Sources	706,874	752,268	45,394			33	33
State Sources	13,636,937	14,369,924	732,987	132,453	145,132	183,558	38,426
Federal Sources	1,504,541	1,787,055	282,514	825,774	963,484	965,035	1,551
Total Revenues	20,085,857	21,804,364	1,718,507	1,947,247	2,131,652	2,263,106	131,454
EXPENDITURES :							
Instruction	12,474,816	12,266,256	208,560				0
Support Services	10,568,361	9,995,723	572,638	1,335,629	1,335,629	568.877	766,752
Non-Instructional Services	119,900	118,297	1,603	1,329,880	1,514,285	1,513,852	433
Facilities Acquisition & Construction Services	4,330	,	4,330	130,570	130,570	130,551	19
Other Outlays	23,780	18,672	5,108	119,410	119,410	119,403	7
Other Uses	·		0	, , , , , ,	,	,	0
Repayments			0	690	690	678	12
Total Expenditures	23,191,187	22,398,948	792,239	2,916,179	3,100,584	2,333,361	767,223
Revenues Over (Under) Expenditures	(3,105,330)	(594,584)	2,510,746	(968,932)	(968,932)	(70,255)	898,677
OTHER FINANCING SOURCES (USES):							
Estopped Warrants		4,130	4,130			105	105
Deobligation of Prior Year Funds		20,871	20,871			4,807	4,807
Return of Assets		209,692	209,692			1,378	1,378
Total Other Financing Sources (Uses)	0	234,693	234,693	0	0	6,290	6,290
Revenue and Other Sources Over							
(Under) Expenditures and Other Uses	(3,105,330)	(359,891)	2,745,439	(968,932)	(968,932)	(63,965)	904,967
Fund Balance, Beginning of Year	3,105,330	3,105,330	0	968,932	968,932	968,932	0
Fund Balance, End of Year	<b>\$0</b>	2,745,439	2,745,439	0	0	904,967	904,967



#### 1. SUMMARY OF SIGNIFICANT ACCOUNTING POLICIES

The basic financial statements of the Guthrie Public Schools Independent District No. 1. Logan County, Oklahoma (the "District") have been prepared in conformity with an other comprehensive basis of accounting as prescribed by the Oklahoma State Department of Education. The more significant of the District's accounting policies are described below.

#### A. Reporting Entity

The District is a corporate body for public purposes created under Title 70 of the Oklahoma statutes and accordingly is a separate entity for operating and financial reporting purposes.

The District is part of the public school system of Oklahoma under the general direction and control of the State Board of Education and is financially dependent on State of Oklahoma support. The general operating authority for the public school system is the Oklahoma School Code contained in Title 70, Oklahoma Statutes.

The governing body of the District is the Board of Education composed of elected members. The appointed superintendent is the executive officer of the District.

In evaluating how to define the district, for financial reporting purposes, management has considered all potential component units. The decision to include a potential component unit in the reporting entity was made by applying the criteria established by the Governmental Accounting Standards Board (GASB). The basic, but not the only, criterion for including a potential component unit within the reporting entity is the governing body's ability to exercise oversight responsibility. The most significant manifestation of this ability is financial interdependency. Other manifestations of the ability to exercise oversight responsibility include, but are not limited to, the selection of governing authority, the designation of management, the ability to significantly influence operations, and accountability for fiscal matters.

A second criterion used in evaluating potential component units is the scope of public service. Application of this criterion involves considering whether the activity benefits the District and/or its citizens, or whether the activity is conducted within the geographic boundaries of the District and is generally available to its patrons.

A third criterion used to evaluate potential component units for inclusion or exclusion from the reporting entity is the existence of special financing relationships, regardless of whether the District is able to exercise oversight responsibilities.

Based upon the application of these criteria, there are no potential component units included in the District's reporting entity.

#### B. Fund Accounting and Description of Funds

The District uses funds and account groups to report on its financial position and the results of its operations. Fund accounting is designed to demonstrate legal compliance and to aid financial management by segregating transactions related to certain district functions or activities.

#### B. Fund Accounting and Description of Funds – (continued)

A fund is a separate accounting entity with a self-balancing set of accounts. An account group, on the other hand, is a financial reporting device designed to provide accountability for certain assets and liabilities that are not recorded in the funds because they do not directly affect net expendable available financial resources.

Funds are classified into three categories: governmental, proprietary and fiduciary. Each category, in turn, is divided into separate "fund types."

#### **Governmental Fund Types**

Governmental funds are used to account for all or most of a government's general activities, including the collection and disbursement of earmarked monies (special revenue funds), the acquisition or construction of general fixed assets (capital projects funds), and the servicing of general long-term debt (debt service funds).

General Fund – The general fund is used to account for all financial transactions, except those required to be accounted for in another fund. Major revenue sources include state and local property taxes and state funding under the Foundation and Salary Incentive Aid program. Expenditures include all costs associated with the daily operations of the schools except for programs funded for building repairs and maintenance, school construction and debt service on bonds and other long-term debt. The general fund includes federal and state restricted monies that must be expended for specific programs.

<u>Special Revenue Fund</u> – The special revenue fund is the District's Building Fund. The Building Fund consists of monies derived from property taxes levied for the purpose of erecting, remodeling, or repairing buildings and for purchasing furniture and equipment.

The Child Nutrition Fund derives monies from State, Federal and local sources.

The School Age Care Fund derives monies from State and local sources.

<u>Debt Service Fund</u> – The debt service fund is the District's Sinking Fund and is used to account for the accumulation of financial resources for the payment of general long-term debt principal, interest and related costs. The primary revenue sources are local property taxes levied specifically for debt service and interest earnings from temporary investments.

<u>Capital Projects Fund</u> – The capital projects fund is the District's Bond Fund and is used to account for the proceeds of bond sales to be used exclusively for acquiring school sites, constructing and equipping new school facilities, renovating existing facilities, and acquiring transportation equipment.

#### Fiduciary Fund Types

Fiduciary funds are used to account for assets held on behalf of outside parties, including other governments, or on behalf of other funds within the District. When these assets are held under the terms of a trust agreement, trust funds are used for their accounting and reporting. Agency funds generally are used to account for assets that the District holds on behalf of others as their agent and do not involve measurement of results of operations.

<u>Agency Fund</u> – The Agency fund is the School Activities fund, which is used to account for monies, collected principally through fundraising efforts of the students and District-sponsored groups. The administration is responsible, under the authority of the Board, of collecting, disbursing and accounting for these activity funds.

#### Account Groups

Account groups are not funds and consist of a self-balancing set of accounts used only to establish accounting control over long-term debt and general fixed assets not accounted for in proprietary funds.

General Long-Term Debt Account Group — This account group was established to account for all long-term debt of the District, which is offset by the amount available in the debt service fund and the amount to be provided in future years to complete retirement of the debt principal. It is also used to account for liabilities for compensated absences and early retirement incentives, which are to be paid from funds provided in future years.

<u>General Fixed Asset Account Group</u> – This account group is used to account for property, plant, and equipment of the school district.

Memorandum Only – Total Column - The total column on the general purpose financial statements is captioned "memorandum only" to indicate that it is presented only to facilitate financial analysis. Data in this column does not present financial position, results of operations or cash flows in conformity with generally accepted accounting principles. Neither is such data comparable to a consolidation. Interfund eliminations have not been made in the aggregation of this data.

#### C. Basis of Accounting and Presentation

The District prepares its financial statements in a presentation format that is prescribed by the Oklahoma State Department of Education. This format is essentially the generally accepted form of presentation used by state and local governments prior to the effective date of GASB Statement No. 34, Basic Financial Statements-Management's Discussionand Analysis-for State and Local Governments. This format significantly differs from that required by GASB 34.

The basic financial statements are essentially prepared on a basis of cash receipts and disbursements modified as required by the regulations of the Oklahoma State Department of Education (OSDE) as follows:

- Encumbrances represented by purchase orders, contracts, and other commitments for the expenditure of monies and are recorded as expenditures when approved.
- Investments and inventories are recorded as assets when purchased.
- Capital assets in proprietary funds are recorded when acquired and depreciated over their useful lives.
- Warrants payable are recorded as liabilities when issued.
- Long-term debt is recorded when incurred.
- Accrued compensated absences are recorded as an expenditure and liability when the obligation is incurred.

#### C. <u>Basis of Accounting and Presentation</u> – (continued)

This regulatory basis of accounting differs from accounting principles generally accepted in the United States of America, which require revenues to be recognized when they become available and measurable, or when they are earned, and expenditures or expenses to be recognized when the related liabilities are incurred for governmental fund types; and, when revenues are earned and liabilities are incurred for proprietary fund types and trust funds.

#### D. Budgets and Budgetary Accounting

The District is required by state law to prepare an annual budget. A preliminary budget must be submitted to the Board of Education by December 31 for the fiscal year beginning the following July 1. If the preliminary budget requires an additional levy, the District must hold an election on the second Tuesday in February to approve the levy. If the preliminary budget does not require an additional levy, it becomes the legal budget. If an election is held and the taxes are approved, then the preliminary budget becomes the legal budget. If voters reject the additional taxes, the District must adopt a budget within the approved tax rate.

The District may upon approval by a majority of the electors of the District voting on the question make the ad valorem levy for emergency levy and local support levy permanent. Under current Oklahoma Statutes, a formal budget is required for all funds except for trust and agency funds. Budgets are presented for all funds that include the originally approved budgeted appropriations for expenditures and final budgeted appropriations as adjusted for supplemental appropriations and approved transfers between budget categories.

#### E. Assets, Liabilities, and Fund Equity

<u>Cash and Cash Equivalents</u> – For purposes of the statement of cash flows, the District considers all cash on hand, demand deposits, and highly liquid investments, with an original maturity of three months or less when purchased, to be cash and cash equivalents.

<u>Investments</u> – Investments consist of direct obligations of the United States Government and Agencies with maturities greater than three months when purchased. All investments are recorded at cost, which approximates market value.

<u>Property Tax Revenues</u> – The district is authorized by state law to levy property taxes, which consist of ad valorem taxes on real and personal property within the district. The county assessor, upon receipt of the certification of tax levies from the County Excise Board, extends the tax levies on the tax roll for submission to the County Treasurer prior to October 1. The county treasurer must commence tax collection within fifteen days of receipt of the tax rolls. The first half of taxes are due prior to January 1. The second half is due prior to April 1.

If the first payment is not made timely, the entire tax becomes due and payable on January 2. Second half taxes become delinquent on April 1 of the year following the year of assessment. If not paid by the following October 1, the property is offered for sale for the amount of taxes due. The owner has two years to redeem the property by paying the taxes and penalty owed. If at the end of two years the owner has not done so, the purchaser is issued a deed to the property.

#### E. Assets, Liabilities, and Fund Equity – (continued)

<u>Inventories</u> - The value of consumable inventories at June 30, 2014 is not material to the basic financial statements.

<u>Capital Assets</u> – The accounting treatment over capital assets (property, plant, and equipment) depends on whether the assets are used in governmental fund-type operations or proprietary fund-type operations. Fixed assets used in governmental fund-type operations (general fixed assets) are recorded for as capital outlay expenditures of the governmental fund-type upon acquisition and are recorded as property, plant, and equipment in the General Fixed Asset Account Group. Fixed assets used in proprietary fund-type operations are accounted for as property, plant, and equipment within the proprietary fund itself.

All fixed assets are valued at historical cost, or estimated cost if actual is unavailable, except for donated fixed assets, which are recorded at their estimated fair value at the date of donation.

Depreciation and accumulated depreciation are not reported against general fixed assets.

<u>Compensated Absences</u> – The district provides vacation and sick leave benefits in accordance with Oklahoma Statutes, which provides for annual sick leave and personal business days. Accrued vacation and sick leave benefits are not reflected in the financial statements because such statements are prepared on the regulatory basis of accounting. This practice differs from generally accepted accounting principles.

Vested or accumulated vacation leave that is expected to be liquidated with expendable available financial resources is reported as an expenditure and a fund liability of the governmental fund that will pay it. There are no amounts of vested or accumulated vacation leave that are not expected to be liquidated with expendable available financial resources.

<u>Long-Term Debt</u> – Long-term debt is recognized as a liability of a governmental fund when due or when resources have been accumulated in the debt service fund for payment early in the following year. For other long-term obligations, only that portion expected to be financed from expendable available financial resources is reported as a fund liability of a governmental fund. The remaining portion of such obligations is reported in the general long-term debt account group. Long-term liabilities expected to be financed from proprietary fund operations are accounted for in those funds.

<u>Fund Balance</u> – Fund balance represents the cash and investments not encumbered by purchase order, legal contracts, and outstanding warrants.

#### F. Revenue, Expenses, and Expenditures

<u>State Revenues</u> – Revenues from state sources for current operations are primarily governed by the state aid formula under the provisions of Article XVIII, Title 70, Oklahoma Statutes. The State Board of Education administers the allocation of state aid funds to school districts based on information accumulated from the districts.

#### F. Revenue, Expenses, and Expenditures – (continued)

After review and verification of reports and supporting documentation, the State Department of Education may adjust subsequent fiscal period allocations of money for prior year errors disclosed by review. Normally, such adjustments are treated as reductions or additions of revenue of the year when the adjustment is made.

The District receives revenue from the state to administer certain categorical educational programs. State Board of Education rules require that revenue earmarked for these programs be expended only for the program for which the money is provided. These rules also require that the money not expended as of the close of the fiscal year be carried forward into the following year to be expended for the same categorical programs. The State Department of Education requires that categorical educational program revenues be accounted for in the general fund.

<u>Interfund Transactions</u> – Quasi-external transactions are accounted for as revenues, expenditures or expenses. Transactions that constitute reimbursements to a fund or expenditures/expenses initially made from it that are properly applicable to another fund are recorded as expenditure/expenses in the fund that is reimbursed. All other interfund transactions, except quasi-external transactions and reimbursements, are reported as transfers.

#### 2. DEPOSIT AND INVESTMENT RISKS

Custodial Credit Risk - The District's policy as it relates to custodial credit risk is to secure its uninsured deposits with collateral, valued at no more than market value, at least at a level of 100 percent of the uninsured deposits and accrued interest thereon. The investment policy and state law also limits acceptable collateral to U.S. Treasury and agency securities and direct debt obligations of the state, municipalities, counties, and school districts in the state of Oklahoma, surety bonds, and letters of credit. As required by Federal 12 U.S.C.A., Section 1823(e), all financial institutions pledging collateral to the District must have a written collateral agreement approved by the board of directors or loan committee.

At June 30, 2014, the District was not exposed to custodial credit risk as defined above.

**Investment Credit Risk** — The District's investment policy limits investments to those allowed in state law applicable to school districts as follows:

- a. Direct obligations of the U.S. Government, its agencies and instrumentalities to which the full faith and credit of the U.S. Government is pledged, or obligations to the payment of which the full faith and credit of the State is pledged.
- b. Certificates of deposit or savings accounts that are either insured or secured with acceptable collateral with in-state financial institutions, and fully insured certificates of deposit or savings accounts in out-of-state financial institutions.

Investment Credit Risk (continued) - Investment credit risk is the risk that an issuer or other counterparty to an investment will not fulfill its obligations. The District has no formal policy limiting investments based on credit rating, but discloses any such credit risk associated with their investments. Unless there is information to the contrary, obligations of the U.S. government or obligations explicitly guaranteed by the U.S. government are not considered to have credit risk and do not require disclosure of credit quality.

Investment Interest Rate Risk – Interest rate risk is the risk that changes in interest rates will adversely affect the fair value of an investment. The District's investment policy limits investments to those with a short-term maturities, as a means of managing exposure to fair value losses arising from increasing interest rates. The District discloses it exposure to interest rate risk by disclosing the maturity dates of its various investments.

Concentration of Investment Credit Risk — Exposure to concentration of credit risk is considered to exist when investments in any one issuer represent a significant percent of total investments of the District (any over 5 percent are disclosed). Investments issued or explicitly guaranteed by the U.S. government and investments in mutual funds, external investment pools, and other pooled investments are excluded from this consideration. The District's investment policy requires diversification of investments.

At June 30, 2014, the District had no concentration of credit risk as defined above.

#### 3. INTERFUND RECEIVABLES AND PAYABLES

There were no Interfund receivables or payables at June 30, 2014.

#### 4. CAPITAL ASSETS

The District maintains historical capital asset and depreciation records. Although this information is not required in the accompanying (regulatory basis) financial statements, it is presented below as supplemental information. The District utilizes the straight-line method to calculate annual depreciation based upon the following estimated useful lives:

Useful Life

Buildings and Structures	10-45 years
Vehicles	6 years
Equipment	5-10 years

Capital asset activity for the year ended, as follows:

	Balance	Additions/		Balance
	June 30, 2013	Disposals	Transfers	June 30, 2014
Buildings & Structures	\$ 18,977,258	89,312		19,066,570
Vehicles	2,573,010	76,342		2,649,352
Equipment	596,238	300,392		896,630
Accumulated Deprec.	(_11,212,421)	(637,597)		(11,850,018)
Net Assets	\$ 10.934.085	(171,551)		10,762,534

#### 5. GENERAL LONG-TERM DEBT

State statutes prohibit the District from becoming indebted in an amount exceeding the revenue to be received for any fiscal year without approval by the District's voters. Bond issues have been approved by the voters and issued by the District for various capital improvements. These bonds are required to be fully paid serially within 25 years from the date of issue.

General long-term debt of the District consists of bonds payable, obligations for compensated absences, and capital leases. Debt service requirements for bonds are payable solely from fund balance and future revenues of the debt service fund.

The following is a summary of the long-term debt transactions of the District for the year ended June 30, 2014:

	Bonds Payable		Capital Leases		Total
Balance, July 1, 2013	\$	0	240,164	:	\$ 240,164
Additions			0		0
Retirements		0	232,602		232,602
Balance, June 30, 2014	\$	0	7,562		\$ 7,562

A brief description of the outstanding long-term debt at June 30, 2014 is set forth below:

#### Capital Leases

Lease purchase for copiers, original issue \$137,000 dated September 14, 2009, interest rate of 4.25%, due in annual principal and interest installments of \$2,542.76 beginning October 14, 2009, with the final payment due September 14, 2014

\$ 7.562

The annual debt service requirements for retirement of bond principal and payment of interest are as follows:

Year ending <u>June 30</u>	<u>F</u>	<u>Principle</u>		nterest	<u>Total</u>		
2015	\$	7,562	\$	66	\$	7,628	
	\$	7,562	\$	66	\$	7,628	

#### 6. EMPLOYEE RETIREMENT SYSTEM

#### Basis of Accounting

The System's financial statements are prepared in conformity with accounting principles generally accepted in the United States of America. The financial statements have also been prepared in compliance with the requirements of the Government Accounting Standards Board Statement No. 34.

The financial statements are prepared on the accrual basis of accounting, under which expenses are recorded when the liability is incurred, revenues are recorded in the accounting period they are earned and become measurable, and investment purchases and sales are recorded as of their trade dates. Member and employer contributions are recognized when due, pursuant to formal commitments. Benefits and refunds are recognized when due and payable.

#### **Basis of Accounting**

The pension benefit obligation is a standardized disclosure measure of the present value of pension benefits. This pension valuation method reflects the present value of estimated pension benefits that will be paid in future years as a result of employee services performed to date and is adjusted for the effect of projected salary increases. Actuarial valuations are not performed on individual school districts. The nonfunded pension benefit obligation of the System, as determined as part of the latest actuarial valuation indicates a significant unfunded pension benefit obligation.

#### Funding Policy

A participant with five years of creditable service may retire with a normal retirement allowance at the age of sixty-two (62) or with reduced benefits as early as age fifty-five (55). The normal retirement allowance paid monthly for life and then to beneficiaries, if certain options are exercised, equals two percent of the average of the highest three earning years of contributory service multiplied by the number of years of credited service. A participant leaving employment before attaining retirement age, but completing ten years of service, may elect to vest his/her accumulated contributions and defer receipt of a retirement annuity until a later date. When a participant dies in active service and has completed ten years of credited service, the beneficiary is entitled to a death benefit of \$18,000.00 and the participant's contributions plus interest. If the beneficiary is a surviving spouse, the surviving spouse may, in lieu of the death benefit elect to receive, subject to the surviving spousal options, the participant's retirement benefits accrued at the time of death. The contribution rates for the Districts, which are not actuarially determined, and its employees are established by statute and applied to the employee's earnings, plus employer-paid fringe benefits. Employers' contribution of applicable earnings was 9.5% for the fiscal year ended June 30, 2014.

#### 6. EMPLOYEE RETIREMENT SYSTEM

#### **Annual Pension Cost**

The District's total payroll and related contributions to the System were as follows:

	Total	
	Payroll	<b>Contributions</b>
2013-14	\$13,943,487.	\$ 1,205,348.
2012-13	\$13,523,692.	\$ 1,284,750.
2011-12	\$13,131,441.	\$ 1,245,121.

#### 7. CONTINGENCIES

Amounts received or receivable from grantor agencies are subject to audit and adjustment by grantor agencies. Any disallowed claims, including amounts already collected, may constitute a liability of the applicable funds. The amount, if any, of expenditures which may be disallowed by the grantor cannot be determined at this time, although the District expects such amounts, if any, to be immaterial.

#### 8. RISK MANAGEMENT AND LITIGATION

The District is exposed to various risks of loss related to torts, theft of, damage to, and destruction of assets, errors and omissions, injuries to employees, employees' health and life, and natural disasters. The District manages these various risks of loss through the purchase of commercial insurance. Management believes such coverage is sufficient to preclude any significant uninsured losses to the District. Settled claims have not exceeded this insurance coverage in any of the past three fiscal years.

#### 9. SUBSEQUENT EVENTS

Subsequent events have been evaluated through February 18, 2015, which is the date the financial statements were issued.



# GUTHRIE SCHOOL DISTRICT NO. 1 LOGAN COUNTY, OKLAHOMA COMBINING STATEMENT OF ASSETS AND LIABILITIES - REGULATORY BASIS SPECIAL REVENUE FUNDS JUNE 30, 2014

	BUILDING FUND	CHILD NUTRITION FUND	SCHOOL AGE CARE FUND	TOTALS (Memorandum Only)
<u>ASSETS</u>				
Cash and Cash Equivalents	\$822,590	228,998	82,265	1,133,853
Total Assets	\$822,590	228,998	82,265	1,133,853
LIABILITIES AND FUND EQUITY				
Liabilities: Warrants Outstanding	\$4,062	62,906	3,404	70,372
Total Liabilities	4,062	62,906	3,404	70,372
Fund Equity: Reserved for Encumbrances Fund Balance	143,513 675,015	15,001 151,091	78,861	158,514 904,967
Total Fund Equity	818,528	166,092	78,861	1,063,481
Total Liabilities and Fund Equity	\$822,590	228,998	82,265	1,133,853

# GUTHRIE SCHOOL DISTRICT NO. 1 LOGAN COUNTY, OKLAHOMA COMBINING STATEMENT OF REVENUES, EXPENDITURES AND CHANGES IN FUND BALANCES - REGULATORY BASIS SPECIAL REVENUE FUNDS FOR THE YEAR ENDED JUNE 30, 2014

	BUILDING FUND	CHILD NUTRITION FUND	SCHOOL AGE CA <b>RE</b> FUND	TOTALS (Memorandum Only)
Revenues:				
Local Sources	\$679,044	345,397	90,039	1,114,480
Intermediate Sources	33	5.15,557	00,000	33
State Sources	3,857	149,578	30,123	183,558
Federal Sources	-,	965,035		965,035
Total Revenues Collected	682,934	1,460,010	120,162	803,096
Expenditures:				
Support Services	568,877			568,877
Non-Instructional Services	22,986	1,394,563	96,303	1,513,852
Facilities Acquisition	130,551	1,004,000	30,303	130,551
Other Outlays	100,001	119,403		119,403
Repayments		678		678
, ,				
Total Expenditures	722,414	1,514,644	96,303	2,333,361
Excess of Revenues Over Expenditures	(39,480)	(54,634)	23,859_	(70,255)
Other Financing Sources (Uses):				
Return of Assets		1,378		1,378
Estopped Warrants	2 250	105		105
Deobligation of Prior Year Funds	3,250_	1,557_		4,807
Total Other Financing Sources (Uses):	3,250	3,040_	0	6,290
Excess of Revenues and Other Sources Over				
(Under) Expenditures and Other Uses	(36,230)	(51,594)	23,859	(63,965)
(Onder) Experialitates and other oses	(00,200)	(01,004)	20,000	(00,000)
Fund Balance, Beginning of Year	711,245	202,685	55,002	968,932
Fund Balance, End of Year	\$675,015	151,091	78,861	904,967
		, , , ,		

### COMBINED STATEMENT OF REVENUES, EXPENDITURES, AND CHANGES IN FUND BALANCE BUDGET AND ACTUAL - BUDGETED SPECIAL REVENUE FUNDS - REGULATORY BASIS FOR THE YEAR ENDED JUNE 30, 2014

_		Building Fund			Child Nutrition Fund		School Age Care Fund			
	Original/ Final Budget	Actual	Variance Favorable (Unfavorable)	Original Budget	Final Budget	Actual	Variance Favorable (Unfavorable)	Original/ Final Budget	Actual	Variance Favorable (Unfavorable)
REVENUES: Local Sources Intermediate Sources State Sources Federal Sources	\$605,358	679,044 33 3,857	73,686 33 3,857 0	302,757 119,157 825,774	336,773 131,836 963,484	345,397 149,578 965,035	8,624 0 17,742 1,551	80,905 13,296	90,039	9,134 0 16,827 0
Total Revenues	605,358	682,934	77,576	1,247,688	1,432,093	1,460,010	27,917	94,201	120,162	25,961
EXPENDITURES: Support Services Operation of Non-Instructional Services Facilities Acquisition & Construction Services Other Outlays Repayments	1,163,043 22,990 130,570	568,877 22,986 130,551	594,166 4 19 0	119,773 1,210,500 119,410 690	119,773 1,394,905 119,410 690	1,394,563 119,403 678	119,773 342 0 7	52,813 96,390	96,303	52,813 87 0 0
Total Expenditures	1,316,603	722,414	594,189	1,450,373	1,634,778	1,514,644	120,134	149,203_	96,303	52,900
Revenues Over (Under) Expenditures	(711,245)	(39,480)	671,765	(202,685)	(202,685)	(54,634)	148,051	(55,002)	23,859	78,861
OTHER FINANCING SOURCES (USES): Return of Assets Estopped Warrants Deobligation of Prior Year Funds Total Other Financing Sources (Uses)		3,250 3,250	0 0 3,250 3,250	0	0	1,378 105 1,557 3,040	1,378 105 1,557 3,040	0	0	0 0 0
Revenue and Other Sources Over (Under) Expenditures and Other Uses	(711,245)	(36,230)	675,015	(202,685)	(202,685)	(51,594)	151,091	(55,002)	23,859	78,861
Fund Balance, Beginning of Year	711,245	711,245	0	202,685_	202,685	202,685	0	55,002	55,002	0
Fund Balance, End of Year	\$0	675,015	675,015	0	0	151,091	151,091	0	78,861	78,861

## GUTHRIE SCHOOL DISTRICT NO. 1 LOGAN COUNTY, OKLAHOMA COMBINING STATEMENT OF ASSETS AND LIABILITIES - REGULATORY BASIS TRUST AND AGENCY FUNDS JUNE 30, 2014

	GIFTS & ENDOWMENTS FUND	INSURANCE FUND	ACTIVI <b>T</b> Y FUND	TOTALS (Memorandum Only)
<u>ASSETS</u>				
Cash and Cash Equivalents	\$21,334	63,440	383,182	467,956
Total Assets	\$21,334	63,440	383,182	467,956
LIABILITIES AND FUND EQUITY				
Liabilities: Warrants Outstanding	\$0		27,392	27,392
Total Liabilities	0	0	27,392	27,392
Fund Equity: Reserved for Encumbrances Fund Balance	21,334	63,440	355,790	0 0
Total Fund Equity	21,334	63,440	355,790	440,564
Total Liabilities and Fund Equity	\$21,334	63,440	383,182	467,956

# GUTHRIE SCHOOL DISTRICT NO. 1 LOGAN COUNTY, OKLAHOMA COMBINING STATEMENT OF REVENUES, EXPENDITURES AND CHANGES IN FUND BALANCES - REGULATORY BASIS TRUST AND AGENCY FUNDS FOR THE YEAR ENDED JUNE 30, 2014

	GIFTS & ENDOWMENTS FUND	INSURANCE FUND	ACTIVITY FUND	TOTALS (Memorandum Only)
Revenues:				
Local Sources	\$1,686	1,225	1,009,161	1,012,072
Total Revenues Collected	1,686	1,225	1,009,161	1,012,072
Expenditures:				
Support Services			954,568	0 954,568
Operation of Non Instructional Services Other Uses	500		954,500	500
				055.000
Total Expenditures	500	0	954,568	955,068
Excess of Revenues Over Expenditures	1,186	1,225	54,593	57,004
Other Financing Sources (Uses): Deobligation of Prior Year Funds				0
Total Other Financing Sources (Uses):	0	0	0	0
Excess of Revenues and Other Sources Over				
(Under) Expenditures and Other Uses	1,186	1,225	54,593	57,004
Fund Balance, Beginning of Year	20,148	62,215	301,197	383,560
Fund Balance, End of Year	\$21,334	63,440	355,790	440,564

### GUTHRIE SCHOOL DISTRICT NO. 42 LOGAN COUNTY, OKLAHOMA COMBINING STATEMENT OF CHANGES IN ASSETS AND LIABILITIES REGULATORY BASIS - ACTIVITY FUND - GUTHRIE PUBLIC SCHOOLS JULY 1, 2013 TO JUNE 30, 2014

	Balance 7/01/13	<u>Deposits</u>	<u>Transfers</u>	<u>Disbursed</u>	Balance <u>6/30/14</u>
Central Faculty	\$690.15	313.00	0.00	725.55	277.60
Central Activity	3,986.59	32,511.47	(13.95)	29,663.36	6,820.75
Central PTO	4,405.28	10,308.04	(300.00)	8,484.31	5,929.01
Cotteral PTO	9,019.75	9,861.76	0.00	15,618.71	3,262.80
Cotteral Activity	16,788.48	44,513.78	13.95	48,854.09	12,462.12
Cotteral Faculty	381.76	248.75	0.00	0.00	630.51
Fogarty Parents Org	5,324.19	12,459.99	0.00	13,488.28	4,295.90
Fogarty Activity	11,079.37	58,821.13	(475.00)	48,376.06	21,049.44
Fogarty Faculty	394.33	479.50	0.00	188.30	685.53
Gues Activity	20,143.90	72,008.10	(221.25)	70,822.55	21,108.20
Gues Faculty	470.39	1,886.50	0.00	1,265.25	1,091.64
Gues Parents Org	12,691.14	15,486.71	0.00	19,044.90	9,132.95
GHS Special Kids	18.05	120.00	0.00	86.40	51.65
Art Junior High	948.63	1,167.50	0.00	1,835.37	280.76
JH Builders Club	580.38	716.00	(272.00)	597.12	427.26
Athletics Junior High	345.46	26,681.46	479.41	20,968.76	6,537.57
Golf Junior High	1,535.63	3,556.00	0.00	3,403.68	1,687.95
FHA Junior high	195.69	4,689.00	0.00	4,537.23	347.46
Honor Society Jr High	1,107.05	1,775.00	0.00	1,321.76	1,560.29
Jr High Account	1,583.11	8,375.98	0.00	8,406.63	1,552.46
Jr High Faculty	2,169.37	3,038.20	0.00	3,361.79	1,845.78
Library Jr High	2,656.61	4,578.12	272.00	4,190.39	3,316.34
NJHS State President	0.00	8,093.78	0.00	0.00	8,093.78
Cheerleaders Jr High	4,118.79	560.10	(10.00)	2,841.25	1,827.64
Stuco Jr High	2,104.70	7,486.55	0.00	5,104.54	4,486.71
T.S.A. Jr High	1,143.22	10,154.04	0.00	7,604.58	3,692.68
Yearbook Jr High	4,048.78	4,333.45	0.00	5,195.42	3,186.81
Jr High Academic Team	410.79	852.25	0.00	703.24	559 80
Jr High Football Boosters	479.41	0.00	(479.41)	0.00	0.00
Academic Team HS	344.50	0.00	0.00	132.80	211.70
Art Club HS	6,190.35	2,323.96	0.00	2,651.44	5,862.87
Athletics HS	36,047.91	190,974.69	377.21	193,537.13	33,862.68
HS Cheer	3,858.16	13,943.90	(10.00)	16,350.68	1,441.38
Tennis Booster HS	5,389.01	16,960.23	0.00	15,855.45	6,493.79
GHS Library	516.86	1,251.59	0.00	1,015.23	753.22
Youth & Government HS	1,357.81	1,645.25	0.00	1,795.71	1,207.35
GHS Link Crew	269.71	535.00	0.00	469.42	335.29
Band (Operating) HS	8,353.94	25,125.51	(100.00)	23,977.36	9,402.09
Class of 2016 HS	590.94	2,380.00	0.00	1,213.10	1,757.84
Class of 2017 HS	0.00	2,716.00	(40.00)	1,156.69	1,519.31
Class of 2011 HS	185.16	0.00	0.00	185.16	0.00
Class of 2010 HS	912.79	0.00	0.00	912.79	0.00

### GUTHRIE SCHOOL DISTRICT NO. 42 LOGAN COUNTY, OKLAHOMA COMBINING STATEMENT OF CHANGES IN ASSETS AND LIABILITIES REGULATORY BASIS - ACTIVITY FUND - GUTHRIE PUBLIC SCHOOLS JULY 1, 2013 TO JUNE 30, 2014

	Balance 7/01/13	<u>Deposits</u>	Transfers	<u>Disbursed</u>	Balance 6/30/14
Class of 2012 HS	2,330.92	0.00	0.00	402.05	1,928.87
Class of 2013 HS	1,169.15	0.00	0.00	0.00	1,169.15
Class of 2014 HS	4,625.11	7,300.00	0.00	10,215.85	1,709.26
Class of 2015	2,340.02	10,030.00	(20.00)	6,733.42	5,616.60
English Club	917.51	1,893.00	0.00	1,397.15	1,413.36
Courtesy Committee HS	359.64	255.00	0.00	339.17	275.47
Speech HS	494.05	205.90	0.00	351.80	348.15
Faculty Lounge HS	462.52	815.25	0.00	399.59	878.18
FFA 4H Booster Clib HS	13,094.99	31,193.76	(1,500.00)	20,261.83	22,526.92
FFA HS	11,797.79	53,487.66	200.00	52,372.19	13,113.26
FCCLA (FHA) HS	1,165.72	29,750.80	(4,389.00)	23,880.58	2,646.94
Foreign Language Span	967.07	2,018.50	0.00	2,321.08	664.49
GHS Extra Base Club HS	3,530.66	801.81	0.00	4,332.47	0.00
Guthrie Running Club HS	3,881.38	0.00	0.00	1,783.08	2,098.30
Heritage Club HS	537.46	918.50	0.00	1,146.98	308.98
High School Account	15,350.23	15,475.93	4,389.00	15,957.73	19,257.43
Honor Society HS	1,955.70	1,991.00	(200.00)	1,724.20	2,022.50
Journalism HS	162.30	225.00	0.00	0.00	387.30
Key Club HS	415.45	404.03	0.00	388.96	430.52
Guthrie Mat Club HS	377.21	0.00	(377.21)	0.00	0.00
Mu Alpha Theta HS	601.21	195.00	0.00	176.00	620.21
JCLC Summer Camp	0.00	4,080.00	0.00	0.00	4,080.00
JROTC HS	3,213.98	15,826.68	(20.00)	6,230.05	12,790.61
S.A.D.D. HS	40.02	0.00	0.00	0.00	40.02
Soccer Booster Club HS	622.89	1,772.30	0.00	1,112.65	1,282.54
Science Club HS	2,779.21	6,518.35	0.00	5,704.17	3,593.39
Student Council HS	14,794.87	26,049.68	421.25	26,734.45	14,531.35
Campus Beautification	7,130.18	6,034.00	0.00	5,747.27	7,416.91
Vocal HS	515.37	8,252.00	775.00	8,296.79	1,245.58
Yearbook HS	426.61	29,990.26	0.00	23,610.41	6,806.46
Hs Memorial Fund	73.92	0.00	0.00	0.00	73.92
Vocal Trip Account HS	121.04	12,963.00	0.00	12,643.10	440.94
FFA Building Fund	1,500.00	0.00	1,500.00	0.00	3,000.00
GHS Business Prof of A	597.44	0.00	0.00	0.00	597.44
Drama HS	801.07	2,688.16	0.00	2,664.92	824.31
Banquet Account	309.01	0.00	0.00	0.00	309.01
Courtesy Committee Ad	43.87	220.00	0.00	225.00	38.87
General Fund Refund	0.00	9,453.12	0.00	9,453.12	0.00
Hall of Fame Banquet	736.17	0.00	0.00	0.00	736.17
Special Olympics	22,209.08	21,523.59	0.00	21,357.43	22,375.24
District Elem PTO	462.67	0.00	0.00	287.33	175.34
Summer School HS	0.00	10,185.00	0.00	10,185.00	0.00
Faver C&C	284.58	67.30	34.75	0.00	386.63

### GUTHRIE SCHOOL DISTRICT NO. 42 LOGAN COUNTY, OKLAHOMA COMBINING STATEMENT OF CHANGES IN ASSETS AND LIABILITIES REGULATORY BASIS - ACTIVITY FUND - GUTHRIE PUBLIC SCHOOLS JULY 1, 2013 TO JUNE 30, 2014

	Balance 7/01/13	<u>Deposits</u>	Transfers	<u>Disbursed</u>	Balance <u>6/30/14</u>
Transportation C&C	2,726.99	5.871.85	0.00	4.974.81	3,624.03
Vending Machine Admin	342.68	541.95	0.00	646.43	238.20
Gues Honor Choir	308.01	1.660.40	0.00	1,619,44	348.97
Faver Activity	34.75	41.00	(34.75)	0.00	41.00
Native American Parent	205.72	0.00	0.00	0.00	205.72
Administration Misc	963.53	5,598,10	0.00	3,017.58	3.544.05
School Age Care	578.77	0.00	0.00	0.00	578.77
C.N. Clearing Acct	0.00	62,379.85	0.00	62.379.85	0.00
S.A.C. Clearing Acct	0.00	17,551.75	0.00	17,551.75	0.00
TOTAL	\$301,196.66	1,009,161.77	0.00	954,568.16	355,790.27

#### GUTHRIE SCHOOL DISTRICT NO. 1 LOGAN COUNTY, OKLAHOMA SCHEDULE OF FEDERAL FINANCIAL ASSISTANCE FOR THE YEAR ENDED JUNE 30, 2014

		Federal	Program	Cash/ Beginning		Foderal F.		Cash/
	Project	CFDA	or Award	Balance at	Federal	Federal Exp Direct	oenaitures Indirect	Ending Balance at
	Code	Number	Amount	July 1, 2013	Receipts	Costs	Costs	June 30, 2014
Direct Funding:								
Title IX Indian Education	504	0.4.000	*** *** ***					
Title IX Indian Education - Prior Year	561	84.060	\$53,675.00		51,774.41	53,675.00		(1,900.59)
ROTC	799	84.060		(7,719.54)	7,719.54			0.00
Sub-total	771	12.000	78,288.33		78,288.33	78,288.33		0.00
Sub-total			131,963.33	(7,719.54)	137,782.28	131,963.33	0.00	(1,900.59)
U.S. Department of Education								
Passed through the Department of Education:								
Title I	511	84.010	621,567,48		20125021			
Title I - Prior Year	799	84.010	021,307.40	(404 540 70)	394,359.04	664,353.40	21,213.07	(291,207.43)
Title II Transferability	511	84.367	76,000.00	(181,542.76)	181,542.76			0.00
Title I - CAC	786	84.010	30,789.67		76,000.00	76,000.00		0.00
Title I - CAC - Prior Year	799	84.010	30,769.67	(2.204.00)	29,809.20	30,789.67		(980.47)
Title I Cluster	1 33	84.010	728,357.15	(2.391.92)	2,391.92			0.00
			/28,337.15	(181,542.76)	684,102.92	771,143.07	21,213,07	(292,187.90)
Title II, Part A	541	84.367	49.323.93		25 122 12			
Title II - Prior Year	799	84.367	45,323.53	(OF 007 C4)	25,429.49	25,546.47	765.14	(882.12)
Title II - CAC	786	84.367	5 701 42	(25,207.64)	25,207.64			0.00
Title II - CAC - Prior Year	799	84.367	5,701.42	(4 200 00)	257.34	5,701.42		(5,444.08)
Title II Cluster	, 33	04.307	55.025.35	(4,323.30)	4,323.30			0.00
			55,025.35	(29,530.94)	55,217.77	31,247.89	765.14	(6,326.20)
IDEA Discretionary - Prior Year	799	84.027		(2 144 25)	2444.05			
IDEA-B Flow Through	621	84.027	647,929.10	(3,144.25)	3,144.25			0.00
IDEA-B Flow Through - Prior Year	799	84.027	047,323.10	/440 745 040	391,829.51	618,195.41		(226,365.90)
Early Intervening	623	84.027	20 225 50	(419,715.04)	419,715.04	11		0.00
IDEA-B Flow Through - Private	625	84.027	28,235.59		15,627.35	26,656.45		(11,029.10)
IDEA-B Flow Through - Private - Prior Year	799	84.027	7,954.20		4,023.09	7,954.20		(3,931.11)
IDEA-B Pre-School	641	84.173	24 200 70	(4,514.40)	4,514.40			0.00
IDEA-B Pre-School - Prior Year	799	84 173	31,202.78	(4.4.450.50)	12,890.25	18,465.36		(5,575.11)
Preschool 3-5 (Section 619)	642	84.173	4 040 44	(14,450.50)	14,450.50			0.00
Preschool 3-5 (Section 619) - Prior Year	799		1,643,44	(400.05)	0.00	1,643.44		(1,643.44)
Special Education Cluster	799	84.173	716.965.11	(468.95)	468.95			0.00
oposial Eddodilon Claster			7 16,965.11	(441,824.19)	866,663.34	672,914.86	0.00	(248,544,66)
Passed through Oklahoma State Department of Vocation	nnal Techr	ical Training						
Carl Perkins - Secondary	421	84.048	42,239.00		23,962,37	25 550 04	4 400 04	
Carl Perkins - Secondary - Prior Year	799	84.048	42,233.00	(19,325.99)		35,559.81	1,102.61	(12,700.05)
Rehabilitation Services	456	84.126	1,550.94	(19,323.99)	19,325.99	4.550.04		0.00
Sub-total	100	04.120	43.789.94	0.00	1,550.94_ 25.513.31	1,550.94	4 400 04	0.00
			43,703.34	0.00	25,513.31	37,110.75	1,102.61	(12,700.05)
U.S. Department of Agriculture								
Passed Through the State Department of Education								
Food Service Programs - Lunches	763	10.555	713,585.38		713,585.38	712.882.77		702.61
Food Service Programs - Breakfasts	764	10.553	241,626.83		241,626.83	241,091,71		535.12
Food Service Programs - Summer Food	766	10.559	10,548.03		0.00	10,548.03		(10,548.03)
Food Service Programs - Summer Food - Prior Year	799	10.559		(8,271.47)	8,271.47	10,040.00		0.00
USDA Donated Food	385	10.550	78,291,25	(=,=,, /	78,291.25	78,291.25		0.00
Child Nutrition Cluster			1,044,051.49	(8,271.47)	1,041,774.93	1,042,813.76	0.00	(9.310.30)
			, , , , , , , , , , , ,		1,5 1.1,7 7 4.00	1,0 12,0 10,10	0.00	(3,310,30)
Total Federal Assistance								
			\$2,720,152.37	(668,888.90)	2,811,054.55	2,687,193.66	23,080.82	(570,969.70)

Note A: Basis of Presentation - The Schedule of Expenditures of Federal Awards includes the federal grant activity of the Guthrie Public Schools District and is presented on another comprehensive basis of accounting conforming with the accounting practices prescribed or permitted by the Oklahoma State Department of Education which is a comprehensive basis of accounting other than generally accepted accounting principles. Under this method, expenditures are recognized when an approved purchase order is issued.

Note B: Commodities representing non-cash expenditures have been included in the Schedule of Federal Awards which is an exception to the prescribed basis of accounting.

Note C: Federal expenditures reported above were chargeable to the respective Federal programs, however, in some instances, they may not be identical to amounts recorded under the specific OCAS project codes in the District's accounting records. Common reasons for those variances include: (1) timing differences, (2) differences in basis of accounting utilized, (3) mis-coding to other project codes, (4) refunds or reimbursements that offset expenditure data (5) matching (or other local) expenditures that supplement or exceed Federal awarded amounts, and (6) approved indirect costs which are recorded under separate project codes.

#### GUTHRIE SCHOOL DISTRICT NO. 1 LOGAN COUNTY, OKLAHOMA SCHEDULE OF STATUTORY, FIDELITY, AND HONESTY BONDS FOR THE YEAR ENDED JUNE 30, 2014

Michael Simpson - Superintendent
Employee Dishonesty Bond
Ohio Casualty Insurance Company - Policy No. 5057279
\$100,000 Limit
Effective July 1, 2013 to June 30, 2014

Donna Scheihing - Treasurer
Employee Dishonesty Bond
Ohio Casualty Insurance Company - Policy No. 5057390
\$300,000 Limit
Effective July 1, 2013 to July 1, 2014

Dennis Schulz
Employee Dishonesty Bond
Ohio Casualty Insurance Company - Policy No. 5057390
\$100,000 Limit
Effective July 1, 2013 to July 1, 2014

Sandra Savory - Payroll
Employee Dishonesty Bond
Ohio Casualty Insurance Company - Policy No. 5057390
\$100,000 Limit
Effective July 1, 2013 to July 1, 2014

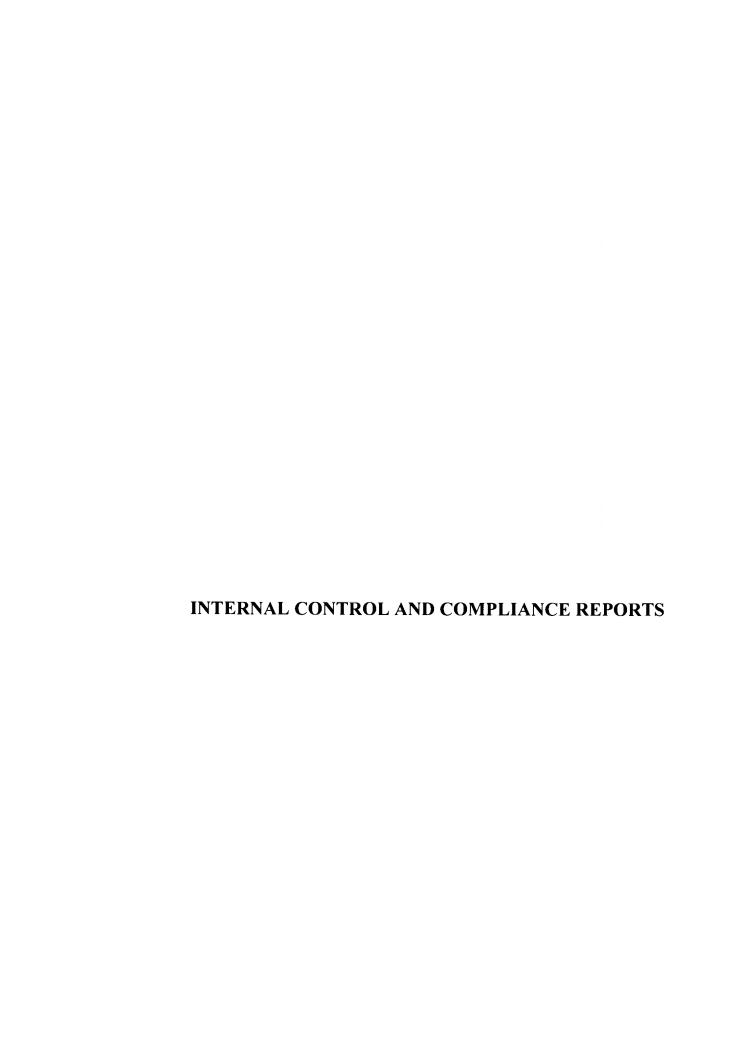
Vicki Biggs – Encumbrance Clerk
Employee Dishonesty Bond
Ohio Casualty Insurance Company - Policy No. 5057390
\$100,000 Limit
Effective July 1, 2013 to July 1, 2014

Anita Paul – Activity Fund Employee Dishonesty Bond Ohio Casualty Insurance Company - Policy No. 5057390 \$100,000 Limit Effective July 1, 2013 to July 1, 2014

-----Position Bonds-----

Personnel Clerk, Clerk of the Board, Minutes Clerk, Special Education Secretary, Federal Programs Secretary, Administration Office Receptionist, Site Principals, Assistant Principals, Secretaries, Transportation Director, Maintenance Director, Athletic Director, Child Nutrition Secretary,

Cafeteria Cashiers & Managers
Employee Dishonesty Bond
Dewart-Gumerson Insurance Agency - Policy No. 18308367
\$2,000 Limit
Effective September 25, 2013 to September 25, 2014



#### PUTNAM& COMPANY, PLLC

CERTIFIED PUBLIC ACCOUNTANTS 169 S.E. 32<sup>ND</sup> EDMOND, OKLAHOMA 73013 (405)348-3800 Fax(405)348-3846

Independent Auditor's Report on Internal Control Over Financial Reporting and on Compliance and Other Matters Based on an Audit of Financial Statements Performed in Accordance with *Government Auditing Standards* 

February 18, 2015

The Honorable Board of Education Guthrie School District No. 1 Logan County, Oklahoma

We have audited in accordance with auditing standards generally accepted in the United States of America and the standards applicable to financial audits contained in Government Auditing Standards, issued by the Comptroller General of the United States, the accompanying fund type and account group financial statements-regulatory basis within the combined financial statement of Guthrie School District No. 1, Logan County, Oklahoma as listed in the Table of Contents, as of and for the year ended June 30, 2014, and the related notes to the financial statements, which collectively comprise the District's financial statements, and have issued our report thereon dated February 18, 2015, which was adverse with respect to the presentation of the financial statements in conformity with accounting principles generally accepted in United States because the presentation followed the regulatory basis of accounting for Oklahoma school districts and did not conform to the presentation requirements of the Governmental Accounting Standards Board. However, our report was unqualified with respect to the presentation of financial statements on the regulatory basis of accounting authorized by the Oklahoma State Board of Education.

#### **Internal Control Over Financial Reporting**

In planning and performing our audit of the financial statements, we considered the District's internal control over financial reporting (internal control) to determine the audit procedures that are appropriate in the circumstances for the purpose of expressing our opinions on the financial statements, but not for the purpose of expressing an opinion on the effectiveness of District's internal control. Accordingly, we do not express an opinion on the effectiveness of the District's internal control.

A deficiency in internal control exists when the design or operation of a control does not allow management or employees, in the normal course of performing their assigned functions, to prevent or detect and correct misstatements on a timely basis. A material weakness is a deficiency, or combination of deficiencies, in internal control, such that there is a reasonable possibility that a material misstatement of the entity's financial statements will not be prevented, or detected and corrected on a timely basis. A significant deficiency is a deficiency, or a combination of deficiencies, in internal control that is less severe than a material weakness, yet important enough to merit attention by those charged with governance.

Our consideration of internal control was for the limited purpose described in the first paragraph of this section and was not designed to identify all deficiencies in internal control that might be material weaknesses or, significant deficiencies. Given these limitations, during our audit we did not identify any deficiencies in internal control that we consider to be material weaknesses. However, material weaknesses may exist that have not been identified.

#### **Compliance and Other Matters**

As part of obtaining reasonable assurance about whether the District's financial statements are free of material misstatement; we performed tests of its compliance with certain provisions of laws, regulations, contracts, and grant agreements, compliance with which could have a direct and material effect on the determination of financial statements amounts. However, providing an opinion on compliance with those provisions was not an objective of our audit, and accordingly, we do not express such an opinion. The results of our tests disclosed no instances of noncompliance or other matters that are required to be reported under Government Auditing Standards.

#### Purpose of this Report

The purpose of this report is solely to describe the scope of our testing of internal control and compliance and the results of that testing, and not to provide an opinion on the effectiveness of the entity's internal control or on compliance. This report is an integral part of an audit performed in accordance with Government Auditing Standards in considering the entity's internal control and compliance. Accordingly, this communication is not suitable for any other purpose.

Putnam & Company, PLLC

Outnam & Company

### PUTNAM & COMPANY, PLLC Certified Public Accountants

169 E. 32<sup>ND</sup>
EDMOND, OKLAHOMA 73013
(405) 348-3800
Fax (405) 348-3846

Independent Auditor's Report on Compliance for Each Major Program and on Internal Controls over Compliance In Accordance with Office of Management and Budget Circular A-133

February 18, 2015

The Honorable Board of Education Guthrie School District No. 1 Logan County, Oklahoma

#### Report on Compliance for Each Major Federal Program

We have audited Guthrie School District No. 1, Logan County, Oklahoma, compliance with the types of compliance requirements described in the OMB Circular A-133 compliance Supplement that could have a direct material effect on each of the District's major federal programs for the year ended June 30, 2014. The District's major federal programs are identified in the summary of auditor's results section of the accompanying schedule of findings and questioned costs.

#### Management's Responsibility

Management is responsible for compliance with the requirements of laws, regulations, contracts, and grants applicable to its federal programs.

#### Auditor's Responsibility

Our responsibility is to express an opinion on compliance for each of the district's major federal programs based on our audit of the types of compliance requirements referred to above.

We conducted our audit of compliance in accordance with auditing standards generally accepted in the United States of America; the standards applicable to financial audits contained in *Government Auditing Standards*, issued by the Comptroller General of the United States; and OMB Circular A-133, require that we plan and perform the audit to obtain reasonable assurance about whether noncompliance with the types of compliance requirements referred to above that could have a direct and material effect on a major federal program occurred. An audit includes examining, on a test basis, evidence about the District's compliance with those requirements and performing such other procedures as we considered necessary in the circumstances.

We believe that our audit provides a reasonable basis for our opinion on compliance for each major federal program. However, our audit does not provide a legal determination of the District's compliance.

#### Opinion on Each Major Federal Program

In our opinion, the District, complied, in all material respects with the types of compliance requirements referred to above that could have a direct and material effect on each of its major federal programs for the year ended June 30, 2014.

#### Report on Internal Control Over Compliance

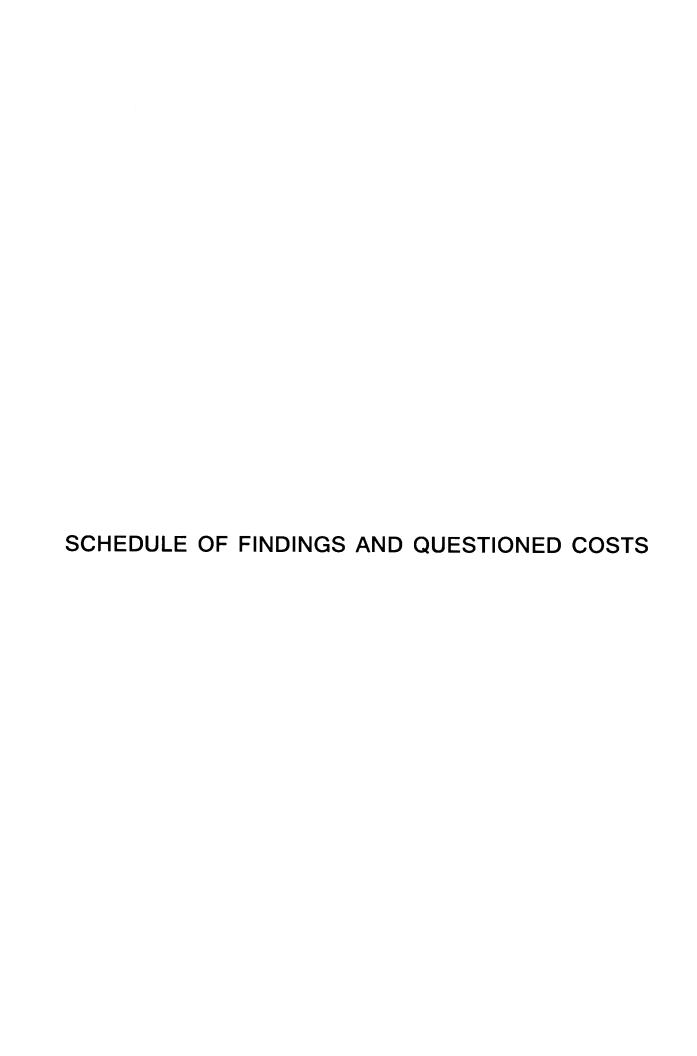
Management of the District, is responsible for establishing and maintaining effective internal control over compliance the types of compliance requirements referred to above. In planning and performing our audit, we considered the District's internal control over compliance with the types of requirements that could have a direct and material effect on a major federal program to determine the auditing procedures that are appropriate in the circumstances for the purpose of expressing an opinion on compliance for each major federal program and to test and report on internal control over compliance in accordance with OMB Circular A-133, but not for the purpose of expressing an opinion on the effectiveness of internal control over compliance. Accordingly, we do not express an opinion on the effectiveness of the District's internal control over compliance.

A deficiency in internal control over compliance exists when the design or operation of a control over compliance does not allow management or employees, in the normal course of performing their assigned functions, to prevent or detect noncompliance with a type of compliance requirement of a federal program on a timely basis. A material weakness in internal control over compliance is a deficiency, or combination of deficiencies, in internal control over compliance such that there is a reasonable possibility that material noncompliance with a type of compliance requirement of a federal program will not be prevented or detected and corrected on a timely basis. A significant deficiency in internal control over compliance is a deficiency, or a combination of deficiencies, in internal control over compliance with a type of compliance requirement of a federal program that is less severe than a material weakness in internal control over compliance, yet important enough to merit attention by those charged with governance.

Our consideration of the internal control over compliance was for the limited purpose described in the first paragraph of this section and was not designed to identify all deficiencies in internal control over compliance that might be material weaknesses or significant deficiencies. We did not identify any deficiencies in internal control over compliance that we consider to be material weaknesses. However, material weaknesses may exist that have not been identified.

The purpose of this report on internal control over compliance is solely to describe the scope of our testing of internal control over compliance and the results of that testing based on the requirements of OMB Circular A-133. Accordingly, this report is not suitable for any other purpose.

Putnam & Company, PLLC



#### GUTHRIE SCHOOL DISTRICT NO. 1 LOGAN COUNTY, OKLAHOMA SCHEDULE OF FINDINGS AND QUESTIONED COSTS FOR THE YEAR ENDED JUNE 30, 2014

#### Section I – Summary of Auditors' Results

#### Financial Statements

Type of auditors' report issued:	Unqualified as to regula	atory basis presentation	, adverse with respect
to GAAP conformity.			_

to GAAP conformity.	
Internal control over financial reporting:  * Material weakness(es) identified?  * Significant Deficiency(ies) identified not considered to be material weakness(es)?	YesX NoYesX None Reported
Noncompliance material to financial stateme	ent noted? YesX_ No
Federal Awards	
Internal control over major programs:  * Material weakness(es) identified?  * Significant Deficiency(ies) identified not considered to be material weakness(es)?	YesX NoYesX None Reported
Type of auditors' report issued on compliant Major programs:	ce for Unqualified
Any audit findings disclosed that are require be reported in accordance with section 510 ( of OMB Circular A-133?	
Identification of major programs: <u>CFDA Number</u>	Name of Federal Program
84.010 84.027 84.173 10.555, 10.553, 10.550, 10.559	Title I IDEA Flowthrough IDEA Preschool Food Service
Dollar threshold used to distinguish between A and type B programs	s type \$300,000
Auditee qualified as low-risk auditee?	YesX No

#### GUTHRIE SCHOOL DISTRICT NO. 1 LOGAN COUNTY, OKLAHOMA SCHEDULE OF FINDINGS AND QUESTIONED COSTS FOR THE YEAR ENDED JUNE 30, 2014

Section II – Findings Relating to the Financial Statements

None

Section III - Findings and Questioned Costs for Federal Awards

N/A

Section IV – Status of Prior Year Audit Findings

None related to the financial statements or questioned costs for federal awards.

Section V - Management's Corrective Action Plan

N/A



#### Guthrie School District No. 1 Logan County, Oklahoma

#### Schedule of Accountants' Professional Liability Insurance Affidavit For the Year Ending June 30, 2014

STATE OF OKLAHOMA	)
	) ss
County of Oklahoma	)

utnam CAA

The undersigned auditing firm of lawful age, being first duly sworn on oath, says that said firm had in full force and effect Accountant's Professional Liability Insurance in Accordance with the "Oklahoma Public School Audit law" at the time of audit contract and during the entire audit engagement with Guthrie School District No. 1 for the audit year 2013-2014.

Putnam & Company, PLLC

Subscribed and sworn to before me on this 18<sup>th</sup> day of February, 2015. My commission expires on 4<sup>th</sup> day of June, 2015.

Notary Public / Commission No. 03003504



#### **PUTNAM & COMPANY, PLLC**

CERTIFIED PUBLIC ACCOUNTANTS 169 S.E. 32ND EDMOND, OKLAHOMA 73013 (405) 348-3800 fax (405) 348-3846

February 18, 2015

The Honorable Board of Education Guthrie School District No. 1 Logan County, Oklahoma

We have audited financial statements of Guthrie School District No. 1, Logan County, Oklahoma, as of and for the year ended June 30, 2014, as listed in the table of contents, and have issued our report thereon dated February 18, 2015. As a part of our audit, we made a study and evaluation of the District's system of internal accounting control to the extent we considered necessary solely to determine the nature, timing and extent of our auditing procedures. Our study and evaluation was more limited than would be necessary to express an opinion on the system of internal accounting control taken as a whole, and we do not express such an opinion.

However, during our audit we became aware of some matters that, while not involving material weaknesses in internal accounting control, are opportunities for strengthening internal controls and operating efficiency. The memorandum that accompanies this letter summarizes our comments and suggestions regarding those matters. This letter does not affect our report dated February 18, 2015 on the financial statements of Guthrie School District No. 1.

We will review the status of these comments during our next audit engagement. We would be pleased to discuss these comments in further detail at your convenience, to perform any additional study of these matters or to assist you in implementing the recommendations.

We also wish to express our appreciation of the courteous attention and cooperation which we received from staff members during our engagement.

Sincerely,

Jerry W. Putnam

#### GUTHRIE SCHOOL DISTRICT NO. 1 LOGAN COUNTY, OKLAHOMA MANAGEMENT LETTER COMMENTS FOR THE YEAR ENDED JUNE 30, 2014

#### PRIOR YEAR'S COMMENTS AND RECOMMENDATIONS

The prior year's comments have been addressed and resolved.

#### **CURRENT YEAR'S COMMENTS AND RECOMMENDATIONS**

We reviewed expenditures from the District's General Fund, Building Fund, Child Nutrition Fund, Gift Fund, School Age Care Fund, and Insurance Fund, and we found the supporting documentation to be very good. However, we noted the following during our review:

<u>Finding</u>	No. of Instances
Invoice Date Before P.O. Date	4
Paid Sales Tax	2
Inaccurate Math	2
Did Not Sign for Goods/Services	1
Purchase Order Not Signed as Approved	11

#### REVIEW OF ACTIVITY FUND TRANSACTIONS

During our review of the Activity Fund transactions we noted that the transactions were well documented. However, we noted that the purchase orders were not signed as approved. We recommend that all purchase orders be signed as approved.

#### **DISTRICT'S RESPONSE TO AUDIT COMMENTS/CORRECTIVE ACTION PLAN**

The District is generally in agreement with the finding and recommendations above and will review current procedures in order to implement necessary changes.