ANNUAL FINANCIAL REPORT INDEPENDENT SCHOOL DISTRICT NO. 2 CATOOSA PUBLIC SCHOOL DISTRICT ROGERS COUNTY, OKLAHOMA JULY 1, 2013 TO JUNE 30, 2014

CATOOSA PUBLIC SCHOOLS INDEPENDENT SCHOOL DISTRICT NO. 2 ROGERS, COUNTY JUNE 30, 2014

TABLE OF CONTENTS

INDEPENDENT AUDITOR'S REPORT

COMBINED FINANCIAL STATEMENTS

Combined Statement of Assets, Liabilities, and Equity – Regulatory Basis All Fund Types and Account Groups

Combined Statement of Revenues Collected, Expenditures, and Changes in Fund Balances – Regulatory Basis – All Governmental Fund Types

Combined Statement of Revenues, Expenditures and Changes in Fund Balances –
Budget and Actual – Regulatory Basis – Budgeted Governmental Fund Types
Notes to Combined Financial Statements

OTHER SUPPLEMENTARY INFORMATION

Combining Statements of Assets, Liabilities, and Fund Balances – Regulatory Basis—All Special Revenue Funds

Combining Statements of Revenues Collected, Expenditures, and Changes in FundBalances – Regulatory Basis – All Special Revenue Funds

Combining Statement of Revenues, Expenditures, and Changes in Fund Balances-Budget and Actual – Regulatory Basis – All Special Revenue Funds

Combining Statements of Assets, Liabilities, and Fund Balances – Regulatory Basis—All Capital Project Funds

Combining Statements of Revenues Collected, Expenditures, and Changes in FundBalances – Regulatory Basis – All Capital Project Funds

Combining Statements of Assets, Liabilities, and Fund Balances – Regulatory Basis—Trust and Agency Funds

Combining Statements of Revenues Collected, Expenditures, and Changes in FundBalances – Regulatory Basis – Trust and Agency Funds

Combining Statement of Changes in Cash Balances – Regulatory Basis – Activity Funds

Supporting Schedules

Schedule of Federal Financial Assistance Statutory, Fidelity, and Honesty Bonds

INTERNAL CONTROL AND COMPLIANCE REPORTS

Report on the Internal Control and Compliance over Financial Reporting in Accordancewith Government Auditing Standards

Single Audit Report on Internal Control and Compliance over Major Federal Programs

SCHEDULE OF FINDINGS AND QUESTIONED COSTS

ACCOUNTANTS' PROFESSIONAL LIABILITY INSURANCE AFFIDAVIT

MANAGEMENT LETTER/LETTER OF COMMENTS AND MANAGEMENT'S RESPONSE

CATOOSA PUBLIC SCHOOLS INDEPENDENT SCHOOL DISTRICT NO. 2 ROGERS, COUNTY JULY 1, 2013 TO JUNE 30, 2014

SCHOOL DISTRICT BOARD MEMBERS

Robin Hughes
Bruce Johnson
Dean Miller
Amy Shouse
Jimmy Keeter
Robin Hughes (July 1, 2013 to February 18, 2014)
Robert West (February 18, 2014 to June 30, 2014)

SUPERINTENDENT OF SCHOOL DISTRICT

Rick Kibbe

CLERK OF THE BOARD

Amy Shouse

SCHOOL DISTRICT TREASURER

Wendy Ache

PUTNAM& COMPANY, PLLC

CERTIFIED PUBLIC ACCOUNTANTS
169 S.E. 32ND
EDMOND, OKLAHOMA 73013
(405) 348-3800
Fax (405) 348-3846

INDEPENDENT AUDITOR'S REPORT

January 7, 2015

The Honorable Board of Education Catoosa School District No. 2 Rogers County, Oklahoma

Report on the Financial Statements

We have audited the accompanying combined fund type and account group financial statements-regulatory basis of Catoosa School District No. 2, Rogers County, Oklahoma, as of and for the year ended June 30, 2014, as listed in the table of contents.

Management's Responsibility for the Financial Statements

Management is responsible for the preparation and fair presentation of these financial statements in accordance with financial reporting provisions of the Oklahoma State Department of Education. Management is also responsible for the design, implementation, and maintenance of internal control relevant to the preparation and fair presentation of financial statements that are free from material misstatement, whether due to fraud or error.

Auditor's Responsibility

Our responsibility is to express an opinion on these financial statements based on our audit. We conducted our audit in accordance with auditing standards generally accepted in the United States of America. Those standards require that we plan and perform the audit to obtain reasonable assurance about whether the financial statements are free of material misstatement.

An audit involves performing procedures to obtain audit evidence about the amounts and disclosures in the financial statements. The procedures selected depend on the auditor's judgment, including the assessment of the risks of material misstatement of the financial statements, whether due to fraud or error. In making those risk assessments, the auditor considers internal control relevant to the entity's preparation and fair presentation of the financial statements in order to design audit procedures that are appropriate in the circumstances, but not for the purpose of expressing an opinion on the effectiveness of the entity's internal control. Accordingly, we express no such opinion. An Audit also includes evaluating the appropriateness of accounting policies used and the reasonableness of significant accounting estimates made by management, as well as evaluating their overall presentation of the financial statements.

We believe that the audit evidence we have obtained is sufficient and appropriate to provide a basis for our audit opinion.

Basis for Adverse Opinion on U.S. Generally Accepted Accounting Principles

As discussed in Note 1, these financial statements were prepared by the District, on the basis of the financial reporting provisions of the Oklahoma State Department of Education, which is a basis of accounting other than accounting principles generally accepted in the United States of America, to comply with the requirements of the Oklahoma State Department of Education. The effects on the financial statements of the variances between the regulatory basis of accounting described in Note 1 and accounting principles generally accepted in the United States of America, although not reasonable determined, are presumed to be material.

Adverse Opinion of U.S. Generally Accepted Accounting Principles

In our opinion, because the significance of the matter discussed in the "Basis for Adverse Opinion on U.S. Generally Accepted Accounting Principles" paragraph, the financial statements referred to in the first paragraph do not present fairly, in accordance with accounting principles generally accepted in the United States of America, the financial position of the District as of June 30, 2014, the changes in its financial position, or, where applicable, its cash flows for the year then ended.

Basis for Qualified Opinion on Regulatory Basis of Accounting

In our opinion, except for the effects of the matters described in the "Basis for Qualified Opinion on Regulatory Basis of Accounting" paragraph, the financial statements referred to in the first paragraph present fairly, in all material respects, the assets, liabilities and fund balance arising from regulatory basis transactions of each fund type and account group of the District, as of June 30, 2014, and the revenues collected and expenditures paid and encumbered for the year then ended on the regulatory basis of accounting described in Note 1.

Other Matters

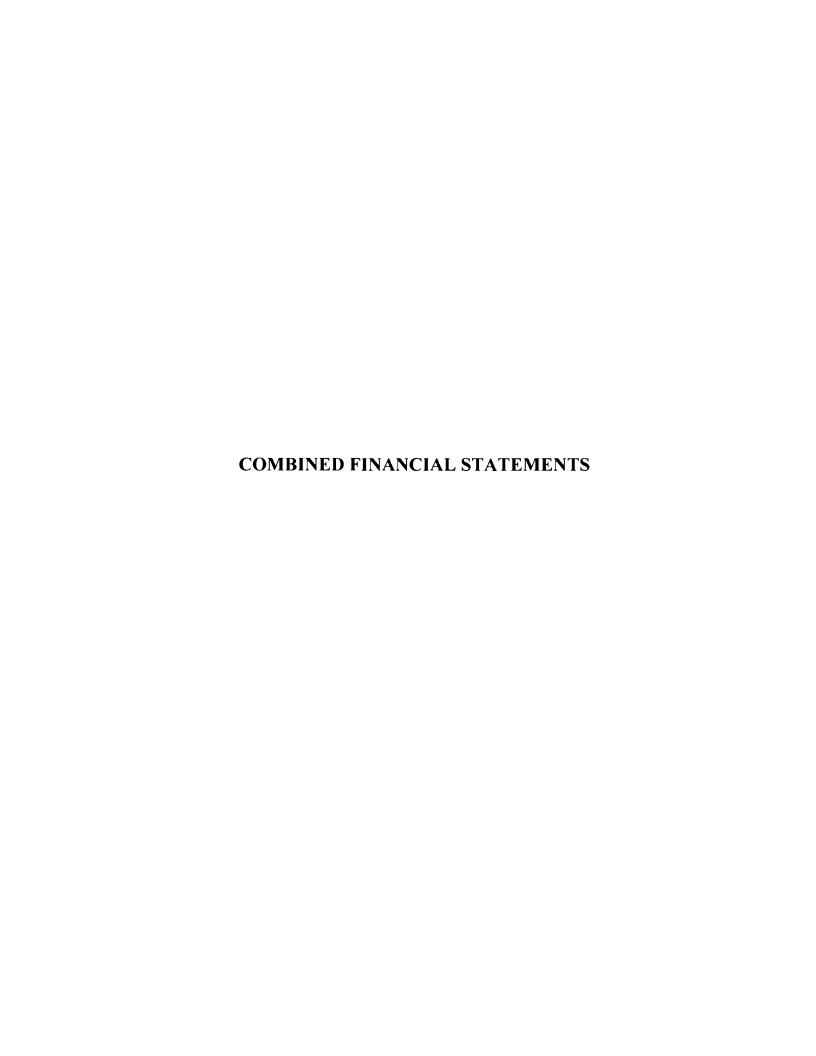
Our audit was conducted for the purpose of forming opinions on the financial statements that collectively comprise the District's basic financial statements. The combining statements—regulatory basis, are presented for purposes of additional analysis and are not a required part of the basic financial statements. The schedule of expenditures of federal awards is presented for purposes of additional analysis as required by the U.S. Office of Management and Budget Circular A-133, Audits of States, Local Governments, and Non-Profit Organizations, and is also not required part of the basic financial statements.

The combining statements – regulatory basis and the schedule of expenditures of federal awards are the responsibility of the management and were derived from and relate directly to the underlying accounting and other records used to prepare the basic financial statements. Such information has been subjected to the auditing procedures applied in the audit of the basic financial statements and certain additional procedures, including comparing and reconciling such information directly to the underlying accounting and other records used to prepare the basic financial statements or to the basic financial statements themselves, and the other additional procedures in accordance with auditing standards generally accepted in the United States of America. In our opinion, the combined statements – regulatory basis and the schedule of expenditures of federal awards are fairly stated in all material respects in relation to the basic financial statements as a whole.

Other Reporting Required by Government Auditing Standards

In accordance with Government Auditing Standards, we have also issued our report dated January 7. 2015, on our consideration of the District's internal control over financial reporting an on our tests of its compliance with certain provisions of laws, regulations, contracts and grant agreements and to other matters. The purpose of that report is to describe the scope of our testing of internal control over financial reporting and compliance and the results of that testing, and not to provide an opinion on the internal control over financial reporting or on compliance. That report is an integral part of an audit performed in accordance with Government Auditing Standards In considering the District's internal control over financial reporting and compliance.

Putnam & Company, PLLC



CATOOSA SCHOOL DISTRICT NO. 2 ROGERS COUNTY, OKLAHOMA COMBINED STATEMENT OF ASSETS AND LIABILITIES (ALL FUND TYPES AND ACCOUNT GROUPS) - REGULATORY BASIS JUNE 30, 2014

		Governmental	Fund Types		Fiduciary Fund Types	Account Group	Totals
	General	Special Revenue	Debt Service	Capital Projects Fund	Trust and Agency	General Long-Term Debt	(Memorandum Only)
ASSETS Cash and Cash Equivalents Amount available in Debt Service Fund Amount to be provided for retirement	\$1,462,891	626,225	3,251,879	31,454	434,292	118,532	5,806,741 118,532
of General Long-Term Debt						6,515,219	6,515,219
Total Assets	\$1,462,891	626,225	3,251,879	31,454	434,292	6,633,751	12,440,492
<u>LIABILITIES</u> Warrants Payable General Obligation Bonds Payable Interest Payable on Bonds	\$301,284	49,996	3,048,000 85,347		2,685	6,527,000 106,751	353,965 9,575,000 192,098
Total Liabilities	301,284	49,996	3,133,347	0	2,685	6,633,751	10,121,063
FUND EQUITY Fund Balances: Reserved for Encumbrances	23,314	22,629	440.500	5,880			51,823
Designated for Debt Service Designated for Student Activities Designated for Capital Projects			118,532	25,574	421,985		118,532 421,985 25,574
Fund Balance Total Fund Balance	1,138,293 1,161,607	553,600 576,229	118,532	31,454	9,622 431,607	0	1,701,515 2,319,429
Total Liabilities and Fund Equity	\$1,462,891	626,225	3,251,879	31,454	434,292	6,633,751	12,440,492

CATOOSA SCHOOL DISTRICT NO. 2 ROGERS COUNTY, OKLAHOMA

COMBINED STATEMENT OF REVENUES, EXPENDITURES, AND CHANGES IN FUND BALANCE ALL GOVERNMENTAL FUND TYPES AND SIMILAR TRUST FUNDS - REGULATORY BASIS FOR THE YEAR ENDED JUNE 30, 2014

		Fiducuary Fund Types	Totals			
DEVENUES.	General	Special Revenue	Debt Service	Capital Projects	Trust and Agency	(Memorandum Only)
REVENUES: Local Sources	\$5,877,004	1,094,542	3.038,410		720,512	10,730,468
Intermediate Sources	\$5,677,00 4 502,720	1,094,542	3,030,410		720,512	502,720
State Sources	5,997,581	85,396	930			6,083,907
Federal Sources	1,150,596	649,315	930			1,799,911
r cacrar obdities	1,100,000	040,010				1,700,011
Total Revenues	13,527,901	1,829,253	3,039,340	0	720,512	19,117,006
EXPENDITURES:						
Instruction	8,550,722					8,550,722
Support Services	5,215,547	1,031,135		47,003		6,293,685
Non-Instructional Services	24	831,099			703,576	1,534,699
Facilities Acquisition & Construction Services				72,949		72,949
Other Outlays	6,304	1,877				8,181
Repayments	878					878
Bank Charges	117					117
DEBT SERVICE						
Bonds Paid			3,074,000			3,074,000
Coupons Paid			152,857			152,857
Total Expenditures	13,773,592	1,864,111	3,226,857	119,952	703,576	19,688,088
Revenues Over (Under) Expenditures	(245,691)	(34,858)	(187,517)	(119,952)	16,936	(571,082)
OTHER FINANCING SOURCES (USES):						
Transfer to Fiscal Agent				-2,898,450		-2,898,450
Return of Assets	35,827	2,027				37,854
Estopped Warrants	489	96				585
Deobligation of Prior Year Funds	18,363	31,951				50,314
Total Other Financing Sources (Uses)	54,679	34,074	0	-2,898,450	0	-2,809,697
Revenue and Other Sources Over (Under)						
Expenditures and Other Uses	(191,012)	(784)	(187,517)	(3,018,402)	16,936_	(3,380,779)
Fund Balance, Beginning of Year	1,329,305	554,384	306,049	3,043,976	414,671	5,648,385
Fund Balance, End of Year	\$1,138,293	553,600	118,532	25,574	431,607	2,267,606


CATOOSA SCHOOL DISTRICT NO. 2 ROGERS COUNTY, OKLAHOMA

COMBINED STATEMENT OF REVENUES, EXPENDITURES, AND CHANGES IN FUND BALANCE

BUDGET AND ACTUAL - REGULATORY BASIS

GENERAL FUND AND BUDGETED SPECIAL REVENUE FUNDS FOR THE YEAR ENDED JUNE 30, 2014

	General Fund				Special Revenue Funds			
	_			Variance				Variance
	Original	Final		Favorable	Original	Final		Favorable
DEVENUE O	Budget	Budget	Actual	(Unfavorable)	Budget	Budget	Actual	(Unfavorable)
REVENUES:	PE 407 405	E 407 40E	E 077 004	670 500	005.075	000 074	4 004 540	000 007
Local Sources Intermediate Sources	\$5,197,405	5,197,405	5,877,004	679,599	865,875	986,974	1,094,542	228,667
	458,100	458,100	502,720	44,620	00.005	00.005	05.000	47.004
State Sources	5,538,776	5,781,154	5,997,581	458,805	68,395	68,395	85,396	17,001
Federal Sources	1,109,639_	1,369,890_	1,150,596	40,957	635,000	635,000	649,315	14,315_
Total Revenues	12,303,920_	12,806,549_	13,527,901	1,223,981	1,569,270_	1,690,369	1,829,253	259,983
EXPENDITURES :								
Instruction	8.410.915	8,913,544	8,550,722	(139,807)				0
Support Services	5,215,104	5,215,104	5,215,547	(443)	1,061,169	1.182.268	1.031.135	30.034
Non-Instructional Services	24	24	24	0	1,060,608	1,060,608	831,099	229,509
Other Outlays	6,304	6,304	6.304	0	1,877	1,877	1,877	0
Repayments	878	878	878	0	.,0	.,	1,077	o O
Bank Charges			117	(117)				Õ
Dank Gharges								
Total Expenditures	13,633,225	14,135,854	13,773,592	(140,367)	2,123,654	2,244,753	1,864,111	259,543
Revenues Over (Under) Expenditures	(1,329,305)	(1,329,305)	(245,691)	1,083,614	(554,384)	(554,384)	(34,858)	519,526
OTHER FINANCING SOURCES (USES):								
Return of Assets			35.827	35.827			2,027	2,027
Estopped Warrants			489	489			2,027 96	2,027 96
Deobligation of Prior Year Funds			18,363	18,363			31,951	31,951
Deobligation of Frior Teal Funds			10,303	10,303_			31,931	31,931
Total Other Financing Sources (Uses)	0	0	54,679	54,679	0	0	34,074	34,074
Revenue and Other Sources Over								
(Under) Expenditures and Other Uses	(1,329,305)	(1,329,305)	(191,012)	1,138,293	(554,384)	(554,384)	(784)	553,600
(Gilder) Experientales and exist deser	(1,020,000)	(1,525,555)	(101,012)	.,.00,200	(001,001)	(001,001)	(, 0 ,)	000,000
Fund Balance, Beginning of Year	1,329,305_	1,329,305_	1,329,305	0	554,384	554,384	554,384	0
Fund Balance, End of Year	\$0_	0	1,138,293	1,138,293_	0_	0	553,600	553,600



1. SUMMARY OF SIGNIFICANT ACCOUNTING POLICIES

The basic financial statements of the Catoosa Public Schools Independent District No. 2, Rogers County, Oklahoma (the "District") have been prepared in conformity with an other comprehensive basis of accounting as prescribed by the Oklahoma State Department of Education. The more significant of the District's accounting policies are described below.

A. Reporting Entity

The District is a corporate body for public purposes created under Title 70 of the Oklahoma statutes and accordingly is a separate entity for operating and financial reporting purposes.

The District is part of the public school system of Oklahoma under the general direction and control of the State Board of Education and is financially dependent on State of Oklahoma support. The general operating authority for the public school system is the Oklahoma School Code contained in Title 70, Oklahoma Statutes.

The governing body of the District is the Board of Education composed of elected members. The appointed superintendent is the executive officer of the District.

In evaluating how to define the district, for financial reporting purposes, management has considered all potential component units. The decision to include a potential component unit in the reporting entity was made by applying the criteria established by the Governmental Accounting Standards Board (GASB). The basic, but not the only, criterion for including a potential component unit within the reporting entity is the governing body's ability to exercise oversight responsibility. The most significant manifestation of this ability is financial interdependency. Other manifestations of the ability to exercise oversight responsibility include, but are not limited to, the selection of governing authority, the designation of management, the ability to significantly influence operations, and accountability for fiscal matters.

A second criterion used in evaluating potential component units is the scope of public service. Application of this criterion involves considering whether the activity benefits the District and/or its citizens, or whether the activity is conducted within the geographic boundaries of the District and is generally available to its patrons.

A third criterion used to evaluate potential component units for inclusion or exclusion from the reporting entity is the existence of special financing relationships, regardless of whether the District is able to exercise oversight responsibilities.

Based upon the application of these criteria, there are no potential component units included in the District's reporting entity.

B. Fund Accounting and Description of Funds

The District uses funds and account groups to report on its financial position and the results of its operations. Fund accounting is designed to demonstrate legal compliance and to aid financial management by segregating transactions related to certain district functions or activities.

B. Fund Accounting and Description of Funds – (continued)

A fund is a separate accounting entity with a self-balancing set of accounts. An account group, on the other hand, is a financial reporting device designed to provide accountability for certain assets and liabilities that are not recorded in the funds because they do not directly affect net expendable available financial resources.

Funds are classified into three categories: governmental, proprietary and fiduciary. Each category, in turn, is divided into separate "fund types."

Governmental Fund Types

Governmental funds are used to account for all or most of a government's general activities, including the collection and disbursement of earmarked monies (special revenue funds), the acquisition or construction of general fixed assets (capital projects funds), and the servicing of general long-term debt (debt service funds).

General Fund – The general fund is used to account for all financial transactions, except those required to be accounted for in another fund. Major revenue sources include state and local property taxes and state funding under the Foundation and Salary Incentive Aid program. Expenditures include all costs associated with the daily operations of the schools except for programs funded for building repairs and maintenance, school construction and debt service on bonds and other long-term debt. The general fund includes federal and state restricted monies that must be expended for specific programs.

<u>Special Revenue Fund</u> – The special revenue fund is the District's Building Fund. The Building Fund consists of monies derived from property taxes levied for the purpose of erecting, remodeling, or repairing buildings and for purchasing furniture and equipment.

The Child Nutrition Fund derives monies from State, Federal and local sources.

<u>Debt Service Fund</u> – The debt service fund is the District's Sinking Fund and is used to account for the accumulation of financial resources for the payment of general long-term debt principal, interest and related costs. The primary revenue sources are local property taxes levied specifically for debt service and interest earnings from temporary investments.

<u>Capital Projects Fund</u> – The capital projects fund is the District's Bond Fund and is used to account for the proceeds of bond sales to be used exclusively for acquiring school sites, constructing and equipping new school facilities, renovating existing facilities, and acquiring transportation equipment.

Fiduciary Fund Types

Fiduciary funds are used to account for assets held on behalf of outside parties, including other governments, or on behalf of other funds within the District. When these assets are held under the terms of a trust agreement, trust funds are used for their accounting and reporting. Agency funds generally are used to account for assets that the District holds on behalf of others as their agent and do not involve measurement of results of operations.

<u>Agency Fund</u> – The Agency fund is the School Activities fund, which is used to account for monies, collected principally through fundraising efforts of the students and District-sponsored groups. The administration is responsible, under the authority of the Board, of collecting, disbursing and accounting for these activity funds.

Account Groups

Account groups are not funds and consist of a self-balancing set of accounts used only to establish accounting control over long-term debt and general fixed assets not accounted for in proprietary funds.

General Long-Term Debt Account Group – This account group was established to account for all long-term debt of the District, which is offset by the amount available in the debt service fund and the amount to be provided in future years to complete retirement of the debt principal. It is also used to account for liabilities for compensated absences and early retirement incentives, which are to be paid from funds provided in future years.

General Fixed Asset Account Group – This account group is used to account for property, plant, and equipment of the school district. The District does not have the information necessary to include this group in its combined financial statements.

Memorandum Only - Total Column - The total column on the general purpose financial statements is captioned "memorandum only" to indicate that it is presented only to facilitate financial analysis. Data in this column does not present financial position, results of operations or cash flows in conformity with generally accepted accounting principles. Neither is such data comparable to a consolidation. Interfund eliminations have not been made in the aggregation of this data.

C. Basis of Accounting and Presentation

The District prepares its financial statements in a presentation format that is prescribed by the Oklahoma State Department of Education. This format is essentially the generally accepted form of presentation used by state and local governments prior to the effective date of GASB Statement No. 34, Basic Financial Statements-Management's Discussion and Analysis-for State and Local Governments. This format significantly differs from that required by GASB 34.

The basic financial statements are essentially prepared on a basis of cash receipts and disbursements modified as required by the regulations of the Oklahoma State Department of Education (OSDE) as follows:

- Encumbrances represented by purchase orders, contracts, and other commitments for the expenditure of monies and are recorded as expenditures when approved.
- Investments and inventories are recorded as assets when purchased.
- Capital assets in proprietary funds are recorded when acquired and depreciated over their useful lives.
- Warrants payable are recorded as liabilities when issued.
- Long-term debt is recorded when incurred.
- Accrued compensated absences are recorded as an expenditure and liability when the obligation is incurred.

C. Basis of Accounting and Presentation – (continued)

This regulatory basis of accounting differs from accounting principles generally accepted in the United States of America, which require revenues to be recognized when they become available and measurable, or when they are earned, and expenditures or expenses to be recognized when the related liabilities are incurred for governmental fund types; and, when revenues are earned and liabilities are incurred for proprietary fund types and trust funds.

D. Budgets and Budgetary Accounting

The District is required by state law to prepare an annual budget. A preliminary budget must be submitted to the Board of Education by December 31 for the fiscal year beginning the following July 1. If the preliminary budget requires an additional levy, the District must hold an election on the second Tuesday in February to approve the levy. If the preliminary budget does not require an additional levy, it becomes the legal budget. If an election is held and the taxes are approved, then the preliminary budget becomes the legal budget. If voters reject the additional taxes, the District must adopt a budget within the approved tax rate.

The District may upon approval by a majority of the electors of the District voting on the question make the ad valorem levy for emergency levy and local support levy permanent. Under current Oklahoma Statutes, a formal budget is required for all funds except for trust and agency funds. Budgets are presented for all funds that include the originally approved budgeted appropriations for expenditures and final budgeted appropriations as adjusted for supplemental appropriations and approved transfers between budget categories.

E. Assets, Liabilities, and Fund Equity

<u>Cash and Cash Equivalents</u> – For purposes of the statement of cash flows, the District considers all cash on hand, demand deposits, and highly liquid investments, with an original maturity of three months or less when purchased, to be cash and cash equivalents.

<u>Investments</u> – Investments consist of direct obligations of the United States Government and Agencies with maturities greater than three months when purchased. All investments are recorded at cost, which approximates market value.

<u>Property Tax Revenues</u> – The district is authorized by state law to levy property taxes, which consist of ad valorem taxes on real and personal property within the district. The county assessor, upon receipt of the certification of tax levies from the County Excise Board, extends the tax levies on the tax roll for submission to the County Treasurer prior to October 1. The county treasurer must commence tax collection within fifteen days of receipt of the tax rolls. The first half of taxes are due prior to January 1. The second half is due prior to April 1.

If the first payment is not made timely, the entire tax becomes due and payable on January 2. Second half taxes become delinquent on April 1 of the year following the year of assessment. If not paid by the following October 1, the property is offered for sale for the amount of taxes due. The owner has two years to redeem the property by paying the taxes and penalty owed. If at the end of two years the owner has not done so, the purchaser is issued a deed to the property.

E. Assets, Liabilities, and Fund Equity – (continued)

<u>Inventories</u> – The value of consumable inventories at June 30, 2014 is not material to the basic financial statements.

<u>Capital Assets</u> – The accounting treatment over capital assets (property, plant, and equipment) depends on whether the assets are used in governmental fund-type operations or proprietary fund-type operations. Fixed assets used in governmental fund-type operations (general fixed assets) are recorded for as capital outlay expenditures of the governmental fund-type upon acquisition and are recorded as property, plant, and equipment in the General Fixed Asset Account Group. Fixed assets used in proprietary fund-type operations are accounted for as property, plant, and equipment within the proprietary fund itself.

All fixed assets are valued at historical cost, or estimated cost if actual is unavailable, except for donated fixed assets, which are recorded at their estimated fair value at the date of donation.

Depreciation and accumulated depreciation are not reported against general fixed assets.

<u>Compensated Absences</u> – Vested or accumulated vacation leave that is expected to be liquidated with expendable available financial resources is reported as an expenditure and a fund liability of the governmental fund that will pay it. There are no amounts of vested or accumulated vacation leave that are not expected to be liquidated with expendable available financial resources. Vested or accumulated vacation leave of proprietary funds is recorded as an expense and liability of those funds as the benefits accrue to employees.

No liability is recorded for nonvesting accumulating rights to receive sick pay benefits. Vested accumulated rights to receive sick pay benefits have been reported in the general long-term debt account group since none of the vested sick leave is expected to be liquidated with expendable available financial resources.

<u>Long-Term Debt</u> – Long-term debt is recognized as a liability of a governmental fund when due or when resources have been accumulated in the debt service fund for payment early in the following year. For other long-term obligations, only that portion expected to be financed from expendable available financial resources is reported as a fund liability of a governmental fund. The remaining portion of such obligations is reported in the general long-term debt account group. Long-term liabilities expected to be financed from proprietary fund operations are accounted for in those funds.

<u>Fund Balance</u> – Fund balance represents the cash and investments not encumbered by purchase order, legal contracts, and outstanding warrants.

F. Revenue, Expenses, and Expenditures

<u>State Revenues</u> – Revenues from state sources for current operations are primarily governed by the state aid formula under the provisions of Article XVIII, Title 70, Oklahoma Statutes. The State Board of Education administers the allocation of state aid funds to school districts based on information accumulated from the districts.

F. Revenue, Expenses, and Expenditures – (continued)

After review and verification of reports and supporting documentation, the State Department of Education may adjust subsequent fiscal period allocations of money for prior year errors disclosed by review. Normally, such adjustments are treated as reductions or additions of revenue of the year when the adjustment is made.

The District receives revenue from the state to administer certain categorical educational programs. State Board of Education rules require that revenue earmarked for these programs be expended only for the program for which the money is provided. These rules also require that the money not expended as of the close of the fiscal year be carried forward into the following year to be expended for the same categorical programs. The State Department of Education requires that categorical educational program revenues be accounted for in the general fund.

<u>Interfund Transactions</u> – Quasi-external transactions are accounted for as revenues, expenditures or expenses. Transactions that constitute reimbursements to a fund or expenditures/expenses initially made from it that are properly applicable to another fund are recorded as expenditure/expenses in the fund that is reimbursed. All other interfund transactions, except quasi-external transactions and reimbursements, are reported as transfers.

2. DEPOSIT AND INVESTMENT RISKS

Custodial Credit Risk - The District's policy as it relates to custodial credit risk is to secure its uninsured deposits with collateral, valued at no more than market value, at least at a level of 100 percent of the uninsured deposits and accrued interest thereon. The investment policy and state law also limits acceptable collateral to U.S. Treasury and agency securities and direct debt obligations of the state, municipalities, counties, and school districts in the state of Oklahoma, surety bonds, and letters of credit. As required by Federal 12 U.S.C.A., Section 1823(e), all financial institutions pledging collateral to the District must have a written collateral agreement approved by the board of directors or loan committee.

At June 30, 2014, the District was not exposed to custodial credit as defined above.

Investment Credit Risk – The District's investment policy limits investments to those allowed in state law applicable to school districts as follows:

- a. Direct obligations of the U.S. Government, its agencies and instrumentalities to which the full faith and credit of the U.S. Government is pledged, or obligations to the payment of which the full faith and credit of the State is pledged.
- b. Certificates of deposit or savings accounts that are either insured or secured with acceptable collateral with in-state financial institutions, and fully insured certificates of deposit or savings accounts in out-of-state financial institutions.

Investment Credit Risk (continued) - Investment credit risk is the risk that an issuer or other counterparty to an investment will not fulfill its obligations. The District has no formal policy limiting investments based on credit rating, but discloses any such credit risk associated with their investments. Unless there is information to the contrary, obligations of the U.S. government or obligations explicitly guaranteed by the U.S. government are not considered to have credit risk and do not require disclosure of credit quality.

Investment Interest Rate Risk – Interest rate risk is the risk that changes in interest rates will adversely affect the fair value of an investment. The District's investment policy limits investments to those with a short-term maturities, as a means of managing exposure to fair value losses arising from increasing interest rates. The District discloses it exposure to interest rate risk by disclosing the maturity dates of its various investments.

Concentration of Investment Credit Risk — Exposure to concentration of credit risk is considered to exist when investments in any one issuer represent a significant percent of total investments of the District (any over 5 percent are disclosed). Investments issued or explicitly guaranteed by the U.S. government and investments in mutual funds, external investment pools, and other pooled investments are excluded from this consideration. The District's investment policy requires diversification of investments.

At June 30, 2014, the District had no concentration of credit risk as defined above.

3. INTERFUND RECEIVABLES AND PAYABLES

There were no Interfund receivables or payables at June 30, 2014.

4. GENERAL LONG-TERM DEBT

State statutes prohibit the District from becoming indebted in an amount exceeding the revenue to be received for any fiscal year without approval by the District's voters. Bond issues have been approved by the voters and issued by the District for various capital improvements. These bonds are required to be fully paid serially within 25 years from the date of issue.

4. **GENERAL LONG-TERM DEBT** -(continued)

General long-term debt of the District consists of bonds payable, obligations for compensated absences, and capital leases. Debt service requirements for bonds are payable solely from fund balance and future revenues of the debt service fund.

The following is a summary of the long-term debt transactions of the District for the year ended June 30, 2014:

			Capital	
	Bonds	Compensated	Lease	
	<u>Payable</u>	<u>Absences</u>	Obligation	<u>Total</u>
Balance, July 1, 2013 Additions	\$11,515,000	\$	\$	\$ 11,515,000
Retirements	1,940,000			1 ,940,000
Balance, June 30, 2014	\$ 9,575,000	\$	\$	\$ 9,575,000

A brief description of the outstanding general obligation bond issues at June 30, 2014 is set forth below:

	Amount Outstanding
Independent School District No. 2 General Obligation Bonds, Series 2013, original issue \$2,930,000, interest rate of 0.55% to 0.75%, due in annual installments of \$730,000, final payment of \$740,000 due June 1, 2018.	\$2,930,000
Independent School District No. 2 General Obligation Bonds, Series 2012, original issue \$3,225,000, interest rate of 0.60% to 1.00%, due in An initial installment of \$765,000 and installments of \$820,000, final payment of \$820,000 due July 1, 2017.	3,225,000
Independent School District No. 2 General Obligation Bonds, Series 2010, original issue \$5,400,000, interest rate of 1.20% to 2.10%, due in An initial installment of \$975,000 and installments of \$1,475,000, final payment of \$1,475,000 due June 1, 2015.	2,950,000
Independent School District No. 2 General Obligation Bonds, Series 2010, original issue \$1,865,000, interest rate of 1.65% to 2.55%, due in annual installments of \$465,000, final payment of \$470,000 due June 1, 2015.	<u>470,000</u>

TOTAL <u>\$ 9.575,000</u>

4. **GENERAL LONG-TERM DEBT** (continued)

The annual debt service requirements for retirement of bond principal and payment of interest are as follows:

Year ending			
June 30,	Principle	Interest	Total
2015	\$3,440,000	\$101,675	\$3,541,675
2016	3,025,000	51,528	3,076,528
2017	1,550,000	25,145	1,575,145
2018	1,560,000	13,750	1,573,750
	\$ 9,575,000	\$192,098	\$ 9,767,098

Interest expense on general long-term debt incurred during the current year totaled \$152,857.

5. EMPLOYEE RETIREMENT SYSTEM

The Retirement System's financial statements are prepared in conformity with accounting principles generally accepted in the United States of America. The financial statements have also been prepared in compliance with the requirements of the Government Accounting Standards Board Statement No. 34.

The financial statements are prepared on the accrual basis of accounting, under which expenses are recorded when the liability is incurred, revenues are recorded in the accounting period they are earned and become measurable, and investment purchases and sales are recorded as of their trade dates. Member and employer contributions are recognized when due, pursuant to formal commitments. Benefits and refunds are recognized when due and payable.

The pension benefit obligation is a standardized disclosure measure of the present value of pension benefits. This pension valuation method reflects the present value of estimated pension benefits that will be paid in future years as a result of employee services performed to date and is adjusted for the effect of projected salary increases. Actuarial valuations arenot performed on individual school districts. The non-funded pension benefit obligation of the System, as determined as part of the latest actuarial valuation indicates a significant unfunded pension benefit obligation.

5. EMPLOYEE RETIREMENT SYSTEM - (continued)

Funding Policy

A participant with five years of creditable service may retire with a normal retirement allowance at the age of sixty-two (62) or with reduced benefits as early as age fifty-five (55). The normal retirement allowance paid monthly for life and then to beneficiaries, if certain options are exercised, equals two percent of the average of the highest three earning years of contributory service multiplied by the number of years of credited service. A participant leaving employment before attaining retirement age, but completing ten years of service, may elect to vest his/her accumulated contributions and defer receipt of a retirement annuity until a later date. When a participant dies in active service and has completed ten years of credited service, the beneficiary is entitled to a death benefit of \$18,000.00 and the participant's contributions plus interest. If the beneficiary is a surviving spouse, the surviving spouse may, in lieu of the death benefit elect to receive, subject to the surviving spousal options, the participant's retirement benefits accrued at the time of death. The contribution rates for the Districts, which are not actuarially determined, and its employees are established by statute and applied to the employee's earnings, plus employer-paid fringe benefits. Employers' contribution of applicable employee earnings was 9.5% for the year ended June 30, 2014.

Annual Pension Cost

		Total
	Contribution	Payroll
2014	\$ 838,590	\$ 8,567,494
2013	\$ 772,492	\$ 8,543,771
2012	\$ 808,147	\$ 8,511,294

6. CONTINGENCIES

Amounts received or receivable from grantor agencies are subject to audit and adjustment by grantor agencies. Any disallowed claims, including amounts already collected, may constitute a liability of the applicable funds. The amount, if any, of expenditures which may be disallowed by the grantor cannot be determined at this time, although the District expects such amounts, if any, to be immaterial.

7. RISK MANAGEMENT AND LITIGATION

The District is exposed to various risks of loss related to torts, theft of, damage to, and destruction of assets, errors and omissions, injuries to employees, employees' health and life, and natural disasters. The District manages these various risks of loss through the purchase of commercial insurance. Management believes such coverage is sufficient to preclude any significant uninsured losses to the District. Settled claims have not exceeded this insurance coverage in any of the past three fiscal years.

8. SUBSEQUENT EVENTS

Subsequent events have been evaluated through January 7, 2015, which is the date the financial statements were issued.



CATOOSA SCHOOL DISTRICT NO. 2 ROGERS COUNTY, OKLAHOMA COMBINING STATEMENT OF ASSETS AND LIABILITIES - REGULATORY BASIS SPECIAL REVENUE FUNDS JUNE 30, 2014

	BUILDING FUND	CHILD NUTRITION FUND	TOTALS (Memorandum Only)
<u>ASSETS</u>			
Cash and Cash Equivalents	\$296,376	329,849	626,225
Total Assets	\$296,376	329,849	626,225
LIABILITIES AND FUND EQUITY			
Liabilities: Warrants Outstanding	\$17,353	32,643	49,996
Total Liabilities	17,353	32,643	49,996
Fund Equity: Reserved for Encumbrances Fund Balance Total Fund Equity	19,314 259,709 279,023	3,315 293,891 297,206	22,629 553,600 576,229
Total Fund Equity Total Liabilities and Fund Equity	\$296,376	329,849	626,225

CATOOSA SCHOOL DISTRICT NO. 2 ROGERS COUNTY, OKLAHOMA COMBINING STATEMENT OF REVENUES, EXPENDITURES AND CHANGES IN FUND BALANCES - REGULATORY BASIS SPECIAL REVENUE FUNDS FOR THE YEAR ENDED JUNE 30, 2014

	BUILDING FUND	CHILD NUTRITION FUND	TOTALS (Memorandum Only)
Revenues: Local Sources State Sources Federal Sources	\$ 920,889 247	173,653 85,149 649,315	1,094,542 85,396 649,315
Total Revenues Collected	921,136	908,117	1,829,253_
Expenditures: Support Services Non-Instructional Services Other Outlays Total Expenditures	1,031,135 	831,099 1,877 832,976	1,031,135 831,099 1,877 1,864,111
Excess of Revenues Over Expenditures	(109,999)	75,141	(34,858)
Other Financing Sources (Uses): Return of Assets Estopped Warrants Deobligation of Prior Year Funds	85 30,829_	1,942 96 1,122	2,027 96 31,951
Total Other Financing Sources (Uses):	30,914	3,160	34,074
Excess of Revenues and Other Sources Over (Under) Expenditures and Other Uses	(79,085)	78,301	(784)
Fund Balance, Beginning of Year	338,794	215,590_	554,384
Fund Balance, End of Year	\$ 259,709	293,891	553,600

CATOOSA SCHOOL DISTRICT NO. 2 ROGERS COUNTY, OKLAHOMA

COMBINED STATEMENT OF REVENUES, EXPENDITURES, AND CHANGES IN FUND BALANCE BUDGET AND ACTUAL - BUDGETED SPECIAL REVENUE FUNDS - REGULATORY BASIS FOR THE YEAR ENDED JUNE 30, 2014

_	Building Fund				Child Nutrition Fund			
	Original Budget	Final Budget	Actual	Variance Favorable (Unfavorable)	Original/ Final Budget	Actual	Variance Favorable (Unfavorable)	
REVENUES: Local Sources State Sources Federal Sources	\$722,375	843,474	920,889 247	77,415 247 0	143,500 68,395 635,000	173,653 85,149 649,315	30,153 16,754 14,315	
Total Revenues	722,375	843,474	921,136	77,662	846,895	908,117	61,222	
EXPENDITURES : Support Services Operation of Non-Instructional Services Other Outlays	1,061,169	1,182,268	1,031,135	151,133 0 0	1,060,608 1,877	831,099 1,877	0 229,509 0	
Total Expenditures	1,061,169	1,182,268	1,031,135	151,133	1,062,485_	832,976	229,509	
Revenues Over (Under) Expenditures	(338,794)	(338,794)	(109,999)	228,795	(215,590)	75,141	290,731	
OTHER FINANCING SOURCES (USES): Return of Assets Estopped Warrant Deobligation of Prior Year Funds Total Other Financing Sources (Uses)	0	0	30,829 30,914	85 0 30,829 30,914		1,942 96 1,122 3,160	1,942 96 1,122 3,160	
Revenue and Other Sources Over (Under) Expenditures and Other Uses	(338,794)	(338,794)	(79,085)	259,709	(215,590)	78,301	293,891	
Fund Balance, Beginning of Year	338,794	338,794	338,794	0	215,590	215,590	0	
Fund Balance, End of Year	\$0	0	259,709	259,709	0	293,891	293,891	

CATOOSA SCHOOL DISTRICT NO. 2 ROGERS COUNTY, OKLAHOMA COMBINING STATEMENT OF ASSETS AND LIABILITIES - REGULATORY BASIS CAPITAL PROJECTS FUNDS JUNE 30, 2014

	BOND FUND #34	BOND FUND #35	BOND FUND #36	BOND FUND #37	TO T ALS (Memorandum Only)
<u>ASSETS</u>					
Cash and Cash Equivalents	\$3,981	50	25,574	1,849	31,454
Total Assets	3,981	50	25,574	1,849	31,454
LIABILITIES AND FUND EQUITY					
Liabilities: Warrants Outstanding	0				0
Total Liabilities	0	0	0	0	0
Fund Equity: Reserved for Encumbrances Fund Balance	3,981 0	50 0	25,574	1,849 0	5,880 25,574
Total Fund Equity	3,981	50	25,574	1,849	31,454
Total Liabilities and Fund Equity	\$3,981	50	25,574	1,849	31,454

CATOOSA SCHOOL DISTRICT NO. 2 ROGERS COUNTY, OKLAHOMA COMBINING STATEMENT OF REVENUES, EXPENDITURES AND CHANGES IN FUND BALANCES - REGULATORY BASIS CAPITAL PROJECTS FUNDS FOR THE YEAR ENDED JUNE 30, 2014

	BOND FUND #34	BOND FUND #35	BOND FUND #36	BOND FUND #37	TOTALS (Memorandum Only)
Revenues: Local Sources	\$0				0
Local Sources	<u> </u>				0
Total Revenues Collected	0	0	0	0	0
Expenditures:					
Support Services	32	2,983		43,988	47,003
Facilities Acquisition & Construction Services	72,949				72,949
Total Expenditures	72,981	2,983	0	43,988	119,952
Excess of Revenues Over Expenditures	(72,981)	(2,983)	0	(43,988)	(119,952)
Other Financing Sources (Uses):				(0.000.450)	(0.000.450)
Transfer to Fiscal Agent				(2,898,450)	(2,898,450)
Total Other Financing Sources (Uses):	0	0	0	(2,898,450)	(2,898,450)
Excess of Revenues and Other Sources Over					
(Under) Expenditures and Other Uses	(72,981)	(2,983)	0	(2,942,438)	(3,018,402)
Fund Balance, Beginning of Year	72,981	2,983	25,574	2,942,438	3,043,976
Fund Balance, End of Year	\$0	0	25,574	0	25,574
. and balando, End of Tour					

CATOOSA SCHOOL DISTRICT NO. 2 ROGERS COUNTY, OKLAHOMA COMBINING STATEMENT OF ASSETS AND LIABILITIES - REGULATORY BASIS TRUST AND AGENCY FUNDS JUNE 30, 2014

	GIFTS FUND	ACTIVITY FUND	TOTALS (Memorandum Only)
<u>ASSETS</u>			
Cash and Cash Equivalents	\$9,622	424,670	434,292
Total Assets	\$9,622	424,670	434,292
LIABILITIES AND FUND EQUITY			
Liabilities: Warrants Outstanding	\$0	2,685	2,685
Total Liabilities	\$0	2,685	2,685
Fund Equity:			0
Reserved for Encumbrances Fund Balance	9,622	421,985	431,607
Total Fund Equity	9,622	421,985	431,607
Total Liabilities and Fund Equity	\$9,622	424,670	434,292

CATOOSA SCHOOL DISTRICT NO. 2 ROGERS COUNTY, OKLAHOMA COMBINING STATEMENT OF REVENUES, EXPENDITURES AND CHANGES IN FUND BALANCES - REGULATORY BASIS TRUST AND AGENCY FUNDS FOR THE YEAR ENDED JUNE 30, 2014

	GIFTS FUND	ACTIVITY FUND	TOTALS (Memorandum Only)
Revenues:			
Local Sources	\$103	720,409	720,512
Total Revenues Collected	103	720,409	720,512
Expenditures:			
Non-Instructional Services	343	703,233	703,576
Total Expenditures	343	703,233	703,576
Excess of Revenues Over Expenditures	(240)	17,176	16,936
Other Financing Sources (Uses): Transfer Among Funds			0
Total Other Financing Sources (Uses):	0	0	0
Excess of Revenues and Other Sources Ove (Under) Expenditures and Other Uses	er (240)	17,176	16,936
Fund Balance, Beginning of Year	9,862	404,809	414,671
Fund Balance, End of Year	\$9,622	421,985	431,607

CATOOSA SCHOOL DISTRICT NO. 2 ROGERS COUNTY, OKLAHOMA COMBINING STATEMENT OF CHANGES IN ASSETS AND LIABILITIES REGULATORY BASIS - ACTIVITY FUND - CATOOSA PUBLIC SCHOOLS JULY 1, 2013 TO JUNE 30, 2014

	Balance 7/01/13	Damasita	Tanadana	Diahumand	Balance
		<u>Deposits</u>	<u>Transfers</u>	Disbursed	6/30/14
HS Football	\$219.15	4,351.51	12,999.00	17,195.33	374.33
HS Baseball	828.47	10.00	1,488.24	1,975.27	351.44
Scoreboard	88.24	0.00	(88.24)	0.00	0.00
HS Softball	2,535.58	0.00	1,550.00	3,517.43	568.15
HS Wrestling	12.06	2,406.62	4,518.00	6,026.63	910.05
HS Golf (Boys)	858.92	250.00	800.00	700.35	1,208.57
Cross Country (Boys)	46.23	1,252.50	400.00	1,165.00	533.73
HS Soccer (Boys)	827.09	2,196.00	500.00	1,885.11	1,637.98
Athletic Ticket Sales	22,263.93	121,920.18	(12,177.00)	107,001.40	25,005.71
HS Basketball (Boys)	2,234.80	2,631.00	6,770.00	8,736.45	2,899.35
HS Basketball (Girls)	5,405.90	818.44	6,590.00	6,870.58	5,943.76
Catoosa Hoops Club	552.57	10,302.31	(4,000.00)	6,470.82	384.06
HS Track (Boys)	6,776.53	8,818.88	2,550.00	11,330.74	6,814.67
HS Cheerleaders	558.37	0.00	300.00	769.26	89.11
MS Cheerleaders	800.03	5,784.83	0.00	5,849.94	734.92
GameView Television	0.00	3,062.51	500.00	3,210.42	352.09
Band	2,495.62	28,293.78	300.00	26,561.23	4,528.17
Linihan Marquee	4,628.84	0.00	0.00	0.00	4,628.84
Linihan Foundation	1,800.15	0.00	0.00	0.00	1,800.15
Tulsa Run	593.92	3,500.00	0.00	2,729.54	1,364.38
Catoosa Education Foundation	1,379.11	6,340.96	(899.88)	5,322.37	1,497.82
Admin - General Activity	379.50	(116.93)	0.00	104.99	157.58
HS Science	164.71	450.00	0.00	479.50	135.21
Foreign Exchange Program	145.38	0.00	0.00	0.00	145.38
Activity- Interest	3,660.16	1,146.07	0.00	3,399.54	1,406.69
Outdoor Educ HS	381.78	0.00	0.00	0.00	381.78
FCCLA (Club)	341.51	493.25	0.00	389.00	445.76
FCA (Club)	21.25	0.00	0.00	0.00	21.25
BPA (Club)	1,230.78	0.00	0.00	123.00	1,107.78
Rewards EOI	63.57	0.00	0.00	0.00	63.57
Jr.Class (Club)	13,818.08	6,440.00	0.00	5.897.06	14,361.02
Sr. Class (Club)	16,516.35	53,155.40	(600.00)	52,938.09	16,133.66
Speech & Drama (Club)	267.99	601.00	0.00	436.45	432.54
HS Student Council	1,747.40	4,744.00	600.00	5,650.82	1,440.58
MS Student Council	4,560.15	4,066.76	0.00	3,194.88	5,432.03
Science Club	148.36	370.56	0.00	0.00	518.92
French Club	3,662.02	372.98	0.00	990.50	3.044.50
Spanish Club	1,681.09	1,125.05	0.00	857.00	1,949.14
NJHS Middle	1,812.55	976.95	0.00	868.70	1,920.80
NHS (Club)	1,039.67	1,875.53	0.00	2,458.91	456.29
HS Academic Team	916.24	99.40	0.00	455.94	559.70
JWS PFC	5,196.77	33,445.23	1,014.00	36,249.27	3,406.73
3443113	5, 130.77	00,440.20	1,017.00	00,210.27	5,-100.70

CATOOSA SCHOOL DISTRICT NO. 2 ROGERS COUNTY, OKLAHOMA COMBINING STATEMENT OF CHANGES IN ASSETS AND LIABILITIES REGULATORY BASIS - ACTIVITY FUND - CATOOSA PUBLIC SCHOOLS JULY 1, 2013 TO JUNE 30, 2014

	Balance	D		- : 1	Balance
	<u> 7/01/13</u>	<u>Deposits</u>	Transfers	<u>Disbursed</u>	<u>6/30/14</u>
Cherokee Learning Service	125.20	0.00	0.00	0.00	125.20
HS Yearbook	2,542.54	5,489.78	0.00	6,059.98	1,972.34
HS Newspaper	524.92	0.00	0.00	0.00	524.92
MS Yearbook	7,612.46	5,729.25	0.00	4,116.91	9,224.80
HPLC Yearbook	1,059.27	4,197.00	0.00	3,425.80	1,830.47
Cherokee Yearbook	6,713.76	4,449.10	0.00	3,371.90	7,790.96
JWS Yearbook	3,381.36	5,099.00	0.00	5,751.56	2,728.80
HS Media	40.68	1,025.31	0.00	772.67	293.32
MS Media	1,917.56	2,908.46	0.00	2,786.89	2,039.13
Cherokee Media	6,876.53	8,807.22	0.00	7,771.28	7,912.47
JWS Media	1,231.55	6,370.28	0.00	7,317.01	284.82
Perkins Challenge	230.00	0.00	0.00	0.00	230.00
Archery	731.98	478.70	0.00	786.45	424.23
Leadership	107.80	0.00	0.00	0.00	107.80
Concessions	57,079.01	108,123.66	(30,350.00)	83,272.01	51,580.66
HS Testing	651.25	180.00	0.00	221.00	610.25
MS Drama	333.92	0.00	0.00	0.00	333.92
HS BusinessBooks	3.61	0.00	0.00	0.00	3.61
CHS Youth Alliance	197.00	319.00	0.00	293.26	222.74
PFL j- Personal Financial Liter	11,000.00	738.51	0.00	4,600.05	7,138.46
HS Art	344.52	200.00	0.00	0.00	544.52
MS Art	1,193.38	0.00	0.00	1,066.90	126.48
HS-Pepsi\Imperial	9,573.57	6,173.94	0.00	9,533.34	6,214.17
MS-Pepsi\Imperial	14,821.97	4,808.34	0.00	1,509.25	18,121.06
CE-Pepsi\Imperial	1,669.11	171.24	0.00	359.22	1,481.13
JWS-Pepsi\Imperial	600.33	663.82	0.00	803.67	460.48
CE General Activity	15,096.76	5,684.14	420.88	5,659.71	15,542.07
HS General Activity	2,564.08	2,599.95	0.00	1,863.78	3,300.25
MS General Activity	898.84	4,441.19	1,000.00	1,124.74	5,215.29
JWS General Activity	523.65	1,544.21	0.00	1,201.33	866.53
HPLC General Activity	7,267.22	19,513.03	70.65	17,781.07	9,069.83
Lost Textbooks	0.00	457.00	0.00	0.00	457.00
HS Special Indians	2,765.32	20,587.24	150.00	21,916.08	1,586.48
Drivers Education	0.00	3,600.00	0.00	400.00	3,200.00
Credit Recovery	0.00	5,080.00	0.00	0.00	5,080.00
Admin-Pepsi\Imperial	4,337.04	5,980.62	0.00	3,844.86	6,472.80
District Wide Special Program	889.25	0.00	0.00	121.23	768.02
Trees - New Activity Center	802.98	0.00	0.00	0.00	802.98
Advocacy	2,288.33	1,603.51	0.00	308.86	3,582.98
One to One Fees	54,515.58	68,739.50	0.00	62,231.89	61,023.19
HS Soccer (Girls)	1,476.28	14,209.56	500.00	12,511.64	3,674.20
MS PFC	7,456.29	0.00	(1,338.00)	0.00	6,118.29
Health Grant	0.00	10,000.00	0.00	9,993.50	6.50
Serteen Club	492.63	765.30	(150.00)	691.68	416.25
Gifted Education	2,533.65	2,549.81	479.00	3,444.67	2,117.79
Vocal Music	652.03	1,567.82	0.00	2,023.28	196.57
Volleyball	4,214.10	7,488.00	2,700.00	9,085.30	5,316.80
9th Gr Cheerleaders	19.06	0.00	0.00	0.00	19.06

CATOOSA SCHOOL DISTRICT NO. 2 ROGERS COUNTY, OKLAHOMA COMBINING STATEMENT OF CHANGES IN ASSETS AND LIABILITIES REGULATORY BASIS - ACTIVITY FUND - CATOOSA PUBLIC SCHOOLS JULY 1, 2013 TO JUNE 30, 2014

	Balance 7/01/13	Deposits	Transfers	Disbursed	Balance 6/30/14
Mind annual a	4.5.47.07	45.00	0.004.00	4 400 40	0.005.00
Kindergarten	4,547.27	15.00	3,831.68	4,498.12	3,895.83
HPLC-Pepsi\Imperial	194.83	479.91	0.00	397.85	276.89
Choir Parent Club	988.23	25.00	0.00	863.92	149.31
Middle/Choir Trip	30.00	660.00	0.00	498.00	192.00
High/Choir Trip	271.56	1,969.25	0.00	1,272.00	968.81
HPLC Special Indians	730.75	846.20	400.00	1,122.65	854.30
CE PFC	19,154.79	31,508.08	(338.00)	31,039.81	19,285.06
HPLC PFC	4,005.45	2,850.12	(3,869.65)	1,585.57	1,400.35
Speech & Debate Team	297.25	0.00	0.00	0.00	297.25
MS Mathcounts	35.57	311.50	0.00	176.58	170.49
Univeral Hiring Program	1,154.48	0.00	0.00	183.78	970.70
Campus Police	176.82	0.00	0.00	0.00	176.82
HPLC Media	1,138.96	3,709.84	0.00	4,465.57	383.23
HS Golf (Girls)	892.52	1,940.14	1,200.00	2,399.80	1,632.86
Cross Country (Girls)	44.98	1,322.50	400.00	1,252.00	515.48
HS Track (Girls)	6,419.50	9,018.89	2,550.00	9,659.84	8,328.55
MS Softball	0.58	0.00	0.00	0.00	0.58
JWS Special Indians	2,502.46	712.70	0.00	1,178.31	2,036.85
MS Special Indians	166.80	0.00	0.00	0.00	166.80
CE Special Indians	496.71	0.00	0.00	0.00	496.71
Pre-K HPLC	712.70	204.00	225.00	624.99	516.71
1st Grade Classroom	3,060.50	9,907.26	(995.68)	9,982.31	1,989.77
Clock Tower	1,900.00	0.00	0.00	0.00	1,900.00
International Club	155.30	0.00	0.00	0.00	155.30
Creative Writing	25.00	0.00	0.00	0.00	25.00
SADD	4.94	0.00	0.00	0.00	4.94
MS Academic Team	265.79	0.00	0.00	85.00	180.79
2nd Grade Account	2,186.88	1,180.00	(180.00)	762.38	2,424.50
3rd Grade Account	1,220.08	220.50	180.00	1,340.55	280.03
Vedigris Valley	11.04	0.00	0.00	9.94	1.10
g 	, , , , , ,				
TOTAL	\$404,808.93	720,409.15	(0.00)	703,233.26	421,984.82

CATOOSA SCHOOL DISTRICT NO. 2 ROGERS COUNTY, OKLAHOMA SCHEDULE OF FEDERAL FINANCIAL ASSISTANCE FOR THE YEAR ENDED JUNE 30, 2014

		Federal	Program	Cash/ Beginning		Federal Exp	nonditures.	Cash/
	Project	CFDA	or Award	Balance at	Federal	Direct	Indirect	Ending Balance at
	Code	Number	Amount	July 1, 2013	Receipts	Costs	Costs	June 30, 2014
	Code	Number	Amount	July 1, 2013	Receipts	Costs	Cosis	Julie 30, 2014
Direct Fundina								
Title IX Indian Education	561	84.060	\$126,706.00		126.651.00	126.651.00		0 00
THE IX INCIDIT Education	301	04.000	W120,700.00	(14,748,11)	14,748.11	120,031.00		0.00
Sub-total			126,706.00	(14,748.11)	141,399.11	126,651.00	0,00	0.00
U.S. Department of Education								
Passed through the Department of Education								
Title I	511	84,010	461,994,96		397,269,17	404.040.77		(6,771,60)
Title I - Prior Year	799	84.010	401,304.30	(49,952.90)	49.952.90	10.000.77		0.00
Title I Cluster	, 33	04.010	461,994,96	(49,952.90)	447 222 07	404.040.77	0.00	(6,771.60)
Title 1 Glaster			401,334.30	(43,332.30)	441,222.01	404,040.77	0.00	(0,771.00)
Title II, Part A	541	84.367	65,579.50		55,183.91	57,025.64		(1,841.73)
Title III. English Language Acq	572	84.365	11,303.52		11,294.52	11,294.52		0.00
Title III Cluster	3/2	04.303	11,303.52	0.00	11,294.52	11,294.52	0 00	0.00
Title in Cluster			11,303.32	0.00	11,254.32	11,254.32	000	0.00
IDEA-B Flow Through	621	84.027	487.519 92		360.525.80	363.815.15		(3,289.35)
IDEA-B Flow Through - Prior Year	799	84.027	407,313,32	(706.20)	706.20	303,013.13		0.00
IDEA-B Pre-School	641	84.173	7.862.02	(700.20)	7.862.02	7.862.02		0.00
Special Education Cluster	041	04.173	495.381.94	(706.20)	369.094.02	371,677.17	0.00	(3,289.35)
Special Education Cluster			433,301.34	(100.20)	303,034.02	371,077.17	0.00	(3,209,33)
Gear Up	729	93.276	88.845.26		84,075.00	83,227.75	1,163.03	(315.78)
Sub-total	,,,	33.273	88,845.26	0.00	84.075.00	83,227.75	1,163.03	(315.78)
Cap total			00,040 20	0.00	04,075,00	00,227.73	1,100.00	(010:10)
Passed through Oklahoma State Department of Voca	ational Techn	ical Training						
Carl Perkins - Secondary	421	84.048	18,723.00		13,647.06	18,723.00		(5.075.94)
Carl Perkins - High Schools That Work	426	84.048	8,500.00		6.476.86	8,421,44		(1.944.58)
Sub-total			27,223.00	0 00	20,123.92	27.144.44	0.00	(7.020.52)
								,,,,,,,,,,,,,,,,,,,,,,,,,,,,,,,,,,,,,,,
Other Federal Assistance								
Johnson O'Malley	563	15.130	19,845.00		9,174.75	17,600.84	70.00	(8,496.09)
Johnson O'Malley - Prior Year	799	15.130		(13,028.48)	13,028.48			0.00
Sub-total			19,845.00	(13,028.48)	22,203,23	17,600.84	70.00	(8,496.09)
U.S. Department of Agriculture								
Passed Through the State Department of Education								
Food Service Programs - Lunches	763	10.555	483.723.98		483.723.98	482 408.98		1.315 00
Food Service Programs - Breakfasts	764	10.553	165.591.48		165.591.48	139.748.09		25,843,39
USDA Donated Food	385	10.550	57.752.73		57,752.73	57,752.73		0.00
Child Nutrition Cluster	555	10.000	707.068.19	0.00	707.068.19	679,909.80	0.00	27.158.39
C Halling Clasici			7 07,000,15	0.30	7 07 ,000,10	3, 5,555.55		27,100.00
Total Federal Assistance								
			\$2,003,947.37	(78,435.69)	1,857,663.97	1,778,571.93	1,233.03	(576.68)

Note A: Basis of Presentation - The Schedule of Expenditures of Federal Awards includes the federal grant activity of the Catoosa Public Schools District and is presented on another comprehensive basis of accounting conforming with the accounting practices prescribed or permitted by the Oklahoma State Department of Education which is a comprehensive basis of accounting other than generally accepted accounting principles. Under this method, expenditures are recognized when an approved purchase order is issued.

Note B: Commodities representing non-cash expenditures have been included in the Schedule of Federal Awards which is an exception to the prescribed basis of accounting

Note C: Federal expenditures reported above were chargeable to the respective Federal programs, however in some instances, they may not be identical to amounts recorded under the specific OCAS project codes in the District's accounting records. Common reasons for those variances include. (1) timing differences. (2) differences in basis of accounting utilized. (3) mis-coding to other project codes. (4) refunds or reimbursements that offset expenditure data. (5) matching (or other local) expenditures that supplement or exceed Federal awarded amounts, and (6) approved indirect costs which are recorded under separate project codes.

CATOOSA PUBLIC SCHOOLS INDEPENDENT SCHOOL DISTRICT NO. 2 ROGERS COUNTY, OKLAHOMA SCHEDULE OF STATUTORY, FIDELITY, AND HONESTY BONDS JULY 1, 2013 TO JUNE 30, 2014

Rick Kibbe – Superintendent

Employee Dishonesty Bond
The Ohio Casualty Insurance Company Policy No. 5056678
\$100,000.00 Limit
Effective: July 1, 2013 to Until Cancelled

Wendy Ache - Treasurer

Employee Dishonesty Bond
Traveler's Policy No. 100845541
\$150,000.00 Limit
Effective: From October 23, 1999 To Until Cancelled

Donna Tapley – Activity Clerk

Employee Dishonesty Bond
Liberty Mutual Policy No 5056679
\$100,000.00 Limit
Effective: From July 1, 2013 to Until Cancelled

Employee Dishonesty (which includes the Encumbrance Clerk and the Minutes Clerk)

OSIG-2013 \$10,000.00 Limit Effective: From July 1, 2013 to June 30, 2014



PUTNAM& COMPANY, PLLC

CERTIFIED PUBLIC ACCOUNTANTS 169 S.E. 32ND EDMOND, OKLAHOMA 73013 (405) 348-3800 Fax (405) 348-3846

Independent Auditor's Report on Internal Control Over Financial Reporting and on Compliance and Other Matters Based on an Audit of Financial Statements Performed in Accordance with *Government Auditing Standards*

January 7, 2015

The Honorable Board of Education Catoosa School District No. 2 Rogers County, Oklahoma

We have audited in accordance with auditing standards generally accepted in the United States of America and the standards applicable to financial audits contained in Government Auditing Standards, issued by the Comptroller General of the United States, the accompanying fund type and account group financial statements-regulatory basis within the combined financial statement of Catoosa School District No. 2, Rogers County, Oklahoma as listed in the Table of Contents, as of and for the year ended June 30, 2014, and the related notes to the financial statements, which collectively comprise the District's financial statements, and have issued our report thereon dated January 7, 2015, which was adverse with respect to the presentation of the financial statements in conformity with accounting principles generally accepted in United States because the presentation followed the regulatory basis of accounting for Oklahoma school districts and did not conform to the presentation requirements of the Governmental Accounting Standards Board. However, our report was qualified for the omission of general fixed asset account groups with respect to the presentation of financial statements on the regulatory basis of accounting authorized by the Oklahoma State Board of Education.

Internal Control Over Financial Reporting

In planning and performing our audit of the financial statements, we considered the District's internal control over financial reporting (internal control) to determine the audit procedures that are appropriate in the circumstances for the purpose of expressing our opinions on the financial statements, but not for the purpose of expressing an opinion on the effectiveness of District's internal control. Accordingly, we do not express an opinion on the effectiveness of the District's internal control.

A deficiency in internal control exists when the design or operation of a control does not allow management or employees, in the normal course of performing their assigned functions, to prevent or detect and correct misstatements on a timely basis. A material weakness is a deficiency, or combination of deficiencies, in internal control, such that there is a reasonable possibility that a material misstatement of the entity's financial statements will not be prevented, or detected and corrected on a timely basis. A significant deficiency is a deficiency, or a combination of deficiencies, in internal control that is less severe than a material weakness, yet important enough to merit attention by those charged with governance.

Our consideration of internal control was for the limited purpose described in the first paragraph of this section and was not designed to identify all deficiencies in internal control that might be material weaknesses or, significant deficiencies. Given these limitations, during our audit we did not identify any deficiencies in internal control that we consider to be material weaknesses. However, material weaknesses may exist that have not been identified.

Compliance and Other Matters

As part of obtaining reasonable assurance about whether the District's financial statements are free of material misstatement; we performed tests of its compliance with certain provisions of laws, regulations, contracts, and grant agreements, compliance with which could have a direct and material effect on the determination of financial statements amounts. However, providing an opinion on compliance with those provisions was not an objective of our audit, and accordingly, we do not express such an opinion. The results of our tests disclosed no instances of noncompliance or other matters that are required to be reported under Government Auditing Standards.

Purpose of this Report

The purpose of this report is solely to describe the scope of our testing of internal control and compliance and the results of that testing, and not to provide an opinion on the effectiveness of the entity's internal control or on compliance. This report is an integral part of an audit performed in accordance with Government Auditing Standards in considering the entity's internal control and compliance. Accordingly, this communication is not suitable for any other purpose.

Outnam & Company, PLLC

PUTNAM & COMPANY, PLLC

Certified Public Accountants

169 E. 32ND
EDMOND, OKLAHOMA 73013
(405) 348-3800
Fax (405) 348-3846

Independent Auditor's Report on Compliance for Each Major Program andon Internal Controls over Compliance In Accordance with Office of Management and Budget Circular A-133

January 7, 2015

The Honorable Board of Education Catoosa School District No. 2 Rogers County, Oklahoma

Report on Compliance for Each Major Federal Program

We have audited Catoosa School District No. 2, Rogers County, Oklahoma, compliance with the types of compliance requirements described in the OMB Circular A-133 compliance Supplement that could have a direct material effect on each of the District's major federal programs for the year ended June 30, 2014. The District's major federal programs are identified in the summary of auditor's results section of the accompanying schedule of findings and questioned costs.

Management's Responsibility

Management is responsible for compliance with the requirements of laws, regulations, contracts, and grants applicable to its federal programs.

Auditor's Responsibility

Our responsibility is to express an opinion on compliance for each of the district's major federal programs based on our audit of the types of compliance requirements referred to above.

We conducted our audit of compliance in accordance with auditing standards generally accepted in the United States of America; the standards applicable to financial audits contained in *Government Auditing Standards*, issued by the Comptroller General of the United States; and OMB Circular A-133, require that we plan and perform the audit to obtain reasonable assurance about whether noncompliance with the types of compliance requirements referred to above that could have a direct and material effect on a major federal program occurred. An audit includes examining, on a test basis, evidence about the District's compliance with those requirements and performing such other procedures as we considered necessary in the circumstances.

We believe that our audit provides a reasonable basis for our opinion on compliance for each major federal program. However, our audit does not provide a legal determination of the District's compliance.

Opinion on Each Major Federal Program

In our opinion, the District, complied, in all material respects with the types of compliance requirements referred to above that could have a direct and material effect on each of its major federal programs for the year ended June 30, 2014.

Report on Internal Control Over Compliance

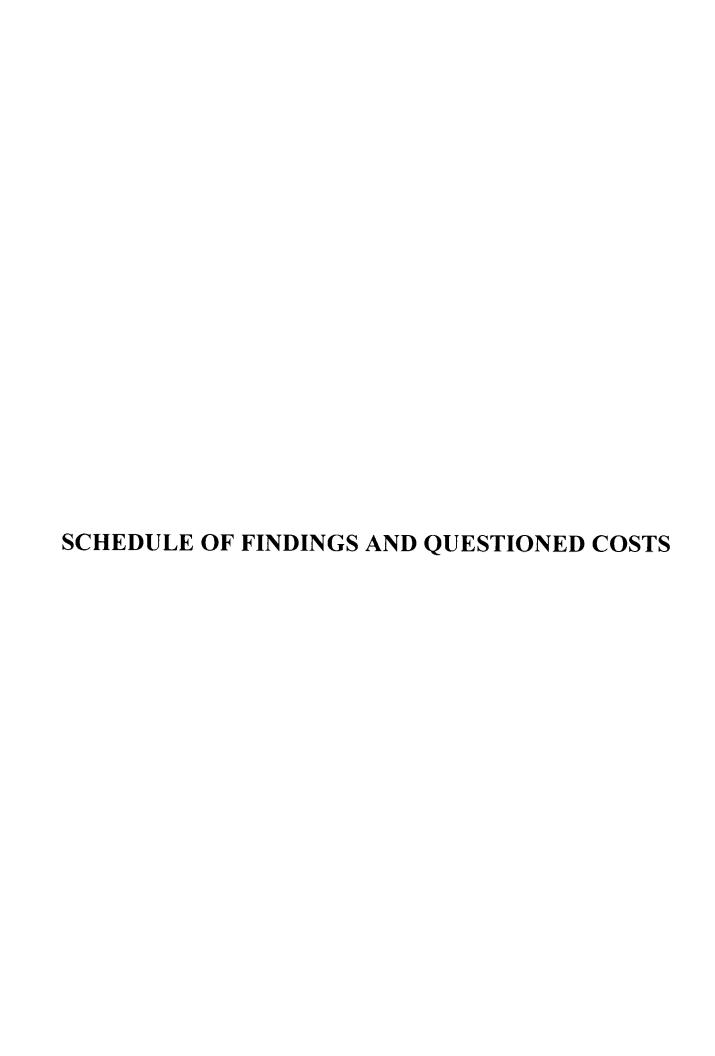
Management of the District, is responsible for establishing and maintaining effective internal control over compliance the types of compliance requirements referred to above. In planning and performing our audit, we considered the District's internal control over compliance with the types of requirements that could have a direct and material effect on a major federal program to determine the auditing procedures that are appropriate in the circumstances for the purpose of expressing an opinion on compliance for each major federal program and to test and report on internal control over compliance in accordance with OMB Circular A-133, but not for the purpose of expressing an opinion on the effectiveness of internal control over compliance. Accordingly, we do not express an opinion on the effectiveness of the District's internal control over compliance.

A deficiency in internal control over compliance exists when the design or operation of a control over compliance does not allow management or employees, in the normal course of performing their assigned functions, to prevent or detect noncompliance with a type of compliance requirement of a federal program on a timely basis. A material weakness in internal control over compliance is a deficiency, or combination of deficiencies, in internal control over compliance such that there is a reasonable possibility that material noncompliance with a type of compliance requirement of a federal program will not be prevented or detected and corrected on a timely basis. A significant deficiency in internal control over compliance is a deficiency, or a combination of deficiencies, in internal control over compliance with a type of compliance requirement of a federal program that is less severe than a material weakness in internal control over compliance, yet important enough to merit attention by those charged with governance.

Our consideration of the internal control over compliance was for the limited purpose described in the first paragraph of this section and was not designed to identify all deficiencies in internal control over compliance that might be material weaknesses or significant deficiencies. We did not identify any deficiencies in internal control over compliance that we consider to be material weaknesses. However, material weaknesses may exist that have not been identified.

The purpose of this report on internal control over compliance is solely to describe the scope of our testing of internal control over compliance and the results of that testing based on the requirements of OMB Circular A-133. Accordingly, this report is not suitable for any other purpose.

Putnam & Company, PLLC



CATOOSA SCHOOL DISTRICT NO. 2 ROGERS COUNTY, OKLAHOMA SCHEDULE OF FINDINGS AND QUESTIONED COSTS FOR THE YEAR ENDED JUNE 30, 2014

Section I – Summary of Auditors' Results

Financial Statements

Type of auditors' report issued: Qua respect to GAAP conformity	lified due to regulatory basis presentation, and Adverse with
Internal control over financial reporting: * Material weakness(es) identified? * Significant Deficiency(ies) identified	YesX No
not considered to be material weak	ness(es)? Yes X None Reported
Noncompliance material to financial sta	tement noted? YesX_ No
Federal Awards	
Internal control over major programs: * Material weakness(es) identified? * Significant Deficiency(ies) identified not considered to be material weak	
Type of auditors' report issued on comp Major programs:	liance for Unqualified
Any audit findings disclosed that are received be reported in accordance with section of OMB Circular A-133?	<u>-</u>
Identification of major programs:	
CFDA Number	Name of Federal Program
84.010 84.173 84.027 10.555, 10.553, 10.550	Title I Preschool IDEA-B Flowthrough Food Service
Dollar threshold used to distinguish betw A and type B programs	ween type \$300,000
Auditee qualified as low-risk auditee?	YesX No

CATOOSA SCHOOL DISTRICT NO. 2 ROGERS COUNTY, OKLAHOMA SCHEDULE OF FINDINGS AND QUESTIONED COSTS FOR THE YEAR ENDED JUNE 30, 2014

Section II – Findings Relating to the Financial Statements

None

Section III - Findings and Questioned Costs for Federal Awards

N/A

Section IV - Status of Prior Year Audit Findings

None related to the financial statements or questioned costs for federal awards.

Section V - Management's Corrective Action Plan

N/A



Catoosa School District No. 2 Rogers County, Oklahoma

Schedule of Accountants' Professional Liability Insurance Affidavit For the Year Ending June 30, 2014

STATE OF OKLAHOMA)
) ss
County of Oklahoma)

The undersigned auditing firm of lawful age, being first duly sworn on oath, says that said firm had in full force and effect Accountant's Professional Liability Insurance in Accordance with the "Oklahoma Public School Audit law" at the time of audit contract and during the entire audit engagement with Catoosa School District No. 2 for the audit year 2013-2014.

Putnam & Company, PLLC

Subscribed and sworn to before me on this 7th day of January, 2015. My commission expires on 4th day of June, 2015.

Commission No. 03003504





PUTNAM & COMPANY, PLLC

CERTIFIED PUBLIC ACCOUNTANTS 169 S.E. 32ND EDMOND, OKLAHOMA 73013 (405) 348-3800 fax (405) 348-3846

January 7, 2015

The Honorable Board of Education Catoosa School District No. 2 Rogers County, Oklahoma

We have audited financial statements of Catoosa School District No. 2, Rogers County, Oklahoma, as of and for the year ended June 30, 2014, as listed in the table of contents, and have issued our report thereon dated January 7, 2015. As a part of our audit, we made a study and evaluation of the District's system of internal accounting control to the extent we considered necessary solely to determine the nature, timing and extent of our auditing procedures. Our study and evaluation was more limited than would be necessary to express an opinion on the system of internal accounting control taken as a whole, and we do not express such an opinion.

However, during our audit we became aware of some matters that, while not involving material weaknesses in internal accounting control, are opportunities for strengthening internal controls and operating efficiency. The memorandum that accompanies this letter summarizes our comments and suggestions regarding those matters. This letter does not affect our report dated January 7, 2015, on the financial statements of Catoosa School District No. 2.

We will review the status of these comments during our next audit engagement. We would be pleased to discuss these comments in further detail at your convenience, to perform any additional study of these matters or to assist you in implementing the recommendations.

We also wish to express our appreciation of the courteous attention and cooperation which we received from staff members during our engagement.

Sincerely,

Jerry W. Putnam

utnam

CATOOSA SCHOOL DISTRICT NO. 2 ROGERS COUNTY, OKLAHOMA MANAGEMENT LETTER COMMENTS FOR THE YEAR ENDED JUNE 30, 2014

PRIOR YEAR'S COMMENTS AND RECOMMENDATIONS:

The prior year's comments have been addressed and resolved.

CURRENT YEAR'S COMMENTS AND RECOMMENDATIONS:

REVIEW OF PURCHASE ORDERS AND PAYMENTS

Our review of the purchase orders indicated that in almost every instance the purchase orders were properly approved and supported with adequate documentation. However we noted the following during our review:

<u>Findings</u> <u>No. of Instances</u>

1

Invoice Date <u>Before</u> Purchase Order Date

REVIEW OF ACTIVITY FUND TRANSACTIONS

The Activity Fund transactions that we tested were well documented.

DISTRICT'S RESPONSE TO AUDIT COMMENTS/CORRECTIVE ACTION PLAN

The District is generally in agreement with the finding and recommendations above and will review current procedures in order to implement any necessary changes.