ANNUAL FINANCIAL REPORT

PIONEER TECHNOLOGY CENTER

SCHOOL DISTRICT NO. 13

KAY COUNTY, OKLAHOMA

FOR THE YEAR ENDED JUNE 30, 2017

PIONEER TECHNOLOGY CENTER, SCHOOL DISTRICT NO. 13 KAY COUNTY, OKLAHOMA FOR THE YEAR ENDED JUNE 30, 2017

TABLE OF CONTENTS

Report of Independent Public Accountants:

Independent Auditor's Report

Management's Discussion and Analysis

Report on Internal Control Over Financial Reporting and on Compliance And Other Matters Based on an Audit of Financial Statements Performed in Accordance with Government Auditing Standards

Independent Auditor's Report on Compliance with Requirements Applicable To Each Major Program and Internal Control Over Compliance in Accordance with the Uniform Guidance

Government-Wide Financial Statements:

Statement of Net Position

Statement of Activities

Fund Financial Statements:

Balance Sheet - Governmental Funds

Statement of Revenues, Expenditures, and Changes in Fund Balance-Government Funds

Statement of Net Position---Trust & Agency Funds

Notes to Financial Statements

PIONEER TECHNOLOGY CENTER, SCHOOL DISTRICT NO. 13 KAY COUNTY, OKLAHOMA FOR THE YEAR ENDED JUNE 30, 2017

TABLE OF CONTENTS---continued

Required Supplementary Information

District's Proportionate Share of Net Pension Liability (OTRS)

Schedule of the District's Pension Contributions (OTRS)

Supporting Schedules and Reports Required by Government Auditing Standards:

Budgetary Comparison Schedule-Regulatory Basis

Other Supplementary Information:

Schedule of Federal Financial Assistance-Regulatory Basis

Combining Statement of Assets and Liabilities--All Governmental Fund Types---Regulatory Basis

Combining Statement of Revenues, Expenditures and Changes in Fund Balance--All Governmental Fund Types--Regulatory Basis

School Activity Funds--Receipts, Transfers, Disbursements and Subaccount Balances--Regulatory Basis

Schedule of Findings and Questioned Costs

Accountant's Professional Liability Insurance Affidavit

Management Letter and Comments

PUTNAM & COMPANY. PLLC

CERTIFIED PUBLIC ACCOUNTANTS 169 E. 32ND EDMOND, OKLAHOMA 73013 (405) 348-3800 Fax (405) 348-3846

INDEPENDENT AUDITOR'S REPORT

The Honorable Board of Education
Pioneer Technology Center, School District No. 13
Kay County, Oklahoma

We have audited the accompanying financial statements of the governmental activities, the business-type activities, each major fund, and the aggregate remaining fund information of the Pioneer Technology Center, School District No. 13, Kay County, Oklahoma as of and for the year ended June 30, 2017, and the related notes to the financial statements, which collectively comprise the District's basic financial statements as listed in the table of contents.

Management's Responsibility for the Financial Statements

Management is responsible for the preparation and fair presentation of these financial statements in accordance with accounting principles generally accepted in the United States of America; this includes the design, implementation, and maintenance of internal control relevant to the preparation and fair presentation of financial statements that are free from material misstatement, whether due to fraud or error.

Auditor's Responsibility

Our responsibility is to express opinions on these financial statements based on our audit. We conducted our audit in accordance with auditing standards generally accepted in the United States of America and the standards applicable to financial audits contained in *Government Auditing Standards*, issued by the Comptroller General of the United States. Those standards require that we plan and perform the audit to obtain reasonable assurance about whether the financial statements are free of material misstatement.

An audit involves performing procedures to obtain audit evidence about the amounts and disclosures in the financial statements. The procedures selected depend on the auditor's judgment, including the assessment of the risks of material misstatement of the financial statements, whether due to fraud or error. In making those risk assessments, the auditor considers internal control relevant to the entity's preparation and fair presentation of the financial statement in order to design audit procedures that are appropriate in the circumstances, but not for the purpose of expressing an opinion on the effectiveness of the entity's internal control. Accordingly, we express no such opinion. An audit also includes evaluating the appropriateness of accounting policies used and the reasonableness of significant accounting estimates made by management, as well as evaluation the overall presentation of the financial statements.

We believe that the audit evidence we have obtained is sufficient and appropriate to provide a basis for our audit opinions.

Opinions

In our opinion, the financial statements referred to above present fairly, in all material respects, the respective financial position of the governmental activities, the business type activities, each major fund, and the aggregate remaining fund information of Pioneer Technology Center, School District No. 13, at June 30, 2017, and the respective changes in financial position, and, where applicable, cash flows thereof for the year then ended in conformity with accounting principles generally accepted in the United States of America.

Other Matters

Required Supplementary Information

Accounting principles generally accepted in the United States of America require that management's discussion and analysis, pension plan funding progress, and budgetary comparison information be presented to supplement the basic financial statements. Such information, although not a part of the basic financial statement, is required by the Governmental Accounting Standards Board, who considers it to be an essential part of the financial reporting for placing the basic financial statements in an appropriate operational, economic, or historical context. We have applied certain limited procedures to the required supplementary information in accordance with auditing standards generally accepted in the United States of America, which consisted of inquiries of management about the methods of preparing the information and comparing the information for consistency with management's responses to our inquiries, the basic financial statements, and other knowledge we obtained during our audit of the basic financial statements. We do not express an opinion or provide any assurance on the information because the limited procedures do not provide us with sufficient evidence to express an opinion or provide any assurance.

Other Information

Our audit was conducted for the purpose of forming opinions on the financial statements that collectively comprise the District's financial statements. The fund financial statements-statutory basis and schedules listed in the Table of Contents are presented for purposes of additional analysis and are not a required part of the basic financial statements. Also, the accompanying schedule of expenditures of federal awards is presented for purposes of additional analysis as required by *Title 2 U.S. Code of Federal Regulations (CFR) Part 200, Uniform Administrative Requirements, Cost Principals, and Audit Requirements for Federal Awards* (the Uniform Guidance) and is also not a required part of the financial statements.

The fund financial statements-regulatory basis and schedules and the schedule of expenditures of federal awards are the responsibility of management and were derived from and relate directly to the underlying accounting and other records used to prepare the basic financial statements. Such information has been subjected to the auditing procedures applied in the audit of the basic financial statements and certain additional procedures, including comparing and reconciling such information directly to the underlying accounting and other records used to prepare the basic financial statement or to the basic financial statements themselves, and other additional procedures in accordance with auditing standards generally accepted in the United States of America. In our opinion, the fund financial statements-regulatory basis and schedules and the schedule of expenditures of federal awards are fairly stated, in all material respects, in relation to the basic financial statements as a whole.

Other Reporting Required By Government Auditing Standards

In accordance with *Government Auditing Standards*, we have also issued our report dated January 23, 2018, on our consideration of the District's internal control over financial reporting and on our tests of its compliance with certain provisions of laws, regulations, contracts, grant agreements, and other matters. The purpose of that report is to describe the scope of our testing of internal control over financial reporting and compliance and the results of that testing, and not to provide an opinion on the internal control over financial reporting or on compliance. That report is an integral part of an audit performed in accordance with *Government Auditing Standards* in considering in the District's internal control over financial reporting and compliance.

Putnam & Company, PLLC

Edmond, Oklahoma January 23, 2018

PIONEER TECHNOLOGY CENTER, SCHOOL DISTRICT NO. 13 KAY COUNTY PONCA CITY, OKLAHOMA

Management's Discussion and Analysis Fiscal Year ending June 30, 2017

Pioneer Technology Center provides this discussion and analysis of the District's financial activities for the fiscal year ending June 30, 2017. The intent of this narrative overview is to look at the District's financial performance as a whole, and readers are encouraged to consider the notes to the basic financial statements and the financial statements to enhance their understanding of Pioneer Technology Center's financial performance.

FUND FINANCIAL STATEMENTS

This annual report consists of a series of financial statements. The government-wide statements include the Statement of Net Assets and Statement of Activities, which provide information about the activities of the whole District, presenting both an aggregate view of the District's finances and a long-term view of those finances. The District uses three funds to account for its financial transactions. A fund is a grouping of related accounts that is used to maintain control over resources that have been segregated for specific activities or objectives. The District uses fund accounting to insure and demonstrate compliance with financial-related legal requirements. The fund financial statements focus on the individual parts of the District's operations in more detail than government-wide financial statements. Because the focus of District funds is narrower than that of the governmental-wide financial statements, it is useful to compare the information presented for District funds with similar information presented for District activities in the government-wide financial statements. Both the District's fund balance statement and the District's fund statement of revenues, expenditures, and changes in fund balance provide a reconciliation to facilitate this comparison between funds and activities of each.

Funds are classified into two categories: governmental and fiduciary, with each category divided into separate "fund types". Governmental funds include the General Fund and the Building Fund. Fiduciary funds are used to account for assets held on behalf of outside parties, or on behalf of other funds within the District and include, but are not limited to, the school activity fund.

GENERAL FUND HIGHLIGHTS

The General Fund represents the District's major or significant fund. At the close of fiscal year 2017, the District is able to report positive cash balance in all funds, with the General Fund balance being \$2,363,498. Because of some continual decline in the economic indicators in the State and nation, the District is making appropriate adjustments to reflect this decline and expects to maintain an adequate and appropriate fund balance at the end of the 2017 fiscal year.

PIONEER TECHNOLOGY CENTER, SCHOOL DISTRICT NO. 13 KAY COUNTY PONCA CITY, OKLAHOMA

Management's Discussion and Analysis Fiscal Year ending June 30, 2017

FUND BALANCES

As of the close of fiscal year 2017, the District funds reported a combined ending cash fund balance of \$5,485,975. This represents a \$234,984 increase in comparison with the previous year.

Fund type	2017 Fund <u>Balance</u>	2016 Fund <u>Balance</u>	Change
General	\$ 2,363,498	2,241,573	121,925
Building	3,122,477	3,009,418	113,059
Totals	<u>\$ 5,485,975</u>	5,250,991	234,984

ESTIMATED REVENUE

General Fund revenue collections exceeded the original (estimated) General Fund budget for the fiscal year ending June 30, 2017.

FIXED ASSETS AND DEPRECIATION

Fixed asset balances were adjusted as follows for the year ending June 30, 2017:

	Beginning Balance	<u>Increase</u>	<u>Decreases</u>	Ending <u>Balance</u>
Fixed Assets	\$ 14,926,060	381,717		15,307,777
Accumulated Depreciation	(6,659,410)	(469,835)		(_7,129,245)
Net Fixed Assets	\$ 8,266,650	(<u>88,118)</u>		<u>8,178,532</u>

PIONEER TECHNOLOGY CENTER, SCHOOL DISTRICT NO. 13 KAY COUNTY PONCA CITY, OKLAHOMA

Management's Discussion and Analysis Fiscal Year ending June 30, 2017

FUTURE ECONOMIC FACTORS

Pioneer Technology Center remains in a very good financial condition. However, future finances are not without challenges, and they will be impacted significantly by both State and local economic conditions. On a positive side, the District's local ad valorem assessed valuation should increase along with future residential and commercial growth.

CONTACTING THE SCHOOL DISTRICT'S FINANCIAL MANAGEMENT

This financial report is designed to provide patrons, taxpayers, and creditors with a general overview of Pioneer Technology Center finances and to show the District's accountability for the money it receives. If you have further questions or comments about this report or need additional financial information, please contact the Finance Office at Pioneer Technology Center No. 13, located at 2101 N. Ash Street, Ponca City, Oklahoma, 74601.

PUTNAM & COMPANY, PLLC

CERTIFIED PUBLIC ACCOUNTANTS 169 E. 32ND EDMOND, OKLAHOMA 73013 (405) 348-3800 Fax (405) 348-3846

INDEPENDENT AUDITOR'S REPORT ON INTERNAL CONTROL OVER FINANCIAL REPORTING AND ON COMPLIANCE AND OTHER MATTERS BASED ON AN AUDIT OF FINANCIAL STATEMENTS PERFORMED IN ACCORDANCE WITH GOVERNMENT AUDITING STANDARDS

The Honorable Board of Education Pioneer Technology Center, School District No. 13 Kay County, Oklahoma

We have audited in accordance with auditing standards generally accepted in the United States of America and the standards applicable to financial audits contained in *Government Auditing Standards*, issued by the Comptroller General of the United States the financial statements of the governmental activities, the business type activities, each major fund, and the aggregate remaining fund information of the Pioneer Technology Center, School District No. 13, as of and for the year ended June 30, 2017, and the related notes to the financial statements, which collectively comprise the District's basic financial statements, and have issued our report thereon dated January 23, 2018.

Internal Control Over Financial Reporting

In planning and performing our audit, we considered the District's internal control over financial reporting (internal control) to determine the audit procedures that are appropriate in the circumstances for the purpose of expressing our opinion on the financial statements, but not for the purpose of expressing an opinion on the effectiveness of the District's internal control. Accordingly, we do not express an opinion on the effectiveness of the District's internal control over financial reporting.

A deficiency in internal control exists when the design or operation of a control does not allow management or employees, in the normal course of performing their assigned functions, to prevent or detect and correct misstatements on a timely basis. A material weakness is a deficiency, or combination of deficiencies, in internal control such that there is a reasonable possibility that a material misstatement of the entity's financial statements will not be prevented, or detected and corrected on a timely basis. A significant deficiency is a deficiency, or a combination of deficiencies, in internal control that is less severe than a material weakness, yet important enough to merit attention by those charged with governance.

Our consideration of internal control over financial reporting was for the limited purpose described in the first paragraph of this section and was not designed to identify all deficiencies in internal control that might be material weaknesses or significant deficiencies. Given these limitations, during our audit we did not identify any deficiencies in internal control that we consider to be material weaknesses. However, material weaknesses may exist that have not been identified.

Compliance and Other Matters

As part of obtaining reasonable assurance about whether the District's financial statements are free of material misstatement; we performed tests of its compliance with certain provisions of laws, regulations, contracts, and grant agreements, noncompliance with which could have a direct and material effect on the determination of financial statement amounts. However, providing an opinion on compliance with those provisions was not an objective of our audit, and accordingly, we do not express such an opinion. The results of our tests disclosed no instances of noncompliance or other matters that are required to be reported under *Government Auditing Standards*.

Purpose of This Report

The purpose of this report is solely to describe the scope of our testing of internal control and compliance and the results of that testing, and not to provide an opinion on the effectiveness of the entity's internal control or on compliance. This report is an integral part of an audit performed in accordance with *Governmental Auditing Standards* in considering the entity's internal control and compliance. Accordingly, this communication is not suitable for any other purpose.

Putnam & Company, PLLC

Edmond, Oklahoma January 23, 2018

PUTNAM & COMPANY, PLLC

Certified Public Accountants 169 E. 32nd St. Edmond, OK 73013 Telephone (405) 348-3800 Fax (405)348-3846

INDEPENDENT AUDITOR'S REPORT ON COMPLIANCE FOR EACH MAJOR PROGRAM AND ON INTERNAL CONTROL OVER COMPLIANCE REQUIRED BY THE UNIFORM GUIDANCE

The Honorable Board of Education
Pioneer Technology Center, School District No. 13
Kay County, Oklahoma

Report on Compliance for Each Major Federal Program

We have audited the Pioneer Technology Center, School District No. 13, Kay County, Oklahoma's, compliance with the types of compliance requirements described in the *OMB Compliance Supplement* that could have a direct and material effect on each of the District's major federal programs for the year ended June 30, 2017. The District's major federal programs are identified in the summary of auditor's results section of the accompanying schedule of findings and questioned costs.

Management's Responsibility

Management is responsible for compliance with the requirements of laws, regulations, contracts, and grants applicable to its federal programs.

Auditor's Responsibility

Our responsibility is to express an opinion on compliance for each of the District's major federal programs based on our audit of the types of compliance requirements referred to above. We conducted our audit of compliance in accordance with auditing standards generally accepted in the United States of America: the standards applicable to financial audits contained in *Government Auditing Standards*, issued by the Comptroller General of the United States; and the requirements of Title 2 U.S. Code of Federal Regulations (CFR) Part 200, *Uniform Administrative Requirements, Cost Principles, and Audit Requirements for Federal Awards* (The Uniform Guidance.) Those standards and the Uniform Guidance require that we plan and perform the audit to obtain reasonable assurance about whether noncompliance with the types of compliance requirements referred to above that could have a direct and material effect on a major federal program occurred. An audit includes examining, on a test basis, evidence about the District's compliance with those requirements and performing such other procedures as we considered necessary in the circumstances.

We believe that our audit provides a reasonable basis for our opinion on compliance for each major federal program. However, our audit does not provide a legal determination of the District's compliance.

Opinion on Each Major Federal Program

In our opinion, the District complied, in all material respects, with the types of compliance requirements referred to above that could have a direct and material effect on each of its major federal programs for the year ended June 30, 2017.

Report on Internal Control Over Compliance

Management of the District is responsible for establishing and maintaining effective internal control over compliance with the types of compliance requirements referred to above. In planning and performing our audit of compliance, we considered the District's internal control over compliance with the types of requirements that could have a direct and material effect on each major federal program to determine the auditing procedures that are appropriate in the circumstances for the purpose of expressing an opinion on compliance for each major Federal program and to test and report on internal control over compliance in accordance with the Uniform Guidance, but not for the purpose of expressing an opinion on the effectiveness of internal control over compliance. Accordingly, we do not express an opinion on the effectiveness of the District's internal control over compliance.

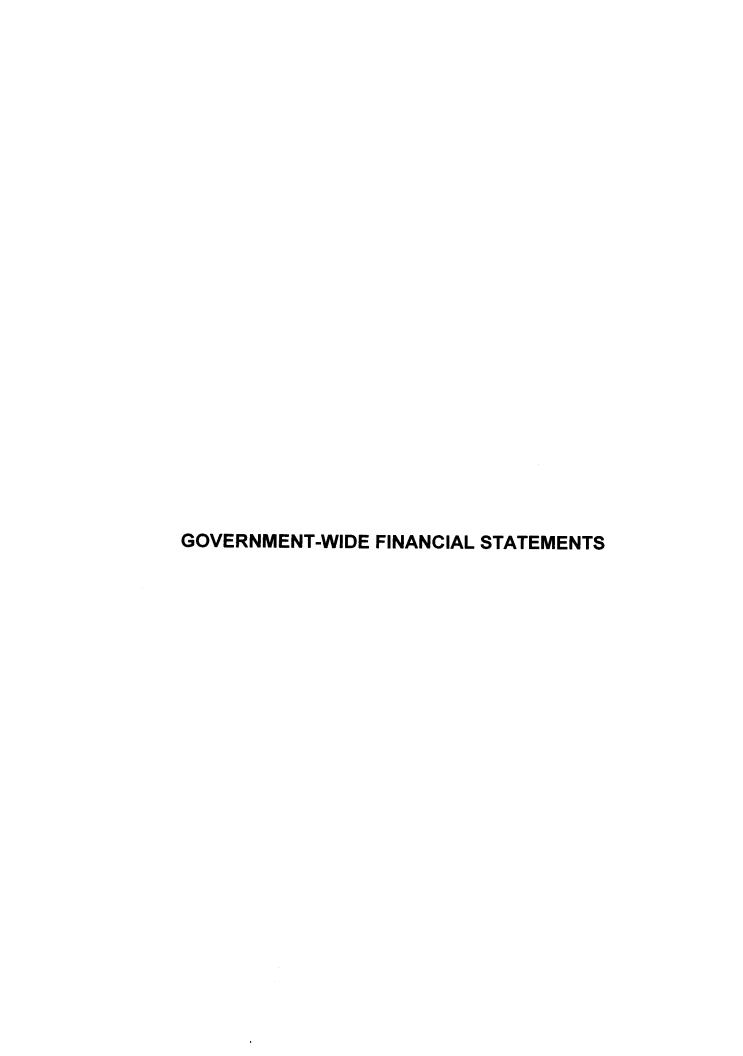
A deficiency in internal control over compliance exists when the design or operation of a control over compliance does not allow management or employees, in the normal course of performing their assigned functions, to prevent, or detect and correct, noncompliance with a type of compliance requirement of a federal program on a timely basis. A material weakness in internal control over compliance is a deficiency, or combination of deficiencies, in internal control over compliance, such that there is a reasonable possibility that material noncompliance with a type of compliance requirement of a federal program will not be prevented, or detected and corrected, on a timely basis. A significant deficiency in internal control over compliance is a deficiency, or a combination of deficiencies, in internal control over compliance with a type of compliance requirement of a federal program that is less severe than a material weakness in internal control over compliance, yet important enough to merit attention by those charged with governance.

Our consideration of internal control over compliance was for the limited purpose described in the first paragraph of this section and was not designed to identify all deficiencies in internal control over compliance that might be material weaknesses or significant deficiencies. We did not identify any deficiencies in internal control over compliance that we consider to be material weaknesses. However, material weaknesses may exist that have not been identified.

The purpose of this report on internal control over compliance is solely to describe the scope of our testing of internal control over compliance and the results of that testing based on the requirements of the Uniform Guidance. Accordingly, this report is not suitable for any other purpose.

Putnam & Company, PLLC

January 23, 2018 Edmond, Oklahoma



PIONEER TECHNOLOGY CENTER, DISTRICT NO. 13 Kay County, Oklahoma Statement of Net Position June 30, 2017

	Governmental Activities	Business Type Activities	Total
ASSETS			
Current Assets -			
Cash and Cash Equivalents	\$6,533,245		6,533,245
Property Taxes Receivable	479,362		479,362
Receivables from Other Governments	190,450		190,450
Consumable Inventories	68,980		68,980
Total Current Assets	7,272,037	0	7,272,037
Non-Current Assets -			
Capital Assets			
Land	1		1
Buildings and Improvements	11,000,000		11,000,000
Buses	582,813		582,813
Equipment	1,678,196		
Furniture	9,158		1,678,196
Large Equipment and Machinery	1,629,402		9,158
Vehicles			1,629,402
	408,207		408,207
Less: Accumulated Depreciation	(7,129,245)		(7,129,245)
Total Non-Current Assets	8,178,532	0	8,178,532
Total Assets	15,450,569	0	15,450,569
Deferred Outflows of Resources			
Deferred Outflow - Pension Contributions	2,680,456		2,680,456
LIABILITIES			
Current Liabilities -			
	E70 67E		E70 67E
Accounts Payable	572,675		572,675
Other Payables	474,595 120,812		474,595
Compensated Leave	120,812		120,812
Total Current Liabilities	1,168,082	0	1,168,082
Non-Current Liabilities -			
Net Pension Liability	9,467,540		9,467,540
Bonds Payable	0		0
Total Non-Current Liabilities	9,467,540	0	9,467,540
Total Liabilities	10,635,622	0	10,635,622
Deferred Inflow of Resources	<u> </u>		
Deferred Inflow - Related to Pension	210 016		218,916
Deferred Inflow - Related to Pension	218,916		210,910
Total Deferred Inflows of Resources	218,916	0	218,916
NET POSITION			0.470.500
Invested in Capital Assets, Net of Related Debt	8,178,532		8,178,532
Unrestricted	(902,045)		(902,045)
Total Net Position	\$7,276,487	0	7,276,487

See Independent Auditors' Report

See Accompanying Notes to Financial Statements

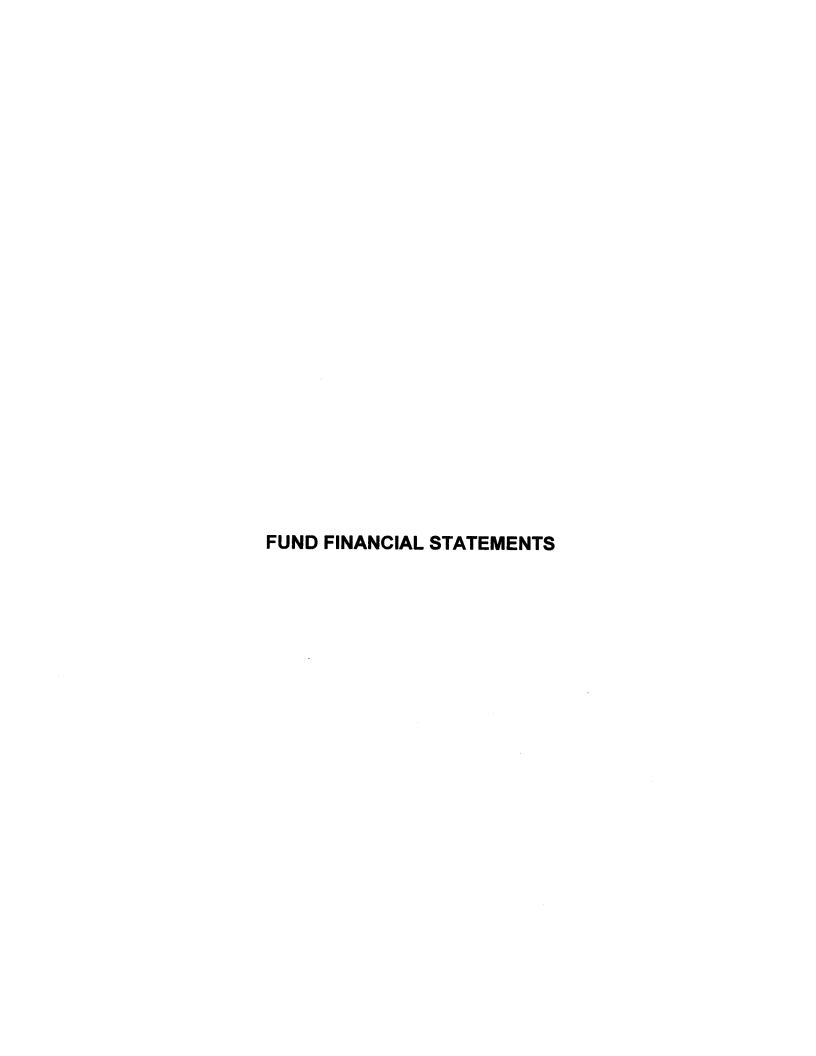
PIONEER TECHNOLOGY CENTER SCHOOL DISTRICT NO. 13

Kay County, Oklahoma Statement of Activities July 1, 2016 to June 30, 2017

	Expenditures	Progran	n Revenues
			Operating
	Governmental	Charges for	Grants and
Function/Programs	Activities	Services	Contributions
Governmental Activities:			
Instruction	\$4,072,722	377,680	267,292
Support Services - Instructional	4,456,058	,	,
Operation of Non-Instruction Services	486,080	592,437	
Facilities Acquisition and Construction Services	243,224		
Other Outlays	577		
Debt Service	1,105,431		
Student Aid	303,876		
Decrease in Compensated Absences	(3,167)		
Decrease in Consumable Inventory	8,713		
Depreciation Expense	469,835		
Total Governmental Activities	11,143,349	970,117	267,292
General Revenues:			
Taxes -			
Property Taxes, Levied for Building Purposes			2,287,365
Property Taxes, Levied for General Purposes			4,672,354
Other Federal Aid			831,176
State Aid - Formula			1,657,794
Other Local Sources			264,734
Other State Sources			191,004
Interest			17,108
Special Items -			201 747
Increase in Capital AssetsNet Purchases			381,717 240
Estopped Warrants			482
Return of Assets			176,633
Deobligation of Prior Year's Encumbrances			170,000
Total General Revenues and Special Items			10,480,607
Change in Net Position			574,667
Net Position, beginning - As Adjusted			6,701,820
Net Position, ending			7,276,487

See Independent Auditor's Report

See Accompanying Notes to Financial Statements



PIONEER TECHNOLOGY CENTER SCHOOL DISTRICT NO. 13 KAY COUNTY, OKLAHOMA BALANCE SHEET - GOVERNMENTAL FUNDS JUNE 30, 2017

	General	Building	Totals (Memorandum
<u>ASSETS</u>	General	Building	Only)
Cash and Cash Equivalents	\$3,105,257	3,427,988	6,533,245
Taxes Receivable	321,796	157,566	479,362
Receivable From Other Governments	190,450	, , , , , , , , , , , , , , , , , , , ,	190,450
Consumable Inventory	68,980		68,980
Total Assets	\$3,686,483	3,585,554	7,272,037
LIABILITIES			
Warrants Payable	\$416,120	58,475	474,595
Compensated Absences	120,812	00,470	120,812
Reserved for Encumbrances	325,639	247,036	572,675
Total Liabilities	862,571	305,511	1,168,082
NET ASSETS			
Fund Balances: Unreserved			
Undesignated	2,823,912	3,280,043	6,103,955
Total Fund Balance	2,823,912	3,280,043	6,103,955
Total Liabilities and Fund Balance	\$3,686,483	3,585,554	7,272,037
Amounts reported for governmental ac are different because: Capital assets used in governmenta not reported as assets in govern the accumulated depreciation is	al activities are not fi mental funds. The o	nancial resources and there	efore, are
Certain long-term liabilities which ar are not recognized: Net long-ter	e not due and payal	•	(7,006,000)
Net Position of Governmental Activities	S		\$7,276,487

See Independent Auditors' Report

See Accompanying Notes to Financial Statements

PIONEER TECHNOLOGY CENTER, SCHOOL DISTRICT NO. 13 KAY COUNTY, OKLAHOMA

COMBINING STATEMENT OF REVENUES, EXPENDITURES, AND CHANGES IN FUND BALANCE GOVERNMENTAL FUNDS

FOR THE YEAR ENDED JUNE 30, 2017

	Govern Fund	Totals	
	11		
	General	Puilding	(Memorandum
REVENUES:	General	Building	Only)
Property Taxes	\$4,672,354	2.287,365	6,959,719
Tuition & Fees	592,437	_,,	592,437
Charges for ServicesInstructional	377,680		377,680
Other Local Sources	262,732	2,002	264,734
Investment Income	6,896	10,212	17,108
State Sources	2,115,809	281	2,116,090
Federal Sources	831,176		831,176
Total Revenues Collected	8,859,084	2,299,860	11,158,944
EXPENDITURES:			
Instruction	3,805,727	266,995	4,072,722
Support Services	3,878,263	577,795	4,456,058
Non-Instructional Services	484,459	1,621	486,080
Facilities Aquisition & Construction Services		243,224	243,224
Debt Service		1,105,431	1,105,431
Decrease in Compensated Absences	(3,167)		(3,167)
Decrease in Consumable Inventory	8,713		8,713
Other Outlays	577		577
Student Aid	303,876_		303,876
Total Expenditures	8,478,448	2,195,066	10,673,514
Revenues Over (Under) Expenditures	380,636	104,794	485,430
OTHER FINANCING SOURCES (USES):			
Estopped Warrants	240		240
Return of Assets	482		482
Deobligation of Prior Year Funds	84,836	91,797	176,633
Total Other Financing Sources (Uses):	85,558	91,797	177,355
Revenue and Other Sources Over (Under)			
Expenditures and Other Uses	466,194	196,591	662,785
Fund Balance Unreserved, Beginning of Year	3,340,803	3,082,559	6,423,362
Fund Balance Unreserved, End of Year	\$3,806,997	3,279,150	7,086,147

Net Change in Fund Balances-Governmental Funds

\$662,785

Capital outlays to purchase or build capital assets are reported in governmental funds as expenditures. However, for governmental activities those costs are shown in the statement and allocated over their estimated useful lives as annual depreciation expenses in the statement of revenues, expenditures, and changes in net position. This is the amount by which depreciation exceeds capital outlays in the period:

Change in Capital Assets--Net Purchases Depreciation

381,717 (469,835)

Changes in Net Position of Governmental Activities

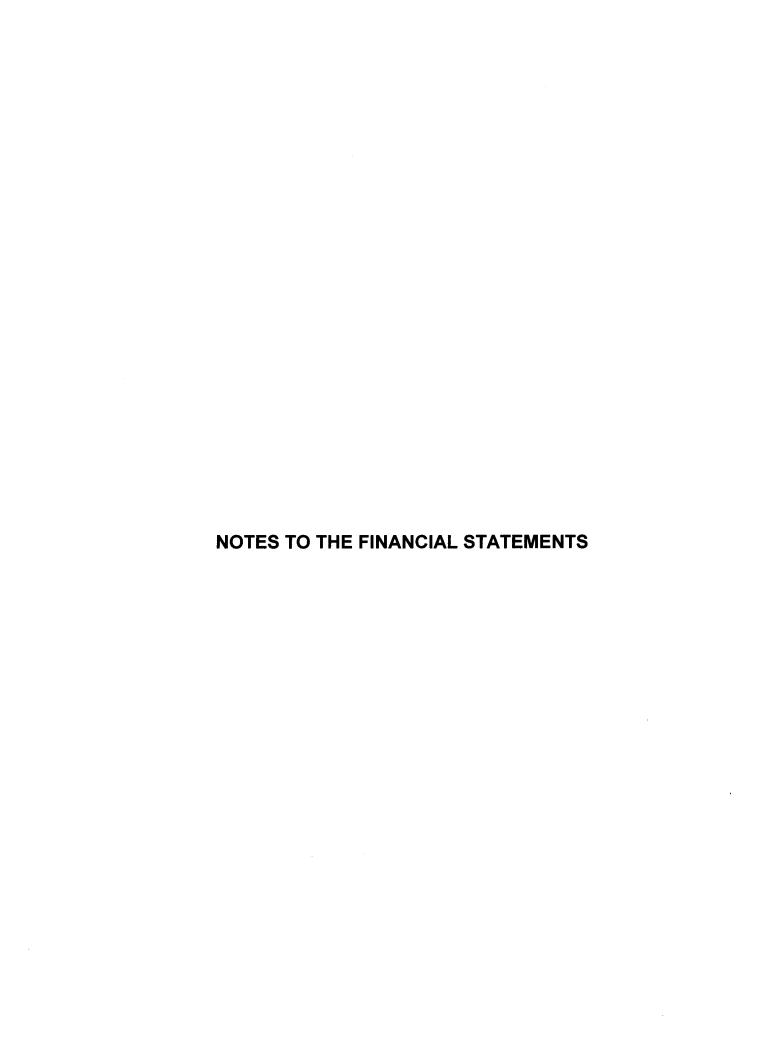
\$574,667

The accompanying notes to the basic financial statements are an integral part of this statement.

PIONEER TECHNOLOGY CENTER, DISTRICT NO. 13 KAY COUNTY, OKLAHOMA STATEMENT OF NET POSITION TRUST AND AGENCY FUNDS JUNE 30, 2017

	ACTIVITY FUND	TOTALS (Memorandum Only)
<u>ASSETS</u>		
Cash and Cash Equivalents	\$25,462	25,462
Total Assets	\$25,462	25,462
LIABILITIES AND FUND EQUITY Liabilities		0
Total Liabilities	0	0
Fund Equity: Restricted for Student Activities	25,462	25,462
Total Fund Equity	25,462	25,462
Total Liabilities and Fund Equity	\$25,462	25,462

The notes to the financial statements are an integral part of this statement.



1. Summary of Significant Accounting Policies

The government-wide financial statements of the Pioneer Technology Center, School District No. 13, (the "District") have been prepared in accordance with generally accepted accounting principles. However, the other supplementary information has prepared in accordance with a regulatory basis prescribed by the State Department of Education, which is a comprehensive basis of accounting other than generally accepted accounting principles. The more significant of the District's accounting policies are described below.

A. Reporting Entity

The District is a corporate body for public purposes created under Title 70 of the Oklahoma Statutes and, accordingly, is a separate entity for operating and financial reporting purposes. The District is part of the public school system of Oklahoma under the general direction and control of the Oklahoma Department of Career and Technology Education and is financially dependent on support from the State of Oklahoma. The general operating authority for the public school system is the Oklahoma School Code contained in Title 70, Oklahoma Statutes.

The governing body of the District is the Board of Education composed of elected members. The appointed superintendent is the executive officer of the District.

In evaluating how to define the district for financial reporting purposes, management has considered all potential component units. The decision to include a potential component unit in the reporting entity was made by applying the criteria established by the Governmental Accounting Standards Board (GASB). The basic --but not the only --criterion for including a potential component unit within the reporting entity is the governing body's ability to exercise oversight responsibility. The most significant manifestation of this ability is financial interdependency. Other manifestations of the ability to exercise oversight responsibility include, but are not limited to, the selection of governing authority, the designation of management, the ability to significantly influence operations and accountability for fiscal matters. A second criterion used in evaluating potential component units is the scope of public service. Application of this criterion involves considering whether the activity benefits the District and/or its citizens, or whether the activity is conducted within the geographic boundaries of the District and is generally available to its patrons. A third criterion used to evaluate potential component units for inclusion or exclusion from the reporting entity is the existence of special financing relationships, regardless of whether the District is able to exercise oversight responsibilities. Based upon the application of these criteria, there are no potential component units included in the District's reporting entity.

1. Summary of Significant Accounting policies - continued

B. Basic Financial Statements

New Reporting Standard

In June 1999, the GASB issued Statement No.34 "Basic Financial Statements and Management's Discussion and Analysis for State and Local Government." This statement establishes new financial reporting requirements for state and local governments throughout the United States. It creates new information and restructures much of the information that governments have presented in the past. Comparability with reports issued in all prior years is affected.

The government-wide financial statements (i.e., the statement of net assets and the statement of activities) report information on all of the non-fiduciary activities of the primary government. For the most part, the effect of interfund activity has been removed from these statements. Governmental activities are normally supported by taxes and intergovernmental revenues.

The statement of activities demonstrates the degree to which the direct expenses of a given function or segment are offset by program revenues. Direct expenses are those that are clearly identifiable with a specific function. Program revenues include: (1) tuition or fees paid by student or citizens of the District, and (2) grants and contributions that are restricted to meeting the operational or capital requirements of a particular function. Taxes and other items, including state aid, that are not properly included among program revenues are reported as general revenues.

Funds are classified into three categories: governmental, proprietary, and fiduciary. Each category, in turn, is divided into separate "fund types."

Governmental Fund Types

Governmental funds are used to account for all or most of a government's general activities, including the collection and disbursement of earmarked monies (special revenue funds), the acquisition or construction of general fixed assets (capital projects funds) and the servicing of general long-term debt (debt service funds).

General Fund - The general fund is used to account for all financial transactions except those required to be accounted for in another fund. Major revenue sources include state and local property taxes and state funding under the Foundation and Incentive Aid Program. Expenditures include all costs associated with the daily operations of the schools except construction and debt service on bonds and other long-term debt. The general fund includes federal and state restricted monies that must be expended for specific programs.

1. Summary of Significant Accounting Policies - continued

B. Basic Financial Statements - continued

<u>Special Revenue Funds</u> - The special revenue funds include the District's Building Fund. The Building Fund consists of monies derived from property taxes levied for the purpose of erecting, remodeling or repairing buildings and for purchasing furniture and equipment.

<u>Debt Service Fund</u> - The debt service fund is normally the District's Sinking Fund and is used to account for the accumulation of financial resources for the payment of general long-term debt principal, interest and related costs. The primary revenue sources are local property taxes levied specifically for debt service and interest earnings from temporary investments.

<u>Capital Projects Funds</u> - The capital projects funds are normally the District's Bond Funds and are used to account for the proceeds of bond sales to be used exclusively for acquiring school sites, constructing and equipping new school facilities, renovating existing facilities and acquiring transportation equipment.

Proprietary Fund Types

Proprietary funds are used to account for activities similar to those found in the private sector, where the determination of net income is necessary or useful to sound financial administration. Goods or services from such activities can be provided either to outside parties (enterprise funds) or to other departments or agencies primarily within the District (internal service funds). The District did not maintain any proprietary funds during the year under review.

Fiduciary Fund Types

Fiduciary funds are used to account for assets held on behalf of outside parties, including other governments, or on behalf of other funds within the District. When these assets are held under the terms of a formal trust agreement, either a nonexpendable trust fund or an expendable trust fund is used. The terms "nonexpendable" and "expendable" refer to whether or not the District is under an obligation to maintain the trust principal. Agency funds generally are used to account for assets that the District holds on behalf of others as their agent and do not involve measurement of results of operations.

<u>Trust and Agency Funds</u> - The trust and agency funds group includes the School Activities Funds which are maintained at various sites throughout the District. The School Activities Funds are used to account for monies collected principally through fundraising efforts of the students and District-sponsored groups. The administration is responsible, under the authority of the Board, for collecting, disbursing and accounting for these activity funds.

1. Summary of Significant Accounting Policies (continued)

B. <u>Basic Financial Statements (continued)</u>

Account Groups

GASB Statement No. 34 eliminates the presentation of account groups, but provides for these records to be maintained and incorporates the information into the governmental column in the government-wide statement of net assets.

Memorandum Only - Total Column

The total column on the general purpose financial statements is captioned "memorandum only" to indicate that it is presented only to facilitate financial analysis. Data in this column does not present financial position, results of operations or cash flows in conformity with generally accepted accounting principles. Neither is such data comparable to a consolidation. Inter-fund eliminations have not been made in the aggregation of this data.

C. Basis of Accounting

Basis of accounting refers to when revenues and expenditures are recognized in the accounts and reported in the financial statements. Basis of accounting relates to the timing of the measurements made, regardless of the measurement focus applied.

In the other supplemental information section, all governmental and expendable trust funds are accounted for using a regulatory basis of accounting. Revenues are recognized when they are received rather than earned under this method of accounting. Also, under the regulatory basis of accounting, expenditures are generally recognized when encumbered or reserved rather than at the time the related fund liability is incurred.

1. Summary of Significant Accounting Policies (continued)

D. Budgets and Budgetary Accounting

The District is required by state law to prepare an annual budget. A preliminary budget must be submitted to the Board of Education by December 31 for the fiscal year beginning the following July 1. If the preliminary budget requires an additional levy, the District must hold an election on the first Tuesday in February to approve the levy. If the preliminary budget does not require an additional levy, it becomes the legal budget. If an election is held and the taxes are approved, then the preliminary budget becomes the legal budget. If voters reject the additional taxes, the District must adopt a budget within the approved tax rate.

A budget is legally adopted by the Board of Education for the General Fund and Special Revenue Funds that includes revenues and expenditures. The budget is prepared on the same basis of accounting as the financial statements. All appropriations lapse at the end of each fiscal year.

Encumbrances represent commitments related to unperformed contracts for goods or services. Encumbrance accounting, under which purchase orders and other commitments of resources are recorded as expenditures of the applicable fund, is utilized in all governmental funds of the District.

E. Assets, Liabilities and Fund Balance

<u>Cash and Cash Equivalents</u> - For the purpose of the financial statements, the District considers all cash on hand, demand deposits and highly liquid investments with an original maturity of three months or less when purchased to be cash and cash equivalents.

<u>Investments</u> - Investments consist of direct obligations of the United States Government and Agencies with maturities greater than three months when purchased. All investments are recorded at cost, which approximates market value.

<u>Property Tax Revenues</u> - The District is authorized by state law to levy property taxes which consist of ad valorem taxes on real and personal property within the District. The County Assessor, upon receipt of the certification of tax levies from the county excise board, extends the tax levies on the tax roll for submission to the county treasurer prior to October 1. The county treasurer must commence tax collection within fifteen days of receipt of the tax rolls. The first half of taxes is due prior to January 1. The second half is due prior to April 1.

If the first payment is not made timely, the entire tax becomes due and payable on January 2. The second half of the taxes becomes delinquent on April 1 of the year following the year of assessment. If not paid by the following October 1, the property is offered for sale for the amount of taxes due. The owner has two years to redeem the property by paying the taxes and penalty owed. If at the end of two years the owner has not done so, the purchaser is issued a deed to the property.

1. Summary of Significant Accounting Policies (continued)

E. Assets, Liabilities and Fund Balance (continued)

<u>Inventories</u> – The District maintained records of its consumable inventories at year end. However, the value of those consumable inventories at June 30, 2017, is not considered to be material to the financial statements.

<u>Fixed Assets and Property, Plant and Equipment</u> Capital assets for the year ended June 30, 2017, were restated as follows:

	Beginning Balance	Increases	Decreases	Ending Balance
Capital Assets	\$ 14,926,060	381,717		15,307,777
Less: Accumulate Depreciation		(469,835)		(7,129,245)
	\$ 8,266,650	0 (88,118)		<u>8,178,532</u>

Long-Term Debt - Long-term debt is recognized as a liability of a governmental fund when due or when resources have been accumulated in the debt service fund for payment early in the following year. For other long-term obligations, only that portion expected to be financed from expendable available financial resources is reported as a fund liability of a governmental fund. The remaining portion of such obligations is reported in the general long-term debt account group. Long-term liabilities expected to be financed from proprietary fund operations are accounted for in those funds.

<u>Fund Balance</u> - Fund Balance represents the funds not encumbered by purchase order, legal contracts or outstanding warrants.

F. Revenue, Expenses and Expenditures

<u>State Revenues</u> - Revenues from state sources for current operations are primarily governed by the state aid formula under the provisions of Article XVIII, Title 70, Oklahoma Statutes. The State Board of Education administers the allocation of state aid funds to school districts based on information accumulated from the districts.

After review and verification of reports and supporting documentation, the State Department of Education may adjust subsequent fiscal period allocations of money for prior years' errors disclosed by review. Normally, such adjustments are treated as reductions or additions of revenue of the year when the adjustment was made.

1. Summary of Significant Accounting Policies (continued)

F. Revenue, Expenses and Expenditures (continued)

The District receives revenue from the state to administer certain categorical educational programs. State Board of Education rules require that revenue earmarked for these programs be expended only for the program for which the money is provided and require that the money not expended as of the close of the fiscal year be carried forward into the following year to be expended for the same categorical programs. The Oklahoma Department of Career and Technology Education requires that categorical educational program revenues be accounted for in the general fund.

<u>Inter-fund Transactions</u> - Quasi-external transactions are accounted for as revenues, expenditures or expenses. Transactions that constitute reimbursements to a fund or expenditures/expenses initially made from it that are properly applicable to another fund, are recorded as expenditures/expenses in the fund that is reimbursed.

All other inter-fund transactions, except quasi-external transactions and reimbursements, are reported as transfers. Nonrecurring or non-routine permanent transfers of equity are reported as residual equity transfers. All other inter-fund transfers are reported as operating transfers. There were no operating transfers or residual equity transfers during fiscal year 2017.

2. Deposits and Investment Risks

Custodial Credit Risk - The District's policy as it relates to custodial credit risk is to secure its uninsured deposits with collateral, valued at no more than market value, at least at a level of 100 percent of the uninsured deposits and accrued interest thereon. The investment policy and state law also limits acceptable collateral to U.S. Treasury and agency securities and direct debt obligations of the state, municipalities, counties, and school districts in the state of Oklahoma, surety bonds, and letters of credit. As required by Federal 12 U.S.C.A., Section 1823(e), all financial institutions pledging collateral to the District must have a written collateral agreement approved by the board of directors or loan committee.

At June 30, 2017, the District was not exposed to custodial credit risk as defined above.

Investment Credit Risk – The District's investment policy limits investments to those allowed in state law applicable to school districts as follows:

a. Direct obligations of the U.S. Government, its agencies and instrumentalities to which the full faith and credit of the U.S. Government is pledged, or obligations to the payment of which the full faith and credit of the State is pledged.

2. Investment Credit Risk (continued)

b. Certificates of deposit or savings accounts that are either insured or secured with acceptable collateral with in-state financial institutions, and fully insured certificates of deposit or savings accounts in out-of-state financial institutions.

Investment Credit Risk (continued) - Investment credit risk is the risk that an issuer or other counterparty to an investment will not fulfill its obligations. The District has no formal policy limiting investments based on credit rating, but discloses any such credit risk associated with their investments. Unless there is information to the contrary, obligations of the U.S. government or obligations explicitly guaranteed by the U.S. government are not considered to have credit risk and do not require disclosure of credit quality.

Investment Interest Rate Risk — Interest rate risk is the risk that changes in interest rates will adversely affect the fair value of an investment. The District's investment policy limits investments to those with short-term maturities, as a means of managing exposure to fair value losses arising from increasing interest rates. The District discloses it exposure to interest rate risk by disclosing the maturity dates of its various investments.

Concentration of Investment Credit Risk – Exposure to concentration of credit risk is considered to exist when investments in any one issuer represent a significant percent of total investments of the District (any over 5 percent are disclosed). Investments issued or explicitly guaranteed by the U.S. government and investments in mutual funds, external investment pools, and other pooled investments are excluded from this consideration. The District's investment policy requires diversification of investments.

At June 30, 2017, the District had no concentration of credit risk as defined above.

3. General Long-Term Debt

State statutes prohibit the District from becoming indebted in an amount exceeding the revenue to be received for any fiscal year without approval by the District's voters. Any bond issues must be properly approved by voters of the District. Approved bonds are required to be fully paid serially within 25 years from the date of issue. The District has <u>no</u> outstanding bond issues at this time.

The District had no other long-term debt for the year ended June 30, 2017, other than any obligations which existed under lease purchase contracts. In accordance with Oklahoma law, lease purchase agreements and other contracts must be affirmed in each subsequent fiscal year in order to remain in effect.

3. General Long-Term Debt---(continued)

On December 1, 2012, the District entered into a \$5,500,000 lease purchase agreement with the Kay County Public Building Authority (an Oklahoma public trust.) The purpose of this agreement is to construct, equip, renovate, remodel, and repair a new Health Sciences Center in ten separate phases. The lease purchase agreement requires Pioneer Technology Center to make annual lease rental payments, in the amount of \$705,431.49, for nine years, commencing on March 15, 2014.

According to the agreement, this obligation is specifically subject to the annual renewals of the lease. It is anticipated that the lease purchase agreement will be renewed annually by the District through fiscal year 2021-2022. Accordingly, this agreement will require a total of \$5,500,000 in base rental payments and \$848,883 in interest payments by the District over the life of the lease.

4. Prior Period Adjustment

The District enhanced its historical fixed asset and depreciation records, to include (both) infrastructure assets and a new depreciation component. As a result, fixed asset and accumulated depreciation balances have been restated for the fiscal year ended June 30, 2017.

The District's beginning net fixed assets increased \$5,323,397 based upon the new asset listings and the revised depreciation summaries. This amount is reflected as a prior period adjustment in the District's financial statements for the year ended June 30, 2017.

5. Retirement Plan – Oklahoma Teacher's Retirement System (OTRS)

Plan Description

The District as the employer, participates in the Oklahoma Teachers Retirement Plan—a cost-sharing multiple-employer defined benefit pension plan administered by the Oklahoma Teachers Retirement System (OTRS). Oklahoma Statutes define all retirement benefits. The authority to establish and amend benefit provisions rests with the State Legislature. OTRS issues a publicly available financial report that can be obtained at www.ok.gov/OTRS.

Benefits Provided:

OTRS provides retirement, disability, and death benefits to members of the plan.

Benefit provisions include:

- Members become 100% vested in retirement benefits earned to date after five years of credited Oklahoma service. Members who joined the System on June 30, 1992 or prior are eligible to retire at maximum benefits when age and years of creditable service total 80. Members joining the System after June 30, 1992 are eligible for maximum benefits when their age and years of creditable service total 90. Members whose age and service do not equal the eligible limit may receive reduced benefits as early as age 55, and at age 62 receive unreduced benefits based on their years of service. The maximum retirement benefit is equal to 2% of final compensation for each year of credited service.
- Final compensation for members who joined the System prior to July 1, 1992 is defined as the average salary for the three highest years of compensation. Final compensation for members joining the System after June 30, 1992 is defined as the average of the highest five consecutive years of annual compensation in which contributions have been made. The final average compensation is limited for service credit accumulated prior to July 1, 1995 to \$40,000 or \$25,000, depending on the member's election. Monthly benefits are 1/12 of this amount. Service credits accumulated after June 30, 1995 are calculated based on each member's final average compensation. Upon the death of a member who has not yet retired, the designated beneficiary shall receive the member's

Oklahoma Teachers' Retirement System (OTRS) (continued)

total contributions plus 100% of interest earned through the end of the fiscal year, with interest rates varying based on time of service. A surviving spouse of a qualified member may elect to receive, in lieu of the aforementioned benefits, the retirement benefit the member was entitled to at the time of death as provided under the Joint Survivor Benefit Option.

- Upon the death of a retired member, the System will pay \$5,000 to the designated beneficiary, in addition to the benefits provided for the retirement option selected by the member.
- A member is eligible for disability benefits after ten years of credited Oklahoma service. The disability benefit is equal to 2% of final average compensation for the applicable years of credited service.
- Upon separation from the system, members' contributions are refundable with interest based on certain restrictions provided in the plan, or by the IRC (Internal Revenue Code).
- Members may elect to make additional contributions to a taxsheltered annuity program up to the exclusion allowance provided under the IRC under Code Section 403(b).

Contributions

The contributions requirements of the Plan are at an established rate determine by Oklahoma Statute, as amended by the Oklahoma Legislature, and are not based on actuarial calculations. Employees are required to contribute 7% percent of their annual pay. Participating employers are required to contribute 9.5% of the employees' annual pay and an additional 7.7% for any employees' salaries covered by federal funds. Contributions to the pension plan from the District were \$444,226.

Pension Liabilities, Pension Expense, Deferred Outflows of Resources, and Deferred Inflows of Resources Related to Pensions

At June 30, 2017, the District reported a liability of \$9,467,540 for its proportionate share of the net pension liability. The net pension liability was measured as of June 30, 2016, and the total pension liability used to calculate

Oklahoma Teachers' Retirement System (OTRS) – (continued)

the net pension liability was determined by an actuarial valuation as of that date. The District's proportion of the net pension liability was based on the District's contributions received by the pension plan relative to the total contributions received by pension plan for all participating employers as of June 30, 2016. Based upon this information, the District's proportion was 0.11298937%.

For the year ended June 30, 2017, the District recognized pension expense of \$292,780. At June 30, 2017, the District reported deferred outflows of resources and deferred inflows of resources related to pensions from the following sources:

	 ferred Outflows Resource	Deferred of Resou	
Differences between expected and actual experience	\$ 	\$	218,916
Changes of assumption	1,135,456		
Net difference between pro- jected and actual earnings on Pension plan investments	1,100,774		
District contributions subsequent to the measurement date	 444,226		
Total	\$ 2,680,456	\$	218,916

Oklahoma Teachers' Retirement System (OTRS) (continued)

The \$444,226 reported as deferred outflows of resources related to pensions resulting from District contributions subsequent to the measurement date will be recognized as a reduction of the net pension liability in the year ended June 30, 2018. Other amounts reported as deferred outflows of resources and deferred inflows of resources related to pensions will be recognized in pension expense as follows:

Year ended June 30th	Year	ended	June	30th
----------------------	------	-------	------	------

2018	\$ (338,876)
2019	(338,876)
2020	(692,187)
2021	(551,297)
2022	 (96,078)
	\$ (2	,017,314)

Oklahoma Teachers' Retirement System (OTRS) (continued)

Actuarial Assumptions

The total OTRS pension liability as of June 30, 2016, was determined based on an actuarial valuation prepared as of that date, using the following actuarial assumptions:

- Actuarial Cost Method Entry Age
- Amortization Method Level Percentage of Payroll
- Inflation 2.50%
- Salary Increases Composed of 3.25% inflation, plus a servicerelated component ranging from 0% to 8% based upon years of service.
- Investment Rate of Return 7.50%
- Retirement Age Experience-based table of rates based on age, service, and gender. Adopted by the Board in May 2015 in conjunction with the five year experience study for the period ending June 30, 2014.
- Mortality RP-2000 Combined Mortality Table, projected to 2016 using Scale AA, multiplied by 60% for males and 50% for females.

	Target Asset	Long-Term Expected Real
Asset Class	Allocation	Rate of Return
Domestic All Cap Equity*	7.0%	6.2%
Domestic Large Cap Equity	10.0%	5.8%
Domestic Mid Cap Equity	13.0%	6.3%
Domestic Small Cap Equity	10.0%	7.0%
International Large Cap Equity	11.5%	6.6%
International Small Cap Equity	6.0%	6.6%
Core Plus Fixed Income	17.5%	1.6%
High-yield Fixed Income	6.0%	4.9%
Private Equity	5.0%	8.3%
Real Estate**	7.0%	4.5%
Master Limited Partnerships	7.0%	7.7%
Total	100.0%	

*The Domestic All Cap Equity total expected return is a combination of 3 rates – US large cap, US mid cap and US small cap.

**The Real Estate total expected return is a combination of US direct real estate (unlevered) and US value added real estate (unlevered.)

Discount Rate

A single discount rate of 7.5% was used to measure the total pension liability as of June 30, 2016. This single discount rate was based solely on the expected rate of return on pension plan investments of 7.5%. Based on the stated assumptions and the projection of cash flows, the pension plan's fiduciary net position and future contributions were projected to be available to finance all projected future benefit payments of current plan members. Therefore, the long-term expected rate of return on pension plan investments was applied to all periods of projected benefit payments to determine the total pension liability. The projection of cash flows used to determine this single discount rate assumed that plan member and employer contributions will be made at the current statutory levels and remain a level percentage of payrolls. The projection of cash flows also assumed that the State's contribution plus the matching contributions will remain a constant percent of projected member payroll based on the past five years of actual contributions.

Sensitivity of the Net Pension Liability to Changes in the Discount Rate

The following presents the net pension liability of the employers calculated using the discount rate of 7.5%, as well as what the Plan's net pension liability would be if it were calculated using a discount rate that is 1 percentage point lower (6.5%) or 1 percentage point higher (8.5%) than the current rate:

	1% Decrease	Current Discount	1% Increase
	6.5%	Rate 7.5%	<u>8.5%</u>
Employers' net pension liability	\$12,394,499	\$ 9,467,540	\$ 7,017,730

Pension plan fiduciary net position

Detailed information about the pension plan's fiduciary net position is available in the separately issued financial report of the OTRS; which can be located at www.ok.gov/OTRS.

PIONEER TECHNOLOGY CENTER SCHOOL DISTRICT NO. 13 NOTES TO FINANCIAL STATEMENTS FOR THE YEAR ENDED JUNE 30, 2017

6. Risk Management and Litigation

The District is exposed to various risks of losses related to torts; theft of, damage to, and destruction of assets; errors and omissions; injuries to employees; and natural disasters. Therefore, insurance coverage is obtained from various insurance carriers.

Management estimates that the amount of actual or potential claims against the District as of June 30, 2017, will not materially affect the financial condition of the District. Therefore, none of the Districts funds contain any provisions for these types of losses.

7. Contingencies

Amounts received or receivable from grantor agencies are subject to audit and adjustment by grantor agencies. Any disallowed claims, including amounts already collected, may constitute a liability of the applicable funds. The amount, if any, of expenditures which may be disallowed by the grantor cannot be determined at this time although the District expects such amounts, if any, to be immaterial.

8. Surety Bonds

The District's Superintendent, Director of Finance, and Financial Aids Officer were each bonded by the Ohio Casualty Insurance Company, (bond number 3548426) in the amount of \$100,000.00. This bond also covers certain other listed individuals. The total amount of coverage was \$322,000.00.

9. Use of Estimates

The preparation of financial statements in conformity with generally accepted accounting principles requires management to make estimates and assumptions that affect the reported amounts of assets and liabilities and disclosure of contingent assets and liabilities at the date of the financial statements and the reported amounts of revenues and expenses during the reporting period. Accordingly, actual results could differ from those estimates.

10. Subsequent Events

Subsequent events have been evaluated through January 23, 2018, which is the date the financial statements were issued.

SUPPORTING SCHEDULES AND REPORTS REQUIRED BY GOVERNMENTAL AUDITING STANDARDS

PIONEER TECHNOLOGY CENTER NO. 13 KAY COUNTY, OKLAHOMA SCHEDULE OF DISTRICT'S PROPORTIONATE SHARE OF THE NET PENSIONS LIABILITY AND SCHEDULE OF DISTRICT CONTRIBUTIONS FOR THE YEAR ENDED JUNE 30, 2017

SCHEDULE OF DISTRICT'S PROPORTIONATE SHARE OF THE NET PENSION LIABILITY

	<u>2017</u>	<u>2016</u>	2015
District's Proportion of the Net Pension Liability	0.1130%	0.1189%	0.1183%
District's Proportionate Share of the Net Pension Liability	\$9,467,540	\$7,218,291	\$6,365,460
District's Covered-Employee Payroll	\$4,675,886	\$4,737,538	\$4,754,206
District's Proportionate Share of the Net Pension Liability as a percentage of its covered-employee payroll	202%	152%	134%
Plan fiduciary net position as a percentage of total pension liability	62.24%	70.31%	72.43%

Notes to Schedule:

Only these years are presented because ten year data is not yet available.

The amounts presented for each fiscal year were determined as of June 30th of the prior year.

SCHEDULE OF DISTRICT'S CONTRIBUTIONS

	<u>2017</u>	<u>2016</u>	<u>2015</u>
Contractually Required Contributions	\$444,226	\$450,068	\$451,650
Contributions in Relation to the Contractulally Required Contributions	444,226	<u>450,068</u>	<u>451,650</u>
Contribution Deficiency (Excess)	<u>\$0</u>	\$0	\$0
District's Covered-Employee Payroll	\$4,675,886	\$4,737,538	\$4,754,206
Contribution as a Percentage of Covered-Employee Payroll	9.50%	9.50%	9.50%

Notes to Schedule:

Only these years are presented because ten year data is not yet available.

PIONEER TECHNOLOGY CENTER DISTRICT NO. 13 KAY COUNTY, OKLAHOMA

COMBINED STATEMENT OF REVENUES, EXPENDITURES, AND CHANGES IN FUND BALANCE BUDGET AND ACTUAL - GENERAL FUND AND BUDGETED SPECIAL REVENUE FUNDS - REGULATORY BASIS FOR THE YEAR ENDED JUNE 30, 2017

_		General Fund			Special Revenue	
-	Budget	Actual	Variance Favorable (Unfavorable)	Budget	Actual	Variance Favorable (Unfavorable)
REVENUES:						
Local Sources	\$5,560,472	5,741,633	181,161	2,264,154	2,216,049	(48,105)
State Sources	2,102,207	2,115,809	13,602		281	281
Federal Sources	766,788	803,273	36,485			0
Total Revenues	8,429,467	8,660,715	231,248	2,264,154	2,216,330	(47,824)
EXPENDITURES :						
Instruction	4,275,607	3,805,727	469,880	409,814	266,995	142,819
Support Services	4,502,799	4,029,709	473,090	908,263	577,796	330,467
Non-Instructional Services	572,220	484,459	87,761	5,000	1,621	3,379
Facilities Acquisition & Construction			0	410,000	243,224	166,776
Student Aid	413,914	303,876	110,038			
Other Outlays	3,500	577	2,923	1,105,431	1,105,431	0
Other Uses	903,000		903,000	2,435,064		2,435,064
Total Expenditures	10,671,040	8,624,348	2,046,692	5,273,572	2,195,067	3,078,505
Revenues Over (Under) Expenditures	(2,241,573)	36,367	2,277,940	(3,009,418)	21,263	3,030,681
OTHER FINANCING SOURCES (USES	١٠					
Return of Assets	<i>,</i> .	482	482			0
Estopped Warrants		240	240			0
Deobligation of Prior Year Funds		84,836	84,836		91,796	91,796
Total Other Financing Sources (Uses)	0	85,558	85,558	0	91,796	91,796
Revenue and Other Sources Over (Under) Expenditures and Other Uses	(2,241,573)	121,925	2,363,498	(3,009,418)	113,059	3,122,477
	0.044.570	0.044.570	•	2,000,440	2 000 440	0
Fund Balance, Beginning of Year	2,241,573	2,241,573	0	3,009,418	3,009,418	0
Fund Balance, End of Year	\$0	2,363,498	2,363,498	0	3,122,477	3,122,477

The notes to financial statements are an integral part of this statement.



PIONEER TECHNOLOGY CENTER SCHOOL DISTRICT NO. 13 KAY COUNTY, OKLAHOMA SCHEDULE OF FEDERAL FINANCIAL ASSISTANCE - REGULATORY BASIS FOR THE YEAR ENDED JUNE 30, 2017

	Federal CFDA Number	Program or Award Amount	Cash/ Beginning Balance at July 1, 2016	Federal Receipts	Federal Expenditures	Cash/ Ending Balance at June 30, 2017
U.S. Department of Education:						
(Direct Programs)	0.4.000	****				
Pell Grantscurrent	84.063	\$284,614		276,609	284,614	(8,005)
Pell Grantsprior	84.063	5.040	(14,447)	14,447	5 000	(F.000)
Federal Work Study	84.033	5,912		0.000	5,080	(5,080)
SEOG	84.007	6,914		6,082	6,914	(832)
subtotal		297,440	(14,447)	297,138	296,608	(13,917)
Passed Through Oklahoma Department of Career and Technology Education:						
Carl Perkins Secondarycurrent	84.048	85,418		57,732	85,418	(27,686)
Carl Perkins Secondaryprior	84.048		(34,119)	34,119		
Carl PerkinsTech Centers That Work	84.048	12,000		11,104	11,104	
TANFcurrent	93.558	197,187		149,938	196,631	(46,693)
TANFprior	93.558		(38,731)	38,731		
Bid Assistance	12.002	14,524		14,524	14,524	
subtotal		309,129	(72,850)	_ 306,148	307,677	(74,379)
Passed Through Oklahoma State Department of Education:						
Adult Basic Educationcurrent	84.002	113,792		49,401	90,678	(41,277)
Adult Basic Educationprior	84.002		(65,818)	65,818		
Adult Basic EducationEL / Civics	84.002	12,047		6,190	11,149	(4,959)
Adult Basic EducationEL / Civics-prior	84.002		(3,114)	3,114		
Adult Basic EducationCorrections	84.002	11,014		3,629	8,604	(4,975)
TANF/ABE	93.558	51,000		42,500	46,750	(4,250)
Child and Adult Care Food Program	10.558	13,399		13,399	13,399	
subtotal		201,252	(68,932)	184,051	170,580	(55,461)
Total Federal Assistance		\$807,821	(156,229)	787,337	774,865	(143,757)

The District did not elect to use the 10% de minimis indirect cost rate allowed by the Uniform Guidance.

The District's Carl Perkins program includes pass thru awards to other subrecipients.

See accompanying letters and notes to financial statements.

PIONEER TECHNOLOGY CENTER SCHOOL DISTRICT NO. 13 KAY COUNTY, OKLAHOMA COMBINED STATEMENT OF ASSETS AND LIABILITIES - REGULATORY BASIS (ALL FUND TYPES) JUNE 30, 2017

	Governmental Fund Types		Totals
	General	Building	(Memorandum Only)
<u>ASSETS</u>			
Cash and Cash Equivalents	\$3,105,257	3,427,988	6,533,245
Total Assets	\$3,105,257	3,427,988	6,533,245
<u>LIABILITIES</u>			
Warrants Payable Reserved for Encumbrances	\$416,120 325,639	58,475 247,036	474,595 572,675
Total Liabilities	741,759	305,511	1,047,270
FUND EQUITY			
Fund Balances: Unreserved			
Undesignated	2,363,498	3,122,477	5,485,975
Total Fund Balance	2,363,498	3,122,477	5,485,975
Total Liabilities and Fund Equity	\$3,105,257	3,427,988	6,533,245

The notes to the financial statements are an integral part of this statement.

PIONEER TECHNOLOGY CENTER SCHOOL DISTRICT NO. 13 KAY COUNTY, OKLAHOMA COMBINED STATEMENT OF REVENUES, EXPENDITURES, AND CHANGES IN FUND BALANCE - REGULATORY BASIS ALL GOVERNMENTAL FUND TYPES FOR THE YEAR ENDED JUNE 30, 2017

	Governmental Fund Types		Totals
	General	Special Revenue	(Memorandum Only)
REVENUES:			
Local Sources	\$5,741,633	2,216,049	7,957,682
State Sources	2,115,809	281	2,116,090
Federal Sources	803,273		803,273
Total Revenues	8,660,715	2,216,330	10,877,045
EXPENDITURES:			
Instruction	3,805,727	266,995	4,072,722
Support Services	4,029,709	577,796	4,607,505
Non-Instructional Services	484,459	1,621	486,080
Facilities Aquisition & Construction Services		243,224	243,224
Other Outlays	577	1,105,431	1,106,008
Student Aid	303,876		303,876
Bank Charges			0
Total Expenditures	8,624,348	2,195,067	10,819,415
Revenues Over (Under) Expenditures	36,367	21,263	57,630
OTHER FINANCING SOURCES (USES):			
Return of Assets	482		482
Estopped Warrants	240		240
Deobligation of Prior Year Funds	84,836_	91,796	176,632
Total Other Financing Sources (Uses):	85,558	91,796	177,354
Revenue and Other Sources Over (Under)			
Expenditures and Other Uses	121,925	113,059	234,984
Fund Balance Unreserved, Beginning of Year	2,241,573	3,009,418	5,250,991
Fund Balance Unreserved, End of Year	\$2,363,498	3,122,477	5,485,975

The notes to the financial statements are an integral part of this statement.

PIONEER TECHNOLOGY CENTER - DISTRICT NO. 13 KAY COUNTY, OKLAHOMA SCHOOL ACTIVITY FUNDS - RECEIPTS, TRANSFERS DISBURSEMENTS AND SUBACCOUNT BALANCES - STATUTORY BASIS JULY 1, 2016 TO JUNE 30, 2017

	Balance	Total		Total	Balance
	7/01/16	<u>Deposits</u>	Transfers	Disbursements	6/30/17
Interest	\$279.04	8.68		0.00	287.72
Petty Cash	0.00	200.62		200.62	0.00
Student Council	4,845.51	23,236.41		16,111.55	11,970.37
Vending Machines	10,986.76	5,298.89		3,314.53	12,971.12
Bookstore Revenue	0.00	170,647.18		170,647.18	0.00
Equipment Sales (Surplus)	0.00	17,955.28		17,955.28	0.00
Facilities Rental	0.00	0.00		0.00	0.00
GED Testing Fees	0.00	4,107.96		4,107.96	0.00
Incubator Rents	0.00	16,089.87		16,089.87	0.00
Incubator Utilities	0.00	3,041.10		3,041.10	0.00
Misc Reimbursements	0.00	12,254.21		12,254.21	0.00
Resale (Cafeteria, Cosmo)	0.00	82,306.91		82,306.91	0.00
Shop Revenue(Child Care)	0.00	98,996.87		98,996.87	0.00
Tuition Day	0.00	220,563.49		220,563.49	0.00
Tuition AT&D	0.00	106,824.25		106,824.25	0.00
Tuition IT&D	0.00	85,938.46		85,938.46	0.00
Tuition Safety	0.00	229,039.94		229,039.94	0.00
Share Local	0.00	247,461.21		247,461.21	0.00
ABE/GED Scholarships	232.50	0.00		0.00	232.50
•					
Total	\$16,343.81	1,323,971.33	0.00	1,314,853.43	25,461.71

The notes to the financial statements are an integral part of this statement.

ACCOUNTANT'S PROFESSIONAL LIABILITY INSURANCE AFFIDAVIT

PIONEER TECHNOLOGY CENTER, SCHOOL DISTRICT NO. 13 KAY COUNTY, OKLAHOMA ACCOUNTANT'S PROFESSIONAL LIABILITY INSURANCE AFFIDAVIT FOR THE YEAR ENDED JUNE 30, 2017

State of Oklahoma)
County of Oklahoma)

The undersigned auditing firm of lawful age, being first duly sworn on oath says that said firm had in full force and effect Accountant's Professional Liability Insurance in accordance with the "Oklahoma Public School Audit Law" at the time of audit contract and during the entire audit engagement with Pioneer Technology Center, School District No. 13 for the audit year 2016-2017.

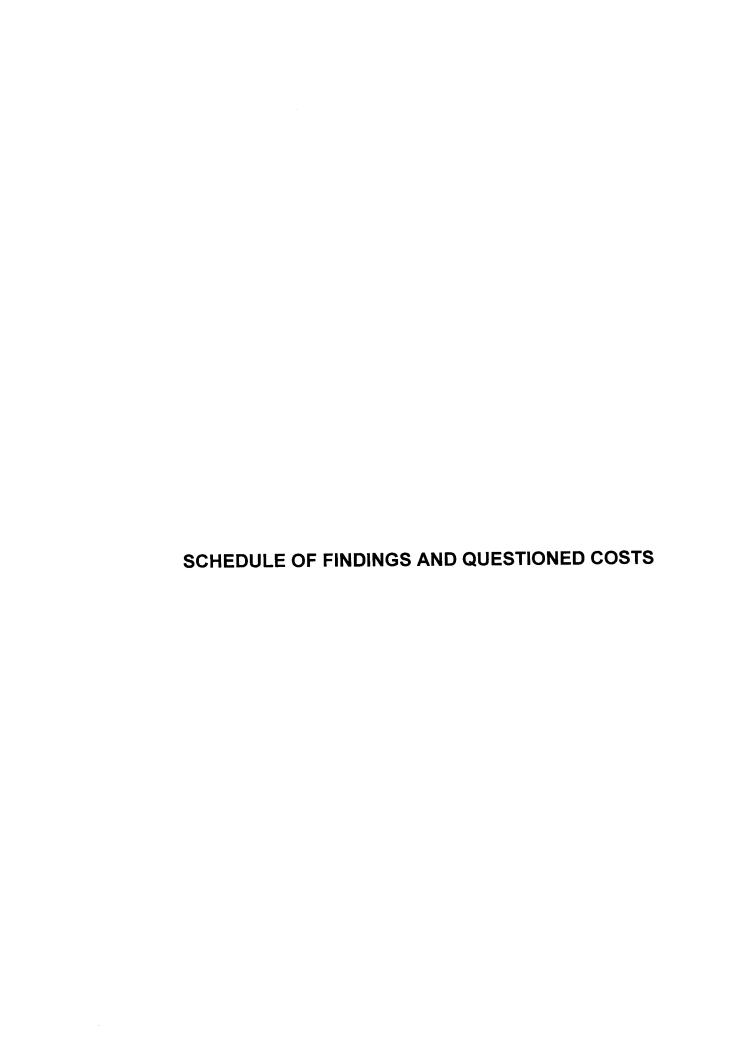
PUTNAM & COMPANY, PLLC

Jerry W. Putnam, CPA

Subscribed and sworn to before me this 23rd day of January, 2018.

Notary Public / Commission No. 03903504

AMY ZIEMBA
Notary Public in and for the
State of Oldehoams
Commission #03003504
My Commission expires #04/8019



PIONEER TECHNOLOGY CENTER, SCHOOL DISTRICT NO. 13 KAY COUNTY, OKLAHOMA SCHEDULE OF FINDINGS AND QUESTIONED COSTS FOR THE YEAR ENDED JUNE 30, 2017

Section I – Summary of Auditors' Results

Financial	Statements	

Type of auditors' report issued:	Unqualified
Internal control over financial reporting: * Material weakness(es) identified? * Significant Deficiency(ies) identified not considered to be material weakness	YesX_ No s(es)? YesX_ None Reported
Noncompliance material to financial statement	ent noted? Yes _X_ No
Federal Awards	
Internal control over major programs: * Material weakness(es) identified? * Significant Deficiency(ies) identified not considered to be material weaknes	YesX _ N o s(es)?YesX _ N one Reported
Type of auditors' report issued on compliant Major programs:	ce for Unmodified
Any audit findings disclosed that are require be reported in accordance with the Uniform Guidance?	ed toYesX_ No
Identification of major programs: <u>CFDA Number</u>	Name of Federal Program
84.063 84.033 84.007	Pell Grants Federal Work Study SEOG
Dollar threshold used to distinguish between A and type B programs	n type \$750,000
Auditee qualified as low-risk auditee?	XYes No

PIONEER TECHNOLOGY CENTER, SCHOOL DISTRICT NO. 13 KAY COUNTY, OKLAHOMA SCHEDULE OF FINDINGS AND QUESTIONED COSTS FOR THE YEAR ENDED JUNE 30, 2017

Section II – Findings Relating to the Financial Statements

None

Section III - Findings and Questioned Costs for Federal Awards

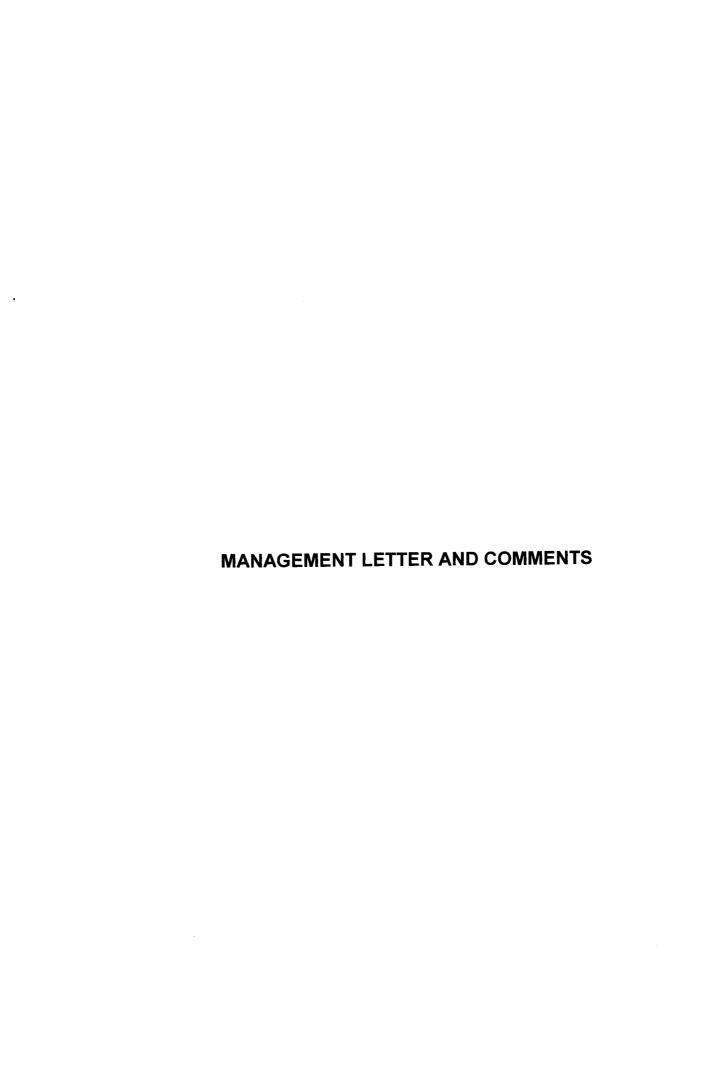
N/A

Section IV – Status of Prior Year Audit Findings

None related to the financial statements or questioned costs for federal awards.

Section V - Management's Corrective Action Plan

N/A



PUTNAM & COMPANY, PLLC

Certified Public Accountants 169 E. 32ND EDMOND, OKLAHOMA 73013 (405) 348-3800 Fax (405) 348-3846

January 23, 2018

The Honorable Board of Education Pioneer Technology Center, School District No. 13 Kay County, Oklahoma

We have audited the financial statements of Pioneer Technology Center, School District No. 13, Kay County, Oklahoma, as of and for the year ended June 30, 2017, as listed in the table of contents, and have issued our report thereon dated January 23, 2018. As a part of our audit, we made a study and evaluation of the District's system of internal accounting control to the extent we considered necessary solely to determine the nature, timing and extent of our auditing procedures. Our study and evaluation was more limited than would be necessary to express an opinion on the system of internal accounting control taken as a whole, and we do not express such an opinion.

During our audit we did not encounter any matters involving material or immaterial weaknesses in internal accounting control and /or the documentation of expenditures. The memorandum that accompanies this letter summarizes our findings regarding those matters. This letter does not affect our report dated January 23, 2018, on the financial statements of Pioneer Technology Center, School District No. 13.

We will review the status of these comments during our next audit engagement. We would be pleased to discuss these comments in further detail at your convenience, to perform any additional study of these matters or to assist you in implementing the recommendations.

We also wish to express our appreciation of the courteous attention and cooperation which we received from staff members during our engagement.

Sincerely,

Jerry W. Putnam, CPA

ShOutnam

PUTNAM & COMPANY, PLLC

PIONEER TECHNOLOGY CENTER, SCHOOL DISTRICT NO. 13 KAY COUNTY, OKLAHOMA MANAGEMENT LETTER COMMENTS FOR THE YEAR ENDED JUNE 30, 2017

PRIOR YEAR'S COMMENTS AND RECOMMENDATIONS:

All prior year comments and recommendations have been resolved.

CURRENT YEAR'S COMMENTS AND RECOMMENDATIONS:

REVIEW OF APPROPRIATED FUND TRANSACTIONS

Our review of purchase orders and payment documentation indicated that the District was doing an excellent job of obtaining and maintaining supporting documentation for its payments. The District's staff was able to provide information to resolve any questions that were developed by our samples.

REVIEW OF ACTIVITY FUND TRANSACTIONS

Our review of purchase orders and payment documentation indicated that the District was doing an excellent job of obtaining and maintaining supporting documentation for its payments. The District's staff was able to provide information to resolve any questions that were developed by our samples.

REVIEW OF FIXED ASSETS AND DEPRECIATION RECORDS

The District made significant improvements to its fixed asset and depreciation records, to include (both) its infrastructure assets and a new depreciation component. As a result, fixed asset and accumulated depreciation balances were restated for this fiscal year. The District's beginning net fixed assets increased \$5,323,397, based upon the revised asset listings and depreciation summaries. This amount is reflected as a prior period adjustment in the District's financial statements for the year ended June 30, 2017. Now that the District has established comprehensive fixed asset and depreciation records, we recommend that additional personnel and resources should be devoted, as needed, to the process of maintaining and updating these records throughout the fiscal year (whenever fixed assets are acquired or retired.)

DISTRICT'S RESPONSE TO AUDIT COMMENTS AND RECOMMENDATIONS

The District has received the findings and recommendations and will review current procedures in order to implement any necessary changes.