# ANNUAL FINANCIAL REPORT INDEPENDENT SCHOOL DISTRICT NO. 27 YUKON PUBLIC SCHOOL DISTRICT CANADIAN COUNTY, OKLAHOMA JULY 1, 2017 TO JUNE 30, 2018

#### YUKON PUBLIC SCHOOLS INDEPENDENT SCHOOL DISTRICT NO. 27 CANADIAN COUNTY, OKLAHOMA JUNE 30, 2018

#### TABLE OF CONTENTS

#### INDEPENDENT AUDITOR'S REPORT

#### **COMBINED FINANCIAL STATEMENTS**

Combined Statement of Assets, Liabilities, and Equity – Regulatory Basis All Fund Types and Account Groups

Combined Statement of Revenues Collected, Expenditures Paid, and Changes in Fund Balances – Regulatory Basis – All Governmental Fund Types

Combined Statement of Revenues, Expenditures and Changes in Fund Balances –
Budget and Actual – Regulatory Basis – Budgeted Governmental Fund Types
Notes to Combined Financial Statements

#### OTHER SUPPLEMENTARY INFORMATION

Combining Statements of Assets, Liabilities, and Fund Balances – Regulatory Basis—All Special Revenue Funds

Combining Statements of Revenues Collected, Expenditures Paid, and Changes in Fund Balances – Regulatory Basis – All Special Revenue Funds

Combining Statement of Revenues, Expenditures, and Changes in Fund Balances-Budget and Actual – Regulatory Basis – All Special Revenue Funds

Combining Statements of Assets, Liabilities, and Fund Balances – Regulatory Basis—All Capital Project Funds

Combining Statements of Revenues Collected, Expenditures Paid, and Changes in Fund Balances – Regulatory Basis – All Capital Project Funds

Combining Statements of Assets, Liabilities, and Fund Balances – Regulatory Basis—Trust and Agency Funds

Combining Statements of Revenues Collected, Expenditures Paid, and Changes in Fund Balances – Regulatory Basis – Trust and Agency Funds

Combining Statement of Changes in Cash Balances – Regulatory Basis – Activity Funds

#### Supporting Schedules

Schedule of Federal Awards Expended Statutory, Fidelity, and Honesty Bonds

#### INTERNAL CONTROL AND COMPLIANCE REPORTS

Independent Auditor's Report on the Internal Control over Financial Reporting and on Compliance and Other Matters Based on an Audit of Financial Statements Performed in Accordance with Government Auditing Standards

Independent Auditor's Report on Compliance for Each Major Federal Program and on Internal Controls over Required by the Uniform Guidance

SCHEDULE OF FINDINGS AND QUESTIONED COSTS

ACCOUNTANTS' PROFESSIONAL LIABILITY INSURANCE AFFIDAVIT

MANAGEMENT LETTER COMMENTS/ MANAGEMENT'S RESPONSE

#### YUKON PUBLIC SCHOOLS INDEPENDENT SCHOOL DISTRICT NO. 27 CANADIAN COUNTY, OKLAHOMA JULY 1, 2017 TO JUNE 30, 2018

#### SCHOOL DISTRICT BOARD MEMBERS

Suzanne Cannon
Leonard Wells
Jeff Behymer
Rex Van Meter
Karen Youngblood (July 1, 2017 to March 2, 2018)
Don Rowe (March 2, 2018 to June 30, 2018)

#### SUPERINTENDENT OF SCHOOL DISTRICT

William Jason Simeroth

CLERK OF THE BOARD

Jeff Behymer

SCHOOL DISTRICT TREASURER

Jim Fenrick

#### **PUTNAM & COMPANY, PLLC**

CERTIFIED PUBLIC ACCOUNTANTS 169 S.E. 32<sup>ND</sup> EDMOND, OKLAHOMA 73013 (405) 348-3800 Fax (405) 348-3846

#### INDEPENDENT AUDITOR'S REPORT

October 11, 2018

The Honorable Board of Education Yukon School District No. 27 Canadian County, Oklahoma

#### Report on the Financial Statements

We have audited the accompanying combined fund type and account group financial statements-regulatory basis of Yukon School District No. 27, Canadian County, Oklahoma, as of and for the year ended June 30, 2018, as listed in the table of contents.

#### Management's Responsibility for the Financial Statements

Management is responsible for the preparation and fair presentation of these financial statements in accordance with financial reporting regulations prescribed or permitted by the Oklahoma State Department of Education as described in Note 1, to meet the financial reporting requirements of the State Oklahoma; this includes determining that the regulatory basis of accounting is an acceptable basis for the preparation of the financial statements in the circumstances. Management is also responsible for the design, implementation, and maintenance of internal control relevant to the preparation and fair presentation of financial statements that are free from material misstatement, whether due to fraud or error.

#### Auditor's Responsibility

Our responsibility is to express an opinion on these financial statements based on our audit. We conducted our audit in accordance with auditing standards generally accepted in the United States of America and the standards applicable to financial audits contained in *Government Auditing Standards*, issued by the Comptroller General of the United States. Those standards require that we plan and perform the audit to obtain reasonable assurance about whether the financial statements are free of material misstatement.

An audit involves performing procedures to obtain audit evidence about the amounts and disclosures in the financial statements. The procedures selected depend on the auditor's judgment, including the assessment of the risks of material misstatement of the financial statements, whether due to fraud or error. In making those risk assessments, the auditor considers internal control relevant to the entity's preparation and fair presentation of the financial statements in order to design audit procedures that are appropriate in the circumstances, but not for the purpose of expressing an opinion on the effectiveness of the entity's internal control. Accordingly, we express no such opinion. An audit also includes evaluating the appropriateness of accounting policies used and the reasonableness of significant accounting estimates made by management, as well as evaluating their overall presentation of the financial statements.

We believe that the audit evidence we have obtained is sufficient and appropriate to provide a basis for our adverse and qualified audit opinions.

#### Basis for Adverse Opinion on U.S. Generally Accepted Accounting Principles

As described in Note 1 to the financial statements, to meet the financial requirements of the Oklahoma State Department of Education, the financial statements are prepared by the District, on the basis of the financial reporting regulations prescribed or permitted by the Oklahoma State Department of Education, which is a basis of accounting other than accounting principles generally accepted in the United States of America. The effects on the financial statements of the variances between the regulatory basis of accounting described in Note 1 and accounting principles generally accepted in the United States of America, although not reasonably determined, are presumed to be material.

#### Adverse Opinion of U.S. Generally Accepted Accounting Principles

In our opinion, because the significance of the matter discussed in the "Basis for Adverse Opinion on U.S. Generally Accepted Accounting Principles" paragraph, the financial statements referred to in the first paragraph do not present fairly, in accordance with accounting principles generally accepted in the United States of America, the financial position of the District as of June 30, 2017, or the revenues, expenses, and changes in net position and where applicable cash flows thereof for the year then ended.

#### Basis for Qualified Opinion on Regulatory Basis of Accounting

The financial statements referred to above do not include the general fixed asset account group, which is a departure from the regulatory basis of accounting prescribed or permitted by the Oklahoma State Department of Education noted above. The amount that should be recorded in the general fixed asset account group is not known.

#### Qualified Opinion on Regulatory Basis of Accounting

In our opinion, except for the effects of the matter described in the "Basis for Qualified Opinion on Regulatory Basis of Accounting" paragraph, the combined financial statements referred to the first paragraph present fairly, in all material respects, the assets, liabilities and fund balances arising from regulatory basis transactions of each fund type and account group of the District, as of June 30, 2017, and the revenues collected and expenditures paid and encumbered for the year then ended, on the regulatory basis of accounting described in Note 1.

#### **Other Matters**

#### Other supplemental information

Our audit was conducted for the purpose of forming opinions on the fund type and the account group financial statements – regulatory basis within the combined financial statements. The combining statement – regulatory basis and other schedules as listed in the table of contents, under other supplementary information, are presented for purposes of additional analysis and are not a required part of the combined financial statements – regulatory basis of the District. The schedule of expenditures of federal awards is presented for purposes of additional analysis as required by *Title 2 U.S Code of Federal Regulations (CFR) Part 200, Uniform Administrative Requirements, Cost Principles, and Audit Requirements for Federal Awards*, and is also not a required part of the basic financial statements.

The combining statements – regulatory basis and other supplementary information, including the schedule of expenditures of federal awards, are the responsibility of the management and were derived from and relate directly to the underlying accounting records used to prepare the combined financial statements – regulatory basis. Such information has been subjected to the auditing procedures applied in the audit of the fund type and account group financial statements within the combined financial statements – regulatory basis and certain additional procedures, including comparing and reconciling such information directly to the underlying accounting and other records used to prepare the financial statements or to the financial statements themselves, and the other additional procedures in accordance with auditing standards generally accepted in the United States of America. In our opinion, the combined statements – regulatory basis and the other supplementary information, including the schedule of expenditures of federal awards, are fairly stated in all material

respects in relation to the combined financial statements – regulatory basis taken as a whole on the regulatory basis of accounting described in Note 1.

#### Other Reporting Required by Government Auditing Standards

In accordance with Government Auditing Standards, we have also issued our report dated October 17, 2017 on our consideration of the District's internal control over financial reporting an on our tests of its compliance with certain provisions of laws, regulations, contracts and grant agreements and to other matters. The purpose of that report is to describe the scope of our testing of internal control over financial reporting and compliance and the results of that testing, and not to provide an opinion on the internal control over financial reporting or on compliance. That report is an integral part of an audit performed in accordance with Government Auditing Standards in considering the District's internal control over financial reporting and compliance.

Putnam & Company, PLLC

COMBINED FINANCIAL STATEMENTS

### YUKON SCHOOL DISTRICT NO. 27 CANADIAN COUNTY, OKLAHOMA COMBINED STATEMENT OF ASSETS AND LIABILITIES (ALL FUND TYPES AND ACCOUNT GROUPS) - REGULATORY BASIS JUNE 30, 2018

		Governmental	Fund Types		Fiduciary Fund Types	Account Groups	Totals
	General	Special Revenue	Debt Service	Capital Projects	Trust and Agency	General Long-Term Debt	(Memorandum Only)
ASSETS  Cash and Cash Equivalents  Amount Available for Debt Service  Amount to be Provided for	\$18 <u>,</u> 252,067	5,147,027	11,525,997	8,173,450	2,362,201	930,409	33,934,745 12,456,406
General Long-Term Debt						34,357,068	34,357,068
Total Assets	\$18,252,067	5,147,027	11,525,997	8,173,450	2,362,201	35,287,477	80,748,219
<u>LIABILITIES</u>							
Warrants Payable Reserved for Encumbrances	\$7,487,110 896,417	2,564,298 45,470		367,467 389,797	80,482		10,499,357 1,331,684
Long-Term Debt	090,417	45,470		369,797			1,551,004
Bonds Payable			10,473,750			33,451,250	43,925,000
Interest Payable			121,838			1,836,227	1,958,065
Total Liabilities	8,383,527	2,609,768	10,595,588	757,264	80,482	35,287,477	57,714,106
FUND EQUITY							
Fund Equity: Designated for Building Projects		1,211,573					1,211,573
Designated for Child Nutrition Programs		1,325,686					1,325,686
Designated for Debt Service Designated for Capital Projects			930,409	7,416,186			930,409 7,416,186
Designated for Insurance Programs				7,410,100	674,834		674,834
Designated for Unemployement Programs					7,500		7,500
Designated for Student Activities Fund Balance	9,868,540				1,599,385		1,599,385 9,868,540
ruid balance	9,000,040						9,000,040
Total Fund Equity	9,868,540	2,537,259	930,409	7,416,186	2,281,719	0	23,034,113
Total Liabilities and							
Fund Equity	<u>\$18,252,067</u>	<u>5,147,027</u>	11,525,997	<u>8,173,450</u>	2,362,201	35,287,477	80,748,219

#### YUKON SCHOOL DISTRICT NO. 27 CANADIAN COUNTY, OKLAHOMA

#### COMBINED STATEMENT OF REVENUES, EXPENDITURES, AND CHANGES IN FUND BALANCE ALL GOVERNMENTAL FUND TYPES AND SIMILAR TRUST FUNDS - REGULATORY BASIS FOR THE YEAR ENDED JUNE 30, 2018

	Governmental Fund Types				Fiducuary Fund Types	Totals
		Special	Debt	Capital	Trust and	(Memorandum
REVENUES:	General	Revenue	Service	Projects	Agency	Only)
Local Sources	\$14,014,370	1,924,118	10,845,282		4,307,419	31,091,189
Intermediate Sources	2,078,100	1,024,110	10,040,202		4,001,413	2,078,100
State Sources	35,114,056	29,612				35,143,668
Federal Sources	2,405,487	1,913,695				4,319,182
Total Revenues Collected	53,612,013	3,867,425	10,845,282	0	4,307,419	72,632,139
EXPENDITURES:						
Instruction	33,166,417	3 <b>29</b> ,039		671,829		34,167,285
Support Services	19,255,054	1,164,732		1,786,069		22,205,855
Operation of Non-Instructional Services	1,414,304	2,295,718			3,907,252	7,617,274
Facilities Aquisition & Construction Services		708,681		8,358,756		9,067,437
Other Outlays	29,064	1,995				31,059
Other Uses					133,581	133,581
DEBT SERVICE:						
Principal Retirement Interest Paid			10,467,500 505,786			10,467,500 505,786
Total Expenditures	53,864,839	4,500,165	10,973,286	10,816,654	4,040,833	84,195,777
Revenues Over (Under) Expenditures	(252,826)	(632,740)	(128,004)	(10,816,654)	266,586	(11,563,638)
OTHER FINANCING SOURCES (USES):						
Return of Assets	1,515,157	568,363	337,539	18,150,000	14,270	20,585,329
Deobligation of Prior Year Funds	371,059					371,059
Estopped Warrants	2,894	142			667	3,703
Total Other Financing Sources (Uses):	1,889,110	568,505	337,539	18,150,000	14,937	20,960,091
Revenue and Other Sources Over (Under) Expenditures and Other Uses	1,636,284	(64,235)	209,535	7,333,346	281,523	9,396,453
Fund Balance, Beginning of Year	8,232,256	2,601,494	720,874	82,840	2,000,196	13,637,660
Fund Balance, End of Year	\$9,868,540	2,537,259	930,409	7,416,186	2,281,719	23,034,113

#### YUKON SCHOOL DISTRICT NO. 27 CANADIAN COUNTY, OKLAHOMA

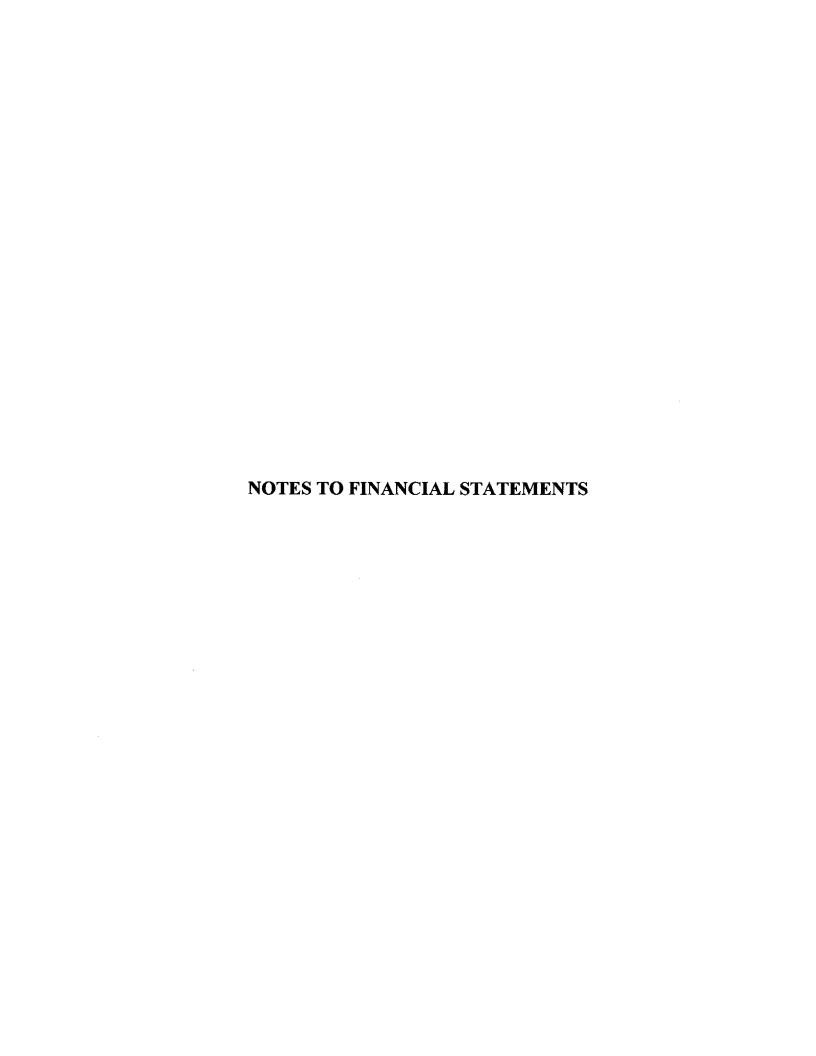
#### COMBINED STATEMENT OF REVENUES, EXPENDITURES, AND CHANGES IN FUND BALANCE

#### **BUDGET AND ACTUAL - REGULATORY BASIS**

#### GENERAL FUND AND BUDGETED SPECIAL REVENUE FUNDS

FOR THE YEAR ENDED JUNE 30, 2018

	General Fund			Special Revenue Funds			
	Original/ Final Budget	Actual	Variance Favorable (Unfavorable)	Original/ Final Budget	Actual	Variance Favorable (Unfavorable)	
REVENUES:			72				
Local Sources	\$12,738,364	14,014,370	1,276,006	1,770,151	1,924,118	153,967	
Intermediate Sources	1,878,887	2,078,100	199,213			0	
State Sources	32,263,785	35,114,056	2,850,271	27,613	29,612	1,999	
Federal Sources	2,491,202	2,405,487	(85,715)	1,725,582	1,913,695	188,113	
Total Revenues Collected	49,372,238	53,612,013	4,239,775	3,523,346	3,867,425	344,079_	
EXPENDITURES :							
Instruction	38,026,994	33,166,417	4,860,577	350,000	329,039	20,961	
Support Services	19,425,000	19,255,054	169,946	2,219,916	1,164,732	1,055,184	
Non-Instructional Services	1,420,000	1,414,304	5,696	3,410,291	2,295,718	1,114,573	
Facilties Acquisition & Construction Services			0	690,000	708,681	(18,681)	
Other Outlays	32,500	29,064	3,436	2,500	1,995_	505	
Total Expenditures	58,904,494	53,864,839	5,039,655	6,672,707	4,500,165	2,172,542	
Revenues Over (Under) Expenditures	(9,532,256)	(252,826)	9,279,430	(3,149,361)	(632,740)	2,516,621	
OTHER FINANCING SOURCES (USES):							
Return of Assets	1,300,000	1,515,157	215,157	547,867	568,363	20,496	
Deobligation of Prior Year Funds		371,059	371,059			0	
Estopped Warrants		2,894	2,894_		142	142	
Total Other Financing Sources (Uses)	1,300,000	1,889,110	589,110	547,867_	568,505	20,638	
Revenue and Other Sources Over							
(Under) Expenditures and Other Uses	(8,232,256)	1,636,284	9,868,540	(2,601,494)	(64,235)	2,537,259	
Fund Balance, Beginning of Year	8,232,256	8,232,256	0	2,601,494	2,601,494	0	
Fund Balance, End of Year	<u>\$0</u>	9,868,540	9,868,540	0	2,537,259	2,537,259	



#### 1. SUMMARY OF SIGNIFICANT ACCOUNTING POLICIES

The basic financial statements of the Yukon Public Schools Independent District No. 27, Canadian County, Oklahoma (the "District") have been prepared in conformity with an other comprehensive basis of accounting as prescribed by the Oklahoma State Department of Education. The more significant of the District's accounting policies are described below.

#### A. Reporting Entity

The District is a corporate body for public purposes created under Title 70 of the Oklahoma statutes and accordingly is a separate entity for operating and financial reporting purposes.

The District is part of the public school system of Oklahoma under the general direction and control of the State Board of Education and is financially dependent on State of Oklahoma support. The general operating authority for the public school system is the Oklahoma School Code contained in Title 70, Oklahoma Statutes.

The governing body of the District is the Board of Education composed of elected members. The appointed superintendent is the executive officer of the District.

In evaluating how to define the district, for financial reporting purposes, management has considered all potential component units. The decision to include a potential component unit in the reporting entity was made by applying the criteria established by the Governmental Accounting Standards Board (GASB). The basic, but not the only, criterion for including a potential component unit within the reporting entity is the governing body's ability to exercise oversight responsibility. The most significant manifestation of this ability is financial interdependency. Other manifestations of the ability to exercise oversight responsibility include, but are not limited to, the selection of governing authority, the designation of management, the ability to significantly influence operations, and accountability for fiscal matters.

A second criterion used in evaluating potential component units is the scope of public service. Application of this criterion involves considering whether the activity benefits the District and/or its citizens, or whether the activity is conducted within the geographic boundaries of the District and is generally available to its patrons.

A third criterion used to evaluate potential component units for inclusion or exclusion from the reporting entity is the existence of special financing relationships, regardless of whether the District is able to exercise oversight responsibilities.

Based upon the application of these criteria, there are no potential component units included in the District's reporting entity.

#### B. Fund Accounting and Description of Funds

The District uses funds and account groups to report on its financial position and the results of its operations. Fund accounting is designed to demonstrate legal compliance and to aid financial management by segregating transactions related to certain district functions or activities.

#### B. <u>Fund Accounting and Description of Funds</u> – (continued)

A fund is a separate accounting entity with a self-balancing set of accounts. An account group, on the other hand, is a financial reporting device designed to provide accountability for certain assets and liabilities that are not recorded in the funds because they do not directly affect net expendable available financial resources.

Funds are classified into three categories: governmental, proprietary and fiduciary. Each category, in turn, is divided into separate "fund types."

#### **Governmental Fund Types**

Governmental funds are used to account for all or most of a government's general activities, including the collection and disbursement of earmarked monies (special revenue funds), the acquisition or construction of general fixed assets (capital projects funds), and the servicing of general long-term debt (debt service funds).

General Fund – The general fund is used to account for all financial transactions, except those required to be accounted for in another fund. Major revenue sources include state and local property taxes and state funding under the Foundation and Salary Incentive Aid program. Expenditures include all costs associated with the daily operations of the schools except for programs funded for building repairs and maintenance, school construction and debt service on bonds and other long-term debt. The general fund includes federal and state restricted monies that must be expended for specific programs.

<u>Special Revenue Fund</u> – The special revenue fund is the District's Building Fund. The Building Fund consists of monies derived from property taxes levied for the purpose of erecting, remodeling, or repairing buildings and for purchasing furniture and equipment.

The Child Nutrition Fund derives monies from State, Federal and local sources.

<u>Debt Service Fund</u> – The debt service fund is the District's Sinking Fund and is used to account for the accumulation of financial resources for the payment of general long-term debt principal, interest and related costs. The primary revenue sources are local property taxes levied specifically for debt service and interest earnings from temporary investments.

<u>Capital Projects Fund</u> – The capital projects fund is the District's Bond Fund and is used to account for the proceeds of bond sales to be used exclusively for acquiring school sites, constructing and equipping new school facilities, renovating existing facilities, and acquiring transportation equipment.

#### Fiduciary Fund Types

Fiduciary funds are used to account for assets held on behalf of outside parties, including other governments, or on behalf of other funds within the District. When these assets are held under the terms of a trust agreement, trust funds are used for their accounting and reporting. Agency funds generally are used to account for assets that the District holds on behalf of others as their agent and do not involve measurement of results of operations.

Agency Fund – The Agency fund is the School Activities fund, which is used to account for monies, collected principally through fundraising efforts of the students and District-sponsored groups. The administration is responsible, under the authority of the Board, of collecting, disbursing and accounting for these activity funds.

#### Account Groups

Account groups are not funds and consist of a self-balancing set of accounts used only to establish accounting control over long-term debt and general fixed assets not accounted for in proprietary funds.

General Long-Term Debt Account Group – This account group was established to account for all long-term debt of the District, which is offset by the amount available in the debt service fund and the amount to be provided in future years to complete retirement of the debt principal. It is also used to account for liabilities for compensated absences and early retirement incentives, which are to be paid from funds provided in future years.

General Fixed Asset Account Group – This account group is used to account for property, plant, and equipment of the school district. The District does not have the information necessary to include this group in its combined financial statements.

Memorandum Only – Total Column - The total column on the general purpose financial statements is captioned "memorandum only" to indicate that it is presented only to facilitate financial analysis. Data in this column does not present financial position, results of operations or cash flows in conformity with generally accepted accounting principles. Neither is such data comparable to a consolidation. Interfund eliminations have not been made in the aggregation of this data.

#### C. Basis of Accounting and Presentation

The District prepares its financial statements in a presentation format that is prescribed by the Oklahoma State Department of Education. This format is essentially the generally accepted form of presentation used by state and local governments prior to the effective date of GASB Statement No. 34, Basic Financial Statements-Management's Discussion and Analysis-for State and Local Governments. This format significantly differs from that required by GASB 34.

The basic financial statements are essentially prepared on a basis of cash receipts and disbursements modified as required by the regulations of the Oklahoma State Department of Education (OSDE) as follows:

- Encumbrances represented by purchase orders, contracts, and other commitments for the expenditure of monies and are recorded as expenditures when approved.
- Investments and inventories are recorded as assets when purchased.
- Capital assets in proprietary funds are recorded when acquired and depreciated over their useful lives.
- Warrants payable are recorded as liabilities when issued.
- Long-term debt is recorded when incurred.
- Accrued compensated absences are recorded as an expenditure and liability when the obligation is incurred.

#### C. <u>Basis of Accounting and Presentation</u> – (continued)

This regulatory basis of accounting differs from accounting principles generally accepted in the United States of America, which require revenues to be recognized when they become available and measurable, or when they are earned, and expenditures or expenses to be recognized when the related liabilities are incurred for governmental fund types; and, when revenues are earned and liabilities are incurred for proprietary fund types and trust funds.

#### D. Budgets and Budgetary Accounting

The District is required by state law to prepare an annual budget. A preliminary budget must be submitted to the Board of Education by December 31 for the fiscal year beginning the following July 1. If the preliminary budget requires an additional levy, the District must hold an election on the second Tuesday in February to approve the levy. If the preliminary budget does not require an additional levy, it becomes the legal budget. If an election is held and the taxes are approved, then the preliminary budget becomes the legal budget. If voters reject the additional taxes, the District must adopt a budget within the approved tax rate.

The District may upon approval by a majority of the electors of the District voting on the question make the ad valorem levy for emergency levy and local support levy permanent. Under current Oklahoma Statutes, a formal budget is required for all funds except for trust and agency funds. Budgets are presented for all funds that include the originally approved budgeted appropriations for expenditures and final budgeted appropriations as adjusted for supplemental appropriations and approved transfers between budget categories.

#### E. Assets, Liabilities, and Fund Equity

<u>Cash and Cash Equivalents</u> – For purposes of the statement of cash flows, the District considers all cash on hand, demand deposits, and highly liquid investments, with an original maturity of three months or less when purchased, to be cash and cash equivalents.

<u>Investments</u> – Investments consist of direct obligations of the United States Government and Agencies with maturities greater than three months when purchased. All investments are recorded at cost, which approximates market value.

<u>Property Tax Revenues</u> – The district is authorized by state law to levy property taxes, which consist of ad valorem taxes on real and personal property within the district. The county assessor, upon receipt of the certification of tax levies from the County Excise Board, extends the tax levies on the tax roll for submission to the County Treasurer prior to October 1. The county treasurer must commence tax collection within fifteen days of receipt of the tax rolls. The first half of taxes are due prior to January 1. The second half is due prior to April 1.

If the first payment is not made timely, the entire tax becomes due and payable on January 2. Second half taxes become delinquent on April 1 of the year following the year of assessment. If not paid by the following October 1, the property is offered for sale for the amount of taxes due. The owner has two years to redeem the property by paying the taxes and penalty owed. If at the end of two years the owner has not done so, the purchaser is issued a deed to the property.

#### E. Assets, Liabilities, and Fund Equity – (continued)

<u>Inventories</u> – The value of consumable inventories at June 30, 2018 is not material to the basic financial statements.

<u>Capital Assets</u> – The accounting treatment over capital assets (property, plant, and equipment) depends on whether the assets are used in governmental fund-type operations or proprietary fund-type operations. Fixed assets used in governmental fund-type operations (general fixed assets) are recorded for as capital outlay expenditures of the governmental fund-type upon acquisition and are recorded as property, plant, and equipment in the General Fixed Asset Account Group. Fixed assets used in proprietary fund-type operations are accounted for as property, plant, and equipment within the proprietary fund itself.

All fixed assets are valued at historical cost, or estimated cost if actual is unavailable, except for donated fixed assets, which are recorded at their estimated fair value at the date of donation.

Depreciation and accumulated depreciation are not reported against general fixed assets.

<u>Compensated Absences</u> – The district provides vacation and sick leave benefits in accordance with Oklahoma Statutes, which provides for annual sick leave and personal business days. Accrued vacation and sick leave benefits are not reflected in the financial statements because such statements are prepared on the regulatory basis of accounting. This practice differs from generally accepted accounting principles.

Vested or accumulated vacation leave that is expected to be liquidated with expendable available financial resources is reported as an expenditure and a fund liability of the governmental fund that will pay it. There are no amounts of vested or accumulated vacation leave that are not expected to be liquidated with expendable available financial resources.

<u>Long-Term Debt</u> – Long-term debt is recognized as a liability of a governmental fund when due or when resources have been accumulated in the debt service fund for payment early in the following year. For other long-term obligations, only that portion expected to be financed from expendable available financial resources is reported as a fund liability of a governmental fund. The remaining portion of such obligations is reported in the general long-term debt account group. Long-term liabilities expected to be financed from proprietary fund operations are accounted for in those funds.

<u>Fund Balance</u> – Fund balance represents the cash and investments not encumbered by purchase order, legal contracts, and outstanding warrants.

#### F. Revenue, Expenses, and Expenditures

<u>State Revenues</u> – Revenues from state sources for current operations are primarily governed by the state aid formula under the provisions of Article XVIII, Title 70, Oklahoma Statutes. The State Board of Education administers the allocation of state aid funds to school districts based on information accumulated from the districts.

#### F. Revenue, Expenses, and Expenditures – (continued)

After review and verification of reports and supporting documentation, the State Department of Education may adjust subsequent fiscal period allocations of money for prior year errors disclosed by review. Normally, such adjustments are treated as reductions or additions of revenue of the year when the adjustment is made.

The District receives revenue from the state to administer certain categorical educational programs. State Board of Education rules require that revenue earmarked for these programs be expended only for the program for which the money is provided. These rules also require that the money not expended as of the close of the fiscal year be carried forward into the following year to be expended for the same categorical programs. The State Department of Education requires that categorical educational program revenues be accounted for in the general fund.

<u>Interfund Transactions</u> – Quasi-external transactions are accounted for as revenues, expenditures or expenses. Transactions that constitute reimbursements to a fund or expenditures/expenses initially made from it that are properly applicable to another fund are recorded as expenditure/expenses in the fund that is reimbursed. All other interfund transactions, except quasi-external transactions and reimbursements, are reported as transfers.

#### 2. DEPOSIT AND INVESTMENT RISKS

Custodial Credit Risk - The District's policy as it relates to custodial credit risk is to secure its uninsured deposits with collateral, valued at no more than market value, at least at a level of 100 percent of the uninsured deposits and accrued interest thereon. The investment policy and state law also limits acceptable collateral to U.S. Treasury and agency securities and direct debt obligations of the state, municipalities, counties, and school districts in the state of Oklahoma, surety bonds, and letters of credit. As required by Federal 12 U.S.C.A., Section 1823(e), all financial institutions pledging collateral to the District must have a written collateral agreement approved by the board of directors or loan committee.

At June 30, 2018, the District was not exposed to custodial credit risk as defined above.

*Investment Credit Risk* – The District's investment policy limits investments to those allowed in state law applicable to school districts as follows:

- a. Direct obligations of the U.S. Government, its agencies and instrumentalities to which the full faith and credit of the U.S. Government is pledged, or obligations to the payment of which the full faith and credit of the State is pledged.
- b. Certificates of deposit or savings accounts that are either insured or secured with acceptable collateral with in-state financial institutions, and fully insured certificates of deposit or savings accounts in out-of-state financial institutions.

Investment Credit Risk (continued) - Investment credit risk is the risk that an issuer or other counterparty to an investment will not fulfill its obligations. The District has no formal policy limiting investments based on credit rating, but discloses any such credit risk associated with their investments. Unless there is information to the contrary, obligations of the U.S. government or obligations explicitly guaranteed by the U.S. government are not considered to have credit risk and do not require disclosure of credit quality.

Investment Interest Rate Risk – Interest rate risk is the risk that changes in interest rates will adversely affect the fair value of an investment. The District's investment policy limits investments to those with a short-term maturities, as a means of managing exposure to fair value losses arising from increasing interest rates. The District discloses it exposure to interest rate risk by disclosing the maturity dates of its various investments.

Concentration of Investment Credit Risk — Exposure to concentration of credit risk is considered to exist when investments in any one issuer represent a significant percent of total investments of the District (any over 5 percent are disclosed). Investments issued or explicitly guaranteed by the U.S. government and investments in mutual funds, external investment pools, and other pooled investments are excluded from this consideration. The District's investment policy requires diversification of investments.

At June 30, 2018, the District had no concentration of credit risk as defined above.

#### 3. INTERFUND RECEIVABLES AND PAYABLES

There were no Interfund receivables or payables at June 30, 2018.

#### 4. GENERAL LONG-TERM DEBT

State statutes prohibit the District from becoming indebted in an amount exceeding the revenue to be received for any fiscal year without approval by the District's voters. Bond issues have been approved by the voters and issued by the District for various capital improvements. These bonds are required to be fully paid serially within 25 years from the date of issue.

#### 4. **GENERAL LONG-TERM DEBT** -(continued)

General long-term debt of the District consists of bonds payable, obligations for compensated absences, and capital leases. Debt service requirements for bonds are payable solely from fund balance and future revenues of the debt service fund.

The following is a summary of the long-term debt transactions of the District for the year ended June 30, 2018:

	Bonds	
	<u>Payable</u>	<u>Total</u>
Balance, July 1, 2017	\$35,555,000	\$ 35,555,000
Additions	18,150,000	18,150,000
Retirements	9,780,000	9,780,000
Balance, June 30, 2018	\$ 43,925,000	 43,925,000

A brief description of the outstanding general obligation bond issues at June 30, 201 forth below:			
	Amount Outstanding		
Independent School District No. 27			
Building Bonds, Series 2018, original			
Issue \$8,175,000, interest rate of 2.00% to 2.5%,			
due in initial installment of \$2,000,000 and			
final payment of \$2,175,000 due June 1, 2023.	\$ 8,175,000		
Independent School District No. 27			
Building Bonds, Series 2017, original			
Issue \$9,975,000, interest rate of 2.0% to 3.0%,			
due in initial installment of \$3,295,000 and			
then annual installments of \$3,340,000, final			
payment of \$3,340,000 due October 1, 2022.	9,975,000		
Independent School District No. 27			
Building Bonds, Series 2016, original			
Issue \$9,950,000, interest rate of 1.30%,			
due in initial installment of \$2,210,000 and			
then annual installments of \$2,580,000, final			
payment of \$2,580,000 due October 1, 2021.	9,950,000		
Independent School District No. 27			
Building Bonds, Series 2015, original			

Building Bonds, Series 2015, original Issue \$11,110,000, interest rate of 1.00% to 2.00%, due in annual installments of \$2,775,000, final payment of \$2,785,000 due October 1, 2020. 8,335,000

#### 4. **GENERAL LONG-TERM DEBT** - (continued)

Independent School District No. 27 Building Bonds, Series 2014, original Issue \$9,135,000, interest rate of 1.00% to 1.30%, due in annual installments of \$2,285,000, final payment of \$2,285,000 due October 1, 2019.

4,570,000

Independent School District No. 27 Building Bonds, Series 2013, original Issue \$11,675,000, interest rate of 2.00%, due in annual installments of \$2,915,000, final payment of \$2,920,000 due October 1, 2018.

2,920,000

TOTAL \$43,925,000

The annual debt service requirements for retirement of bond principal and payment of interest are as follows:

Year ending			
June 30	<b>Principal</b>	<u>Interest</u>	<u>Total</u>
2019	\$ 10,190,000	\$ 828,770	\$ 11,018,770
2020	12,935,000	555,540	13,490,540
2021	10,705,000	352,135	11,057,135
2022	7,920,000	167,245	8,087,245
2023	2,175,000	54,375	2,229,375
	\$ 43,925,000	\$ 1,958,065	\$ 45,883,065

Interest expense on general long-term debt incurred during the current year totaled \$505,786.

#### 5. EMPLOYEE RETIREMENT SYSTEM

#### Basis of Accounting

The System's financial statements are prepared in conformity with accounting principles generally accepted in the United States of America. The financial statements have also been prepared in compliance with the requirements of the Government Accounting Standards Board Statement No. 34.

The financial statements are prepared on the accrual basis of accounting, under which expenses are recorded when the liability is incurred, revenues are recorded in the accounting period they are earned and become measurable, and investment purchases and sales are recorded as of their trade dates. Member and employer contributions are recognized when due, pursuant to formal commitments. Benefits and refunds are recognized when due and payable.

#### 5. EMPLOYEE RETIREMENT SYSTEM (continued)

#### **Funding Policy**

The pension benefit obligation is a standardized disclosure measure of the present value of pension benefits. This pension valuation method reflects the present value of estimated pension benefits that will be paid in future years as a result of employee services performed to date and is adjusted for the effect of projected salary increases. Actuarial valuations are not performed on individual school districts. The nonfunded pension benefit obligation of the System, as determined as part of the latest actuarial valuation indicates a significant unfunded pension benefit obligation.

A participant with five years of creditable service may retire with a normal retirement allowance at the age of sixty-two (62) or with reduced benefits as early as age fifty-five (55). The normal retirement allowance paid monthly for life and then to beneficiaries, if certain options are exercised, equals two percent of the average of the highest three carning years of contributory service multiplied by the number of years of credited service. A participant leaving employment before attaining retirement age, but completing ten years of service, may elect to vest his/her accumulated contributions and defer receipt of a retirement annuity until a later date. When a participant dies in active service and has completed ten years of credited service, the beneficiary is entitled to a death benefit of \$18,000.00 and the participant's contributions plus interest. If the beneficiary is a surviving spouse, the surviving spouse may, in lieu of the death benefit elect to receive, subject to the surviving spousal options, the participant's retirement benefits accrued at the time of death. The contribution rates for the Districts, which are not actuarially determined, and its employees are established by statute and applied to the employee's earnings, plus employer-paid fringe benefits. Employers' contribution of applicable employee earnings was 9.5% for the year ended June 30, 2018.

#### **Annual Pension Cost**

	Contribution	Total Payroll
2018	\$ 3,301,900.57	\$ 34,472,122.73
2017	\$ 3,093,781.32	\$ 32,001,875.70
2016	\$ 3,122,826.97	\$ 32,107,333.54

#### 6. CONTINGENCIES

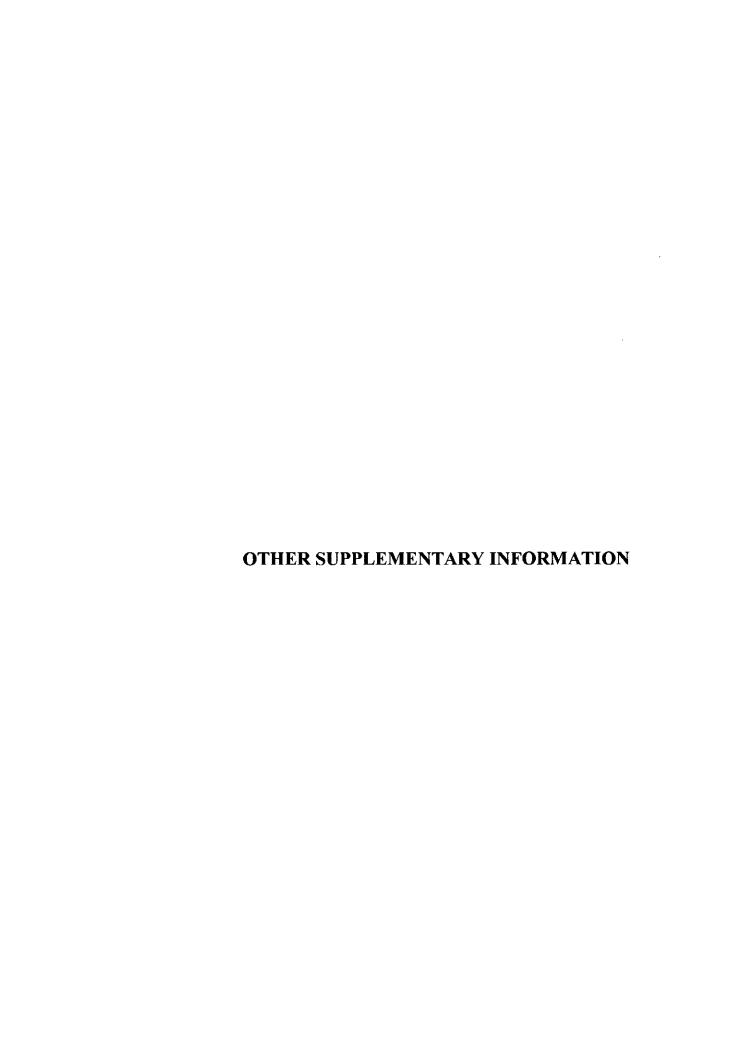
Amounts received or receivable from grantor agencies are subject to audit and adjustment by grantor agencies. Any disallowed claims, including amounts already collected, may constitute a liability of the applicable funds. The amount, if any, of expenditures which may be disallowed by the grantor cannot be determined at this time, although the District expects such amounts, if any, to be immaterial. The District is currently involved in litigation, the results of which are not determinable. Therefore, any fair value of the contingencies cannot be reasonably estimated.

#### 7. RISK MANAGEMENT

The District is exposed to various risks of loss related to torts, theft of, damage to, and destruction of assets, errors and omissions, injuries to employees, employees' health and life, and natural disasters. The District manages these various risks of loss through the purchase of commercial insurance. Management believes such coverage is sufficient to preclude any significant uninsured losses to the District. Settled claims have not exceeded this insurance coverage in any of the past three fiscal years.

#### 8. SUBSEQUENT EVENTS

Subsequent events have been evaluated through October 11, 2018, which is the date the financial statements were issued.



# YUKON SCHOOL DISTRICT NO. 27 CANADIAN COUNTY, OKLAHOMA COMBINING STATEMENT OF ASSETS AND LIABILITIES REGULATORY BASIS SPECIAL REVENUE FUNDS JUNE 30, 2018

	BUILDING FUND	CHILD NUTRITION FUND	TOTALS (Memorandum Only)
<u>ASSETS</u>			
Cash and Cash Equivalents	\$3,716,203	1,430,824	5,147,027
Total Assets	\$3,716,203	1,430,824	5,147,027
LIABILITIES AND FUND EQUITY			
Liabilities:			
Warrants Outstanding	\$2,459,160	105,138	2,564,298
Reserved for Encumbrances	45,470		45,470
Total Liabilities	2,504,630	105,138	2,609,768
Fund Balance:	4.044.550	4.005.000	0.507.050
Unreserved	1,211,573	1,325,686	2,537,259
Total Fund Equity	1,211,573	1,325,686	2,537,259
Total Liabilities and			
Fund Equity	\$3,716,203	1,430,824	5,147,027

# YUKON SCHOOL DISTRICT NO. 27 CANADIAN COUNTY, OKLAHOMA COMBINING STATEMENT OF REVENUES, EXPENDITURES AND CHANGES IN FUND BALANCES - REGULATORY BASIS SPECIAL REVENUE FUNDS FOR THE YEAR ENDED JUNE 30, 2018

	BU <b>IL</b> DING FU <b>N</b> D	CHILD Nutrition Fund	TOTALS (Memorandum Only)
Revenues:			
Local Sources	\$1,924,118		1,924,118
State Sources		29,612	29,612
Federal Sources		1,913,695_	1,913,695
Total Revenues Collected	1,924,118	1,943,307_	3,867,425
Expenditures:			
Instruction	329,039		329,039
Support Services	1,164,732		1,164,732
Operation of Non-Instructional Services		2,295,718	2,295,718
Facilities Acquisition & Construction Services	708,681		708,681
Other Outlays		1,995	1,995_
Total Expenditures	2,202,452	2,297,713	4,500,165
Total Revenues Over (Under) Expenditures	(278,334)	(354,406)	(632,740)
Other Financing Sources (Uses):			
Estopped Warrants	142		142
Return of Assets		568,363	568,363
Total Other Financing Sources (Uses)	142_	568,363	568,505
Excess of Revenues and Other Sources Over			
(Under) Expenditures and Other Uses	(278,192)	213,957	(64,235)
Fund Balance, Beginning of Year	1,489,765	1,111,729	2,601,494_
Fund Balance, End of Year	<b>\$</b> 1,211,573	1,325,686	2,537,259
i dila balance, Ena di Todi	Ψ1, <b>Σ</b> 11,0.0	.,020,000	

#### YUKON SCHOOL DISTRICT NO. 27 CANADIAN COUNTY, OKLAHOMA

### COMBINED STATEMENT OF REVENUES, EXPENDITURES, AND CHANGES IN FUND BALANCE BUDGET AND ACTUAL - BUDGETED SPECIAL REVENUE FUNDS - REGULATORY BASIS FOR THE YEAR ENDED JUNE 30, 2018

_	Building Fund			Child Nutrition Fund			
	Original/ Final Budget	Actual	Variance Favorable (Unfavorable)	Original/ Final Budget	Actual	Variance Favorable (Unfavorable)	
REVENUES:							
Local Sources	\$1,770,151	1,924,118	153,967			0	
State Sources			0	27,613	29,612	1,999	
Federal Sources			0	1,725,582	1,913,695	188,113	
Total Revenues	1,770,151	1,924,118	153,967	1,753,195	1,943,307	190,112	
EXPENDITURES :							
Instruction	350,000	329,039	20,961			0	
Support Services	2,219,916	1,164,732	1,055,184			0	
Operation of Non-Instructional Services	,	.,	0	3,410,291	2,295,718	1,114,573	
Facilities Acquisition & Construction Services	690,000	708,681	(18,681)	,	, .	0	
Other Outlays		<u> </u>	0	2,500	1,995	505	
Total Expenditures	3,259,916	2,202,452	1,057,464	3,412,791	2,297,713	1,115,078	
Revenues Over (Under) Expenditures	(1,489,765)	(278,334)	1,211,431	(1,659,596)	(354,406)	1,305,190	
OTHER FINANCING SOURCES (USES):							
Estopped Warrants		142	142			0	
Return of Assets		· • <u>-</u>	0	547,867	568,363	20,496	
Total Other Financing Sources (Uses)	0	142	142	547,867	568,363	20,496	
Revenue and Other Sources Over							
(Under) Expenditures and Other Uses	(1,489,765)	(278,192)	1,211,573	(1,111,729)	213,957	1,325,686	
, , ,	,	, ,		,			
Fund Balance, Beginning of Year	1,489,765	1,489,765	0	1,111,729	1,111,729	0	
- 181 - F-1-W	<b></b>	4 044 570	4 044 590	•	4.005.000	4.005.000	
Fund Balance, End of Year	\$0	1,211,573	1,211,573	0	1,325,686	1,325,686	

# YUKON SCHOOL DISTRICT NO. 27 CANADIAN COUNTY, OKLAHOMA COMBINING STATEMENT OF ASSETS AND LIABILITIES - REGULATORY BASIS CAPITAL PROJECTS FUNDS JUNE 30, 2018

	BUILDING BOND FUND #37	BUILDING BOND FUND #38	BUILDING BOND FUND #39	TOTALS (Memorandum Only)
ASSETS				
Cash and Cash Equivalents	\$4,797,878	1,833,595	1,541,977	8,173,450
Total Assets	\$4,797,878	1,833,595	1,541,977	8,173,450
LIABILITIES AND FUND EQUITY Liabilities:				
Warrants Outstanding	\$188,960	25,000	153,507	367,467
Reserve for Encumbrances	389,797			389,797
Total Liabilities	578,757	25,000	153,507	757,264
Fund Balance: Unreserved				
Designated for Capital Projects	4,219,121	1,808,595	1,388,470	7,416,186
Total Fund Equity	4,219,121	1,808,595	1,388,470	7,416,186
Total Liabilities and				
Fund Equity	<u>\$4,797,878</u>	1,833,595	1,541,977	8,173,450

# YUKON SCHOOL DISTRICT NO. 27 CANADIAN COUNTY, OKLAHOMA COMBINING STATEMENT OF REVENUES, EXPENDITURES AND CHANGES IN FUND BALANCES - REGULATORY BASIS CAPITAL PROJECTS FUNDS FOR THE YEAR ENDED JUNE 30, 2018

	BUILDING BOND FUND #37	BUILDING BOND FUND #38	BUILDING BOND FUND #39	TOTALS (Memorandum Only)
Revenues:				
Local Sources	\$0			0
Total Revenues Collected	0	0	0	0
Expenditures:				
Instruction	81,779	590,050		671,829
Support Services	166,699		1,619,370	1,786,069
Facilities Acquisition and Construction Services	<u>452,401</u>	7,906,355	<del> </del>	8,358,756
Total Expenditures	700,879	8,496,405	1,619,370	10,816,654
Excess of Revenues Over (Under) Expenditures	(700,879)	(8,496,405)	(1,619,370)	(10,816,654)
Other Financing Sources (Uses)				
Proceeds from Sale of Bonds	4,920,000	10,305,000	2,925,000	18,150,000
Total Other Financing Sources (Uses)	4,920,000	10,305,000	2,925,000	18,150,000
Excess of Revenues and Other Sources Over				
(Under) Expenditures and Other Uses	4,219,121	1,808,595	1,305,630	7,333,346
Fund Balance, Beginning of Year	0	0	82,840	82,840
Fund Balance, End of Year	<b>\$4</b> ,219,121	1,808,595	1,388,470	7,416,186

### YUKON SCHOOL DISTRICT NO. 27 CANADIAN COUNTY, OKLAHOMA COMBINING STATEMENT OF ASSETS AND LIABILITIES - REGULATORY BASIS TRUST AND AGENCY FUNDS JUNE 30, 2018

		EXPENDABLE TRUST FUNDS		AGENCY FUNDS	
	VISION INSURANCE PLAN	UNEMPLOYMENT COMPENSATION INSURANCE	MEDICAL INSURANCE	ACTIVITY FUND	TOTALS (Memorandum Only)
<u>ASSETS</u>					
Cash and Cash Equivalents	\$325,059	7,500	359,820	1,669,822	2,362,201
Total Assets	\$325,059	7,500	359,820	1,669,822	2,362,201
LIABILITIES AND FUND EQUITY					
Liabilities:	0.00.0			<b></b>	
Warrants Outstanding Reserved for Encumbrances	\$10,045			70,437	80,482 0
Total Liabilities	10,045	0	0	70,437	80,482
Fund Balance:					
Unreserved	315,014	7,500	359,820	1,599,385	2,281,719
Total Fund Equity	315,014	7,500	359,820	1,599,385	2,281,719
Total Liabilities and Fund Equity	\$325,059	7,500	359,820	1,669,822	2,362,201

# YUKON SCHOOL DISTRICT NO. 27 CANADIAN COUNTY, OKLAHOMA COMBINING STATEMENT OF REVENUES, EXPENDITURES AND CHANGES IN FUND BALANCES - REGULATORY BASIS TRUST AND AGENCY FUNDS FOR THE YEAR ENDED JUNE 30, 2018

	VISION INSURANCE PLAN	EXPENDABLE TRUST FUNDS UNEMPLOYMENT COMPENSATION INSURANCE	MEDICAL INSURANCE	AGENCY FUNDS ACTIVITY FUND	TOTALS (Memorandum Only)
Revenues:	<b>*</b> 440.440	7.500	450.000	2 000 842	4 207 440
Local Sources	\$140,143	7,500	159,933	3,999,843	4,307,419
Total Revenues Collected	140,143	7,500	159,933	3,999,843	4,307,419
Expenditures: Operation of Non Instructional Services				3,907,252	3,907,252
Other Uses	120,774		12,807		133,581
Total Expenditures	120,774	0	12,807	3,907,252	4,040,833
Other Financing Sources (Uses): Return of Assets Estopped Warrants				14,270 667	14,270 667
Total Other Financing Sources (Uses)	0	0	0	14,937	14,937
Excess of Revenues and Other Sources Over (Under) Expenditures and Other Uses	19,369	7,500	147,126	107,528	281,523
Fund Balance, Beginning of Year	295,645	0	212,694	1,491,857	2,000,196
Fund Balance, End of Year	\$315,014	7,500	359,820	1,599,385	2,281,719

# YUKON SCHOOL DISTRICT NO. 27 CANADIAN COUNTY, OKLAHOMA COMBINING STATEMENT OF CHANGES IN ASSETS AND LIABILITIES REGULATORY BASIS - ACTIVITY FUND - SUMMARY OF ALL FUND 60 JULY 1, 2017 TO JUNE 30, 2018

Beginning Balance	В	Source 6110 eginning Balance	Source 6140 Estopped	5190				01-1-0	Ending Fund Balance
 7/1/2017		7/1/2017	Checks	Non-Revenue Receipts	Deposits	New	Revenue	Checks & Encumbrances	6/30/2018
\$ 555,055.42	\$	555,055.42	157.26	1,995.00	1,785,193.39	1	,783,041.13	1,777,907.10	562,341.71
157,079.80		157,079.80	0.00	71.50	861,185.75		861,114.25	857,370.75	160,894.80
98,817.82		98,817.82	0.00	4,203.24	228,599.22		224,395.98	179,904.23	147,512.81
384,329.82		384,329.82	0.00	0.00	659,972.98		659,972.98	630,625.17	413,677.63
296,574.49		296,574.49	510.00	8,000.00	479,828.89		471,318.89	461,445.02	314,958.36
\$ 1,491,857.35	\$	1,491,857.35	667.26	14,269.74	4,014,780.23	3	,999,843.23	3,907,252.27	1,599,385.31

# YUKON SCHOOL DISTRICT NO. 27 CANADIAN COUNTY, OKLAHOMA COMBINING STATEMENT OF CHANGES IN ASSETS AND LIABILITIES REGULATORY BASIS - ACTIVITY FUND - ADMINISTRATION July 1, 2017-June 30, 2018

	Source 6110	Source 6140	Source 5120-5190	Source 1211-1990		Ending
	Beginning Balance 7/1/2017	Estopped Checks	Non- Revenue Receipts	New Revenue	Checks & Encumbrances	Fund Balance
Child Nutrition	\$0.00	0.00	1,995.00	1,279,320.08	1,281,315.08	0.00
General Refund Summer Tuition	0.00	0.00	0.00	0.00	0.00	0.00
General Refund - Rent	0.00	0.00	0.00	7,800.00	7,800.00	0.00
General Refund - Helping Hands	0.00	0.00	0.00	0.00	0.00	0.00
Central Elementary	19,777.05	0.00	0.00	23,113.99	27,777.81	15,113.23
Myers Elementary	42,227.79	0.00	0.00	26,149.59	25,869.58	42,507.80
Parkland Elementary	64,153.19	0.00	0.00	57,153.98	49,539.96	71,767.21
Ranchwood Elementary	75,264.57	0.00	0.00	27,765.71	39,377.86	63,652.42
Shedeck Elementary	29,007.58	0.00	0.00	33,643.86	44,640.37	18,011.07
Skyview Elementary	35,846.04	0.00	0.00	61,385.56	53,927.30	43,304.30
Surrey Hills Elementary	39,666.94	0.00	0.00	64,427.96	63,941.27	40,153.63
Independence Elementary School	21,817.59	0.00	0.00	57,579.21	53,244.08	26,152.72
Lakeview Elementary School	38,615.31	0.00	0.00	95,396.29	88,063.86	45,947.74
Helping Hands	1,081.87	0.00	0.00	3,105.00	3,328.40	858.47
Santa's Friends	10,591.59	0.00	0.00	9,746.00	8,751.03	11,586.56
Native American Student Services	0.00	0.00	0.00	0.00	0.00	0.00
Administration	175,005.90	157.26	0.00	36,453.90	30,330.50	181,286.56
OK 529 College Savings Plan	2,000.00	0.00	0.00	0.00	0.00	2,000.00
TOTAL	\$555,055.42	157.26	1,995.00	1,783,041.13	1,777,907.10	562,341.71

### YUKON SCHOOL DISTRICT NO. 27 CANADIAN COUNTY, OKLAHOMA COMBINING STATEMENT OF CHANGES IN ASSETS AND LIABILITIES REGULATORY BASIS - ACTIVITY FUND - ATHLETICS

July 1, 2017 to June 30, 2018

	Source 6110	Source 6140	Source 5120- 5190	Source 1211-1990		
	Beginning Balance	Estopped	Non- Rev <del>e</del> nue	New	Checks &	Ending Fund Balance
	7/1/17	Checks	Receipts	Revenue	Encumbrances	6/30/18
Gates & Receipts - 819001	\$220,377.88	0.00	8,000.00	133,347.71	125,278.08	236,447,51
Football - 819801	0.00	0.00	0.00	10,305.00	10,305.00	0.00
Basketball - 819802	0.00	0.00	0.00	12,059,20	12.059.20	0.00
Athletic Director - 819804	0.00	0.00	0.00	18,407.30	18,407.30	0.00
Baseball - 819805	0.00	90.00	0.00	7,045.00	7,135.00	0,00
Softball - 819806	0.00	60.00	0.00	4,270.15	4,330,15	0.00
Wrestling - 819807	0.00	0.00	0.00	5,925.00	5,925.00	0.00
Tennis - 819808	0.00	0.00	0.00	1,985.00	1,985.00	0.00
Pom Pom - 819909	0.00	0.00	0.00	6,379.05	6,379,05	0.00
Track - 819811	0.00	0.00	0.00	9,265.00	9,265.00	0.00
Volleyball - 819812	0.00	0.00	0.00	4,890.00	4,890.00	0.00
Golf - 819813	0.00	360.00	0.00	7,731.34	8,091.34	0.00
Cross Country - 819814	0.00	0.00	0.00	3,640.00	3,640.00	0.00
Soccer - 819815	0.00	0.00	0.00	3,635.00	3,635.00	0.00
OSSAA State Comp - 819816	0.00	0.00	0.00	2,158.00	2,158.00	0.00
OSSAA Playoffs - 819818	0.00	0.00	0.00	100,332.00	100,332.00	0.00
Pass Thru/Boys Basketball - 819819	100.00	0.00	0.00	13,002.00	12,701.70	400.30
Swimming - 819820	0.00	0.00	0.00	6,678.50	6,678.50	0.00
Pass Thru/ Girls Golf - 819821	196.54	0.00	0.00	5,828.74	3,925.08	2,100.20
Pass Thru/ Tennis - 819822	223.81	0.00	0.00	503.59	553.57	173.83
Pass Thru/ Trainers - 819823	17,106.07	0.00	0.00	13,175.00	11,920.69	18,360.38
Pass Thru/ Boys Track - 819824	3.51	0.00	0.00	0.00	0.00	3.51
Pass Thru/ Football - 819825	2,252.88	0.00	0.00	39,882.96	41,806.00	329.84
Pass Thru/ Softball - 819826	310.28	0.00	0.00	190.00	31.88	468.40
Pass Thru/ Wrestling - 819827	405.51	0.00	0.00	2,000.00	2,087.00	318.51
Pass Thru/ Girls Track - 819828	16.81	0.00	0.00	0.00	0.00	16.81
Pass Thru/ Girls BB - 819829	200.00	0.00	0.00	2,619.72	2,819.40	0.32
Pass Thru/ Baseball - 819831	712.13	0.00	0.00	981.50	1,518.40	175.23
Pass Thru/ Soccer - 819832	0.03	0.00	0.00	0.00	0.00	0.03
Pass Thru/ Boys Golf - 819835	12.67	0.00	0.00	6,406.13	4,759.08	1,659.72
Pass Thru/ Boys CC - 819836	9.33	0.00	0.00	0.00	0.00	9.33
Pass Thru/ Girls CC - 819837	28.34	0,00	0.00	0.00	0.00	28.34
Pass Thru/AD - 819840	54,618.70	0.00	0.00	48,676.00	48,828.60	54,466.10
TOTAL	\$296,574.49	510,00	8,000.00	471,318.89	461,445.02	314,958.36

# YUKON SCHOOL DISTRICT NO. 27 CANADIAN COUNTY, OKLAHOMA COMBINING STATEMENT OF CHANGES IN ASSETS AND LIABILITIES REGULATORY BASIS - ACTIVITY FUND - COMMUNITY EDUCATION July 1, 2017 to June 30, 2018

	Source 6110 Beginning	Source 6140	Source 5120-5190	Source 1211-1990		Ending Fund
	Balance		Non-			Balance
	- /4 /004-	Estopped	Revenue	New	Checks &	c (00 (0040
	7/1/2017	Checks	Receipts	Revenue	Encumbrances	6/30/2018
General Refund - Community Ed	\$0.00	0.00	0.00	55,250.00	55,250.00	0.00
Open Door	0.00	0.00	0.00	734,020.17	734,020.17	0.00
Donations	5,198.47	0.00	0.00	20,074.21	22,166.61	3,106.07
Scholarship - Community Ed	151,881.33	0.00	71.50	51,769.87	45,933.97	157,788.73
TOTAL	\$157,079.80	0.00	71.50	861,114.25	857,370.75	160,894.80

#### YUKON SCHOOL DISTRICT NO. 27 CANADIAN COUNTY, OKLAHOMA COMBINING STATEMENT OF CHANGES IN ASSETS AND LIABILITIES -

#### REGULATORY BASIS - ACTIVITY FUND - HIGH SCHOOL JULY 1, 2017 TO JUNE 30, 2018

	Source 6110 Beginning	Source 6140	Source 5120- 5190	Source 1211-1990		Ending
	Balance 7/1/2017	Estopped Checks	Non-Revenue Receipts	New Revenue	Checks & Encumbrances	Fund Balance 6/30/2018
General Refund - Books/Parkir	0.00	0.00	0.00	13.848.80	13,848.80	0.00
Art	2,664.93	0.00	0.00	7,934.78	6,804.64	3,795.07
ACT Workshop	376.03	0.00	0.00	0.00	0.00	376.03
Band	2,099.42	0.00	0.00	75,909.05	52,986.79	25,021.68
Cheerleaders	9,131.81	0.00	0.00	26,996.00	30,784.19	5,343.62
Biology Club	73.09	0.00	0.00	(57.94)	15.15	0.00
DECA Speech & Debate	10,131.57 1,983.07	0.00 0.00	0.00 0.00	54,357.49 7,222.00	45,874.91 7,390.82	18,614.15 1,814.25
Drama	5,999.07	0.00	0.00	6,067.06	6,316.71	5,749.42
English	2.35	0.00	0.00	0.00	0.00	2.35
FISH	0.00	0.00	0.00	0.00	0.00	0.00
FCA	0.00	0.00	0.00	0.00	0.00	0.00
Transition Center	2,807.18	0.00	0.00	2,985.58	3,027.60	2,765.16
Social Studies	0.00	0.00	0.00	2,631.15	2,077.93	553.22
FFA FGS: 4	2,397.09	0.00	0.00	34,816.09	35,017.68	2,195.50
FCCLA French	5,2 <b>54.74</b> 9 <b>1</b> 7.51	0.00 0.00	0.00 0.00	8,332.37 0.00	9,075.36 118.23	4,511.75 799.28
Academic Services	39,171.92	0.00	0.00	39,995.40	35,597.57	43,569.75
Book Club	2.79	0.00	0.00	0.00	0.00	2.79
Horticulture	3,473.20	0.00	0.00	4,049.00	3,633.16	3,889.04
YHS Library	1,916.43	0.00	0.00	2,122.49	2,116.82	1,922.10
YHS Carpentry	1,840.43	0.00	0.00	3,390.89	3,022.17	2,209.15
Yukon Academic Team	240.95	0.00	0.00	0.00	0.00	240.95
Junior Class	19,967.24	0.00	0.00	29,567.53	26,441.28	23,093.49
LAICEPS	7,372.53	0.00	0.00	9,134.34	8,154.41	8,352.46
Physics Club	147.57	0.00	0.00	(3.27)	144.30	0.00
National Honor Society Pom Pon	3,455.57 1,306.07	0.00 0.00	0.00 0.00	2,742.10 14,667.50	4,405.79 13,474.95	1,791.88 2,498.62
Psychology Club	53.50	0.00	0.00	14,667.30 557.00	538.00	72.50
Physical Education	81.20	0.00	0.00	0.00	18.00	63.20
Renaissance	0.00	0.00	0.00	0.00	0.00	0.00
ASL	2.00	0.00	0.00	0.00	0.00	2.00
Science	7,276.47	0.00	0.00	6,548.91	11,048.43	2,776.95
Senior Class	4,508.27	0.00	0.00	5,632.00	5,664.50	4,475.77
Spanish	893.41	0.00	0.00	20.00	212.24	701.17
Student Council	52,356.41	0.00	0.00	56,520.35	62,481.97	46,394.79
FCCLA/FACS Vocal	8,348.47 11,617.20	0.00 0.00	0.00 0.00	5,496.16 105,283.03	5,698.21 104,801.31	8,146.42 12,098.92
Leadership	131.96	0.00	0.00	11,801.31	10,750.00	1,183.27
Yukon Network News	0.00	0.00	0.00	0.00	0.00	0.00
Yearbook/Journalism	15,537.53	0.00	0.00	57,966.00	64,701.08	8,802.45
Woodworking	974.21	0.00	0.00	250.00	722.63	501.58
Rodeo Club	87.90	0.00	0.00	0.00	0.00	87.90
WAC (World Awareness Club)	0.00	0.00	0.00	0.00	0.00	0.00
Rugby Football Club	4.54	0.00	0.00	0.00	0.00	4.54
Yukon Reading Council BPA	3,660.97 843.57	0.00 0.00	0.00 0.00	0.00 2,415.89	0.00 2,206.54	3,660.97 1,052.92
High School	76,552.70	0.00	0.00	52,044.03	44.724.50	83,872.23
Encouragement	2.918.08	0.00	0.00	765.00	735.25	2,947.83
Scholarship - ACME Fence	1,075.33	0.00	0.00	0.00	0.00	1,075.33
Angela Barnard Memi	500.00	0.00	0.00	0.00	500.00	0.00
Scholarship - Ath Meml Fund	9,022.68	0.00	0.00	88.24	750,00	8,360.92
Scholarship - Gamsjager	10,605.00	0.00	0.00	110.30	0.00	10,715.30
Scholarship - Gene Cranfill	10,579.48	0.00	0.00	88.24	500.00	10,167.72
Scholarship - Glenn Symes Mer		0.00	0.00	0.00	643.25	0.00 250.00
Janiking Scholarship Landon Burger Meml Scholarsh	250.00	0.00 0.00	0.00 0.00	0.00 0.00	0.00 0.00	2,500.00
Mathena Energy Scholarship	2,500.00 1,131.05	0.00	0.00	5,000.00	1,000.00	5,131.05
Scholarship - Steiskal	21,947.61	0.00	0.00	209.57	300.00	21,857.18
YHS AMSF ckg - YNB	16,294.47	0.00	0.00	168.54	0.00	16,463.01
Scholarship - Mazzio's	200.00	0.00	0.00	0.00	0.00	200.00
Scholarsip - Silva	1,000.00	0.00	0.00	2,000.00	2,000.00	1,000.00
Scholarship - Mazzio's	0.00	0.00	0.00	300.00	300.00	0.00
Scholarship - Rattle	0.00	0.00	0.00	0.00	0.00	0.00
TOTAL	\$ 384,329.82	0.00	0.00	659,972.98	630,625.17	413,677.63

# YUKON SCHOOL DISTRICT NO. 27 CANADIAN COUNTY, OKLAHOMA COMBINING STATEMENT OF CHANGES IN ASSETS AND LIABILITIES REGULATORY BASIS - ACTIVITY FUND - MIDDLE SCHOOL July 1, 2017 to June 30, 2018

	Source 6110	Source 6140	Source 5120-5190	Source 1211-1990		
	Beginning Balance	Estopped	Non- Revenue	New	Checks &	Ending Fund Balance
	7/1/2017	Checks	Receipts	Revenue	Encumbrances	6/30/2018
General Refund	\$0.00	0.00	0.00	0.00	0.00	0.00
Art	1,460.47	0.00	0.00	2,326.46	1,844.90	1,942.03
Cheerleaders	8,119.38	0.00	0.00	18,708.65	15,058.18	11,769.85
Excalibur	485.09	0.00	0.00	0.00	0.00	485.09
Gifted	4,995.12	0.00	0.00	0.00	1,091.08	3,904.04
Library	15,818.04	0.00	0.00	94,365.52	80,761.28	29,422.28
PE Fund	10,720.11	0.00	0.00	7,387.32	9,633.56	8,473.87
Academic Team	193.61	0.00	0.00	316.00	280.00	229.61
Science Fund	4,993.06	0.00	0.00	5,241.25	2,638.62	7,595. <del>69</del>
Student Council	6,343.69	0.00	0.00	23.00	405.81	5,960.88
Spanish Club	509.58	0.00	0.00	0.00	0.00	509.58
French	62.48	0.00	0.00	0.00	0.00	62.48
School Store	799.24	0.00	0.00	0.00	0.00	799.24
Tech Ed	985.86	0.00	0.00	6,871.55	789.17	7,068.24
Vocal Music	4,045.85	0.00	0.00	7,852.40	9,303.32	2,594.93
Gym Pop Machine	298.23	0.00	0.00	0.00	159.35	138.88
Principal's	37,584.99	0.00	0.00	80,604.83	56,206.13	61,983.69
Sunshine	1,403.02	0.00	0.00	0.00	0.00	1,403.02
FCCLA	0.00	0.00	4,203.24	699.00	1,732.83	3,169.41
TOTAL	\$98,817.82	0.00	4,203.24	224,395.98	179,904.23	147,512.81

#### YUKON SCHOOL DISTRICT NO. 27 CANADIAN COUNTY, OKLAHOMA SCHEDULE OF FEDERAL FINANCIAL ASSISTANCE FOR THE YEAR ENDED JUNE 30, 2018

	Project <u>Code</u>	Federal CFDA Number	Program or Award Amount	Cash/ Beginning Balance at July 1, 2017	Federal Receipts	Direct Costs	Federal Expenditures Indirect Costs	Federal Expenditures	Cash/ Ending Balance at June 30, 2018
Direct Funding:									
Title IX Indian Education Title IX Indian Education - Prior Year	561 799	84.060 84.060	\$176,770.00	(106,528.68)	47,002.76 106,528.68	170,462.70	6,307.30	176,770.00	(129,767.24) 0.00
Sub-total	155	64.000	176,770.00	(106,528.68)	153,531.44	170,462.70	6,307.30	176,770.00	(129,767.24)
									( == 1, = 1, = 1)
<u>U.S. Department of Education;</u> Passed through the Department of Education:									
Title !	511	84.010	673,465.59		264,178.76	585,556.07	8,783.34	594,339.41	(330,160.65)
Title I - Prior Year	799	84.010		(240,186.74)	240,186.74	0.00			0.00
Title I, Academic Achievment Award	517	84.010	70,292.25	70,292.25		70,292.25		70,292.25	0.00
Title II, Part A	541	84.367	162,827,42		33,037.06	136,486.44	2,047.30	138,533.74	(105,496.68)
Title II, Part A - Prior Year	799	84.367		(28,687.30)	28,687.30	0.00			0.00
Title III, Emergency Immigrant	571	84.365	14,957.97		793.99	13,966.64	209.50	14,176.14	(13,382.15)
Title III, Emergency Immigrant - Prior Year	799	84.365		(8,691.58)	8,691.58	0.00			0.00
Title ill, English Language Acq	572	84.365	33,146.54		7,723.47	33,072.08	74.46	33,146.54	(25,423.07)
Title III, English Language Acq - Prior Year	799	84.365		(15,331, <b>4</b> 5)	15,331.45	0.00			0.00
tDEA-B Discretionary	613	84.027	7,676.60			3,324.70		3,324.70	(3,324.70)
Project ECCO	615	84.027	21,056.00			14,519.90		14,519,90	(14,519.90)
Certification Exam - SPED	616	84.027				144.04		144.04	(144.04)
IDEA-B Flow Through	621	84.027	1,565,927.24		558,048.44	1,470,671.20	22,060.07	1,492.731.27	(934,682.83)
IDEA-B Flow Through - Prior Year	799	84.027	05 405 05	(869,378.56)	869,378.56	0.00	****	00.010.04	0.00
IDEA-B Flow Through - Private	625	84.027	25, <del>4</del> 60.25	140 040 000	10,721.07	21,982.32	329.72	22,312.04	(11,590.97)
IDEA-B Flow Through - Private - Prior Year	799	84.027	448 888 75	(10,018.38)	10,018.38	0.00		440 000 75	0.00
IDEA-B Flow Through - High Cost Fund	626	84.027	118,202.75		94,876.81	118,202.75	400.05	118,202.75	(23,325.94)
IDEA-B Pre-School	641 799	84.173	27,070.10	440 EZO 045	8,870.68	26,670.05	400.05	27,070.10	(18,199.42) 0.00
IDEA-B Pre-School - Prior Year	642	84.173	4 300 67	(10,570.01)	10,570.01	0.00 579.00		579.00	0.00
Preschool 3-5 (Section 619)	799	84.173	1,303.67	(4.076.60)	579.00	0.00		5/9.00	0.00
Preschool 3-5 (Section 619) - Prior Year Sub-total	799	84.173	2,721,386.38	(4,976.60)	2,166,669.90	2.495.467.44	33,904.44	2.529,371.88	(1,480.250.35)
Sub-total			2,721,300.30	(1,117,546.57)	2,100,005.50	2,453,407.44	33,504.44	2,329,371.00	(1,480.230.33)
U.S. Department of Health & Human Services:									
STOP Grant - Year 2	775	93.276	84,446.10		33,679.94	49,873.96		49.873.96	(16, 194.02)
Safe & Drug Free - Prior Year	799	93.276	- 1, 1, 1, 1, 1	(9,590.24)	9,590.24	0.00			0.00
Sub-total			84,446.10	(9,590.24)	43,270.18	49,873.96	0.00	49,873.96	(16,194.02)
Passed through Oklahoma State Department of Ca	reer Techn	ical Training							
Carl Perkins	421	84.048	51,927.00		26,423.93	51,183.54	743.46	51,927.00	(25,503.07)
Carl Perkins - Prior Year	799	84.048		(15,066,49)	15,066. <b>4</b> 9	0.00			0.00
Carl Perkins - Tech Now	424	84.048	38,100.00			34,824.86		34.824.86	(34,824.86)
Rehabilitation Services	456	84.126	525.00		525.00	525.00		525.00	0.00
Sub-total			90,552.00	(15,066,49)	42,015.42	86,533.40	743.46	87,276.86	(60,327.93)
U.S. Department of Agriculture:									
Passed Through the State Department of Education					4 444 000 00	4 444 000 00		4 444 606 66	0.00
Food Service Programs - Lunches	763	10.555			1,441,626.66	1,441,626.66		1,441,626.56	0.00 0.00
Food Service Programs - Breakfasts	764 766	10.553			447,409.19	447,409.19 24,659.24		447,409.19 24,659.24	0.00
Food Service Programs - Summer Food	/66	10.559	246 004 00		24,659.24			24,659.24	0.00
USDA Donated Food		10.550	216,891.00	0.00	216,891.00	216,891.00	0.00	2,130,586.09	0.00
Sub-total			210,691.00	0.00	2,130,586.09	2,130,366.09	0.00	2, 130,000.09	0.00
Total Federal Assistance									
, S.C Oddiai Productivo			\$3,290,045.48	(1,248,733.78)	4,536,073.03	4,932,923.59	40,955.20	4,973,878.79	(1,686,539.54)

Note A: Basis of Presentation - The Schedule of Expenditures of Federal Awards includes the federal grant activity of the Yukon Public Schools District and is presented on another comprehensive basis of accounting conforming with the accounting practices prescribed or permitted by the Oklahoma State Department of Education which is a comprehensive basis of accounting other than generally accepted accounting principles. Under

Note B: Commodities representing non-cash expenditures have been included in the Schedule of Federal Awards which is an exception to the prescribed basis of accounting.

Note C: Federal expenditures reported above were chargeable to the respective Federal programs, however, in some instances, they may not be identical to amounts recorded under the specific OCAS project codes in the District's accounting records. Common reasons for those variances include: (1) timing differences, (2) differences in basis of accounting utilized, (3) mis-coding to other project codes, (4) refunds or reimbursements that offset expenditure data, (5) matching (or other local) expenditures that supplement or exceed Federal awarded amounts, and (6) approved indirect

Note D: The District did not receive any Federal awards that were passed through to subrecipients.

Note E: The District did not elect to use the 10% de minimis indirect cost rate allowed by the Uniform Guidance.

The notes to the financial statements are an integral part of this statement.

## YUKON SCHOOL DISTRICT NO. 27 CANADIAN COUNTY, OKLAHOMA SCHEDULE OF STATUTORY, FIDELITY, AND HONESTY BONDS FOR THE YEAR ENDED JUNE 30, 2018

James Fenrick – Treasurer Employee Dishonesty Bond Liberty Mutual Company - Policy No. POB-601004405 \$100,000 Limit Effective July 1, 2017 to July 1, 2018

William Jason Simeroth – Superintendent
Employee Dishonesty Bond
Liberty Mutual Company - Policy No. POB-601075818
\$100,000 Limit
Effective July 1, 2017 to June 30, 2018

Brenda Smith – Assistant Treasurer
Employee Dishonesty Bond
Liberty Mutual Company - Policy No. POB-601004387
\$100,000 Limit
Effective: July 1, 2017 to July 1, 2018

Employee Theft Coverage
(Including but not limited to Encumbrance Clerk, Minutes Clerk, Activity Fund Custodians)

OSIG – Policy No. 2014
\$10,000 Limit
Effective July 1, 2017 to June 30, 2018



## **PUTNAM & COMPANY, PLLC**

CERTIFIED PUBLIC ACCOUNTANTS 169 S.E. 32<sup>ND</sup> EDMOND, OKLAHOMA 73013 (405) 348-3800 Fax (405) 348-3846

Independent Auditor's Report on Internal Control Over Financial Reporting and on Compliance and Other Matters Based on an Audit of Financial Statements Performed in Accordance with Government Auditing Standards

October 11, 2018

The Honorable Board of Education Yukon School District No. 27 Canadian County, Oklahoma

We have audited in accordance with auditing standards generally accepted in the United States of America and the standards applicable to financial audits contained in Government Auditing Standards, issued by the Comptroller General of the United States, the accompanying fund type and account group financial statements-regulatory basis of Yukon School District No. 27, Canadian County, Oklahoma as listed in the Table of Contents, as of and for the year ended June 30, 2018, and the related notes to the financial statements, which collectively comprise the District's financial statements, and have issued our report thereon dated October 11, 2018, which was adverse with respect to the presentation of the financial statements in conformity with accounting principles generally accepted in United States because the presentation followed the regulatory basis of accounting for Oklahoma school districts and did not conform to the presentation requirements of the Governmental Accounting Standards Board. However, our report was qualified for the omission of general fixed asset account groups with respect to the presentation of financial statements on the regulatory basis of accounting authorized by the Oklahoma State Board of Education.

### **Internal Control Over Financial Reporting**

In planning and performing our audit, we considered the District's internal control over financial reporting (internal control) to determine the audit procedures that are appropriate in the circumstances for the purpose of expressing our opinions on the financial statements, but not for the purpose of expressing an opinion on the effectiveness of District's internal control. Accordingly, we do not express an opinion on the effectiveness of the District's internal control.

A deficiency in internal control exists when the design or operation of a control does not allow management or employees, in the normal course of performing their assigned functions, to prevent or detect and correct misstatements on a timely basis. A material weakness is a deficiency, or combination of deficiencies, in internal control, such that there is a reasonable possibility that a material misstatement of the entity's financial statements will not be prevented, or detected and corrected on a timely basis. A significant deficiency is a deficiency, or a combination of deficiencies, in internal control that is less severe than a material weakness, yet important enough to merit attention by those charged with governance.

Our consideration of internal control was for the limited purpose described in the first paragraph of this section and was not designed to identify all deficiencies in internal control that might be material weaknesses or, significant deficiencies. Given these limitations, during our audit we did not identify any deficiencies in internal control that we consider to be material weaknesses. However, material weaknesses may exist that have not been identified.

### **Compliance and Other Matters**

As part of obtaining reasonable assurance about whether the District's financial statements are free of material misstatement; we performed tests of its compliance with certain provisions of laws, regulations, contracts, and grant agreements, noncompliance with which could have a direct and material effect on the determination of financial statements amounts. However, providing an opinion on compliance with those provisions was not an objective of our audit, and accordingly, we do not express such an opinion. The results of our tests disclosed no instances of noncompliance or other matters that are required to be reported under Government Auditing Standards.

### Purpose of this Report

The purpose of this report is solely to describe the scope of our testing of internal control and compliance and the results of that testing, and not to provide an opinion on the effectiveness of the entity's internal control or on compliance. This report is an integral part of an audit performed in accordance with Government Auditing Standards in considering the entity's internal control and compliance. Accordingly, this communication is not suitable for any other purpose.

Putnam & Company, PLLC

# PUTNAM & COMPANY, PLLC

Certified Public Accountants 169 E. 32<sup>ND</sup>

EDMOND, OKLAHOMA 73013 (405) 348-3800 Fax (405) 348-3846

Independent Auditor's Report on Compliance for Each Major Program and on Internal Controls over Compliance Required by the Uniform Guidance

October 11, 2018

The Honorable Board of Education Yukon School District No. 27 Canadian County, Oklahoma

### Report on Compliance for Each Major Federal Program

We have audited Yukon School District No. 27, Canadian County, Oklahoma, compliance with the types of compliance requirements described in the OMB Compliance Supplement that could have a direct and material effect on each of the District's major federal programs for the year ended June 30, 2018. The District's major federal programs are identified in the summary of auditor's results section of the accompanying schedule of findings and questioned costs.

### Management's Responsibility

Management is responsible for compliance with federal statutes, regulations, and the terms and conditions of its federal awards applicable to its federal programs.

### Auditor's Responsibility

Our responsibility is to express an opinion on compliance for each of the District's major federal programs based on our audit of the types of compliance requirements referred to above. We conducted our audit of compliance in accordance with auditing standards generally accepted in the United States of America; the standards applicable to financial audits contained in Government Auditing Standards, issued by the Comptroller General of the United States; and the requirements of Title 2 U.S. Code of Federal Regulations (CFR) Part 200, Uniform Administrative Requirements, Cost Principles, and Audit Requirements for Federal Awards (Uniform Guidance). Those standards and Uniform Guidance require that we plan and perform the audit to obtain reasonable assurance about whether noncompliance with the types of compliance requirements referred to above that could have a direct and material effect on a major federal program occurred. An audit includes examining, on a test basis, evidence about the District's compliance with those requirements and performing such other procedures as we considered necessary in the circumstances.

We believe that our audit provides a reasonable basis for our opinion on compliance for each major federal program. However, our audit does not provide a legal determination of the District's compliance.

### **Opinion on Each Major Federal Program**

In our opinion, the District, complied, in all material respects with the types of compliance requirements referred to above that could have a direct and material effect on each of its major federal programs for the year ended June 30, 2018.

### Report on Internal Control Over Compliance

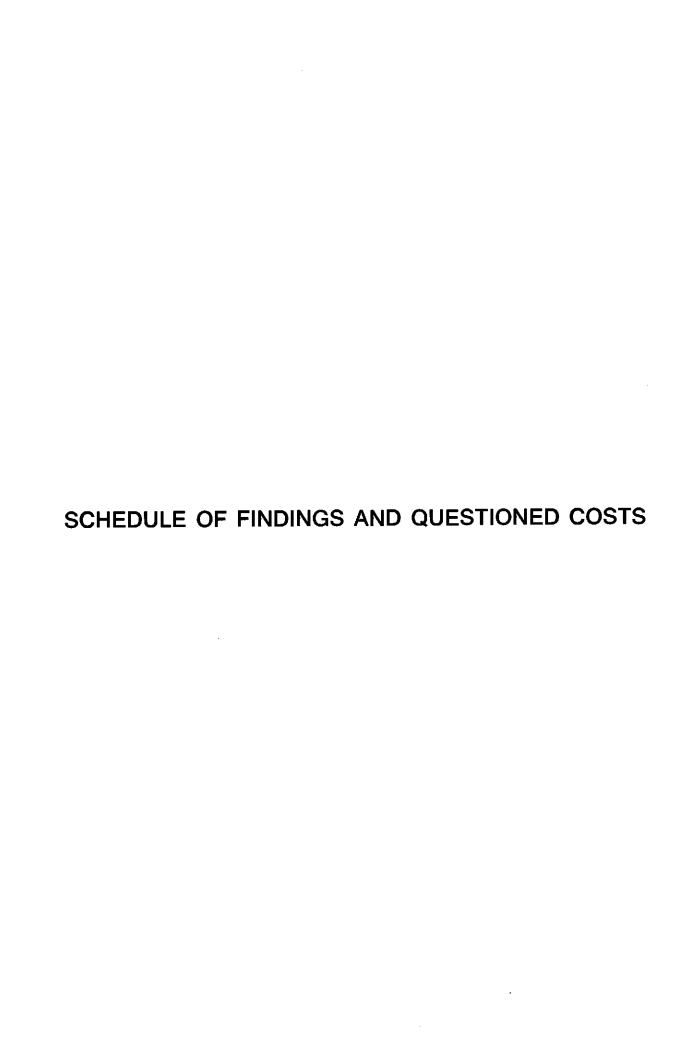
Management of the District, is responsible for establishing and maintaining effective internal control over compliance the types of compliance requirements referred to above. In planning and performing our audit of compliance, we considered the District's internal control over compliance with the types of requirements that could have a direct and material effect on each major federal program to determine the auditing procedures that are appropriate in the circumstances for the purpose of expressing an opinion on compliance for each major federal program and to test and report on internal control over compliance in accordance with the Uniform Guidance, but not for the purpose of expressing an opinion on the effectiveness of internal control over compliance. Accordingly, we do not express an opinion on the effectiveness of the District's internal control over compliance.

A deficiency in internal control over compliance exists when the design or operation of a control over compliance does not allow management or employees, in the normal course of performing their assigned functions, to prevent or detect and correct, noncompliance with a type of compliance requirement of a federal program on a timely basis. A material weakness in internal control over compliance is a deficiency, or combination of deficiencies. In internal control over compliance, such that there is a reasonable possibility that material noncompliance with a type of compliance requirement of a federal program will not be prevented or detected and corrected on a timely basis. A significant deficiency in internal control over compliance is a deficiency, or a combination of deficiencies, in internal control over compliance with a type of compliance requirement of a federal program that is less severe than a material weakness in internal control over compliance, yet important enough to merit attention by those charged with governance.

Our consideration of the internal control over compliance was for the limited purpose described in the first paragraph of this section and was not designed to identify all deficiencies in internal control over compliance that might be material weaknesses or significant deficiencies. We did not identify any deficiencies in internal control over compliance that we consider to be material weaknesses. However, material weaknesses may exist that have not been identified.

The purpose of this report on internal control over compliance is solely to describe the scope of our testing of internal control over compliance and the results of that testing based on the requirements of the Uniform Guidance. Accordingly, this report is not suitable for any other purpose.

Putnam & Company, PLLC



## YUKON SCHOOL DISTRICT NO. 27 CANADIAN COUNTY, OKLAHOMA SCHEDULE OF FINDINGS AND QUESTIONED COSTS FOR THE YEAR ENDED JUNE 30, 2018

## Section I - Summary of Auditors' Results

Type of auditors' report issued: Qualified of regards to GAAP conformity.	lue to regulatory basis presentation, and Adverse with
Internal control over financial reporting:  * Material weakness(es) identified?  * Significant Deficiency(ies) identified not considered to be material weakness(es)	YesX NoYesX None Reported
Noncompliance material to financial statement	-
Federal Awards	
Internal control over major programs:  * Material weakness(es) identified?  * Significant Deficiency(ies) identified not considered to be material weakness(es)	Yes No _X_ N/A S)? YesX_ None Reported
Type of auditors' report issued on compliance Major programs:	for Unmodified
Any audit findings disclosed that are required to be reported in accordance with the Uniform Guidance	Yes <u>X</u> No
Identification of major programs: <u>CFDA Number</u>	Name of Federal Program
84.027 84.027 84.173 84.173 10.555, 10.553, 10.550, 10.559	IDEA Flowthrough IDEA Flowthrough - Private IDEA Preschool Preschool 3-5 (Section 619) Food Service
Dollar threshold used to distinguish between ty A and type B programs	ype \$750,000
Auditee qualified as low-risk auditee?	YesX No

## YUKON SCHOOL DISTRICT NO. 27 CANADIAN COUNTY, OKLAHOMA SCHEDULE OF FINDINGS AND QUESTIONED COSTS FOR THE YEAR ENDED JUNE 30, 2018

## Section II – Findings Relating to the Financial Statements

None

Section III - Findings and Questioned Costs for Federal Awards

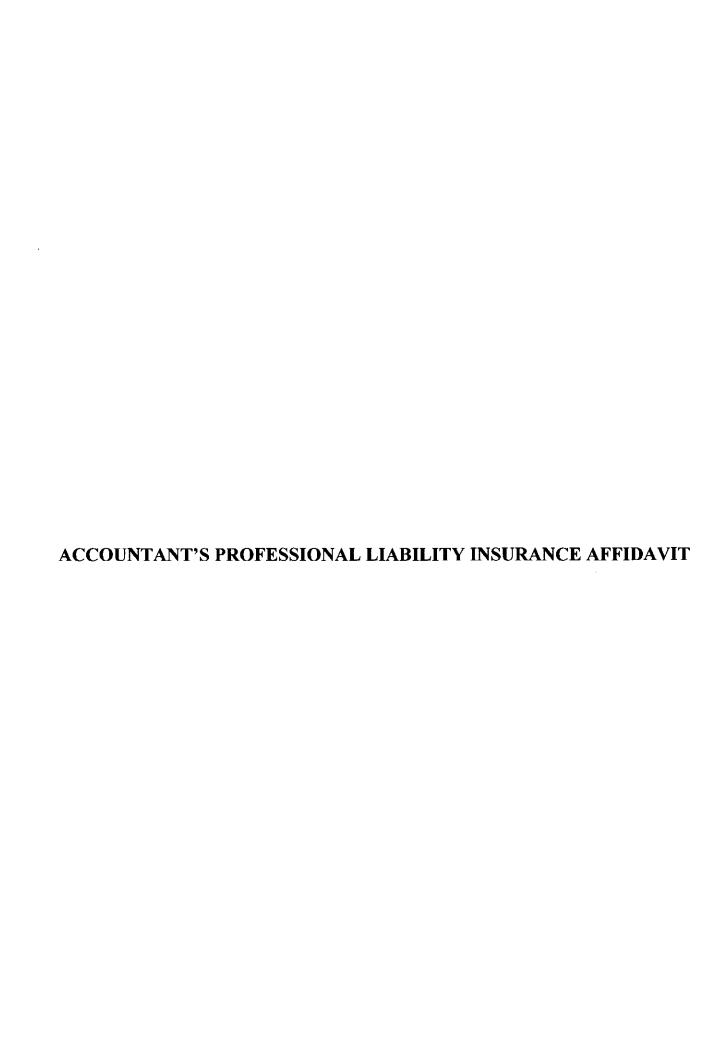
N/A

Section IV - Status of Prior Year Audit Findings

None related to the financial statements or questioned costs for federal awards.

Section V - Management's Corrective Action Plan

N/A



### Yukon School District No. 27 Canadian County, Oklahoma

## Schedule of Accountants' Professional Liability Insurance Affidavit For the Year Ending June 30, 2018

STATE OF OKLAHOMA	)
	) ss
County of Oklahoma	)

The undersigned auditing firm of lawful age, being first duly sworn on oath, says that said firm had in full force and effect Accountant's Professional Liability Insurance in Accordance with the "Oklahoma Public School Audit law" at the time of audit contract and during the entire audit engagement with Yukon School District No. 27 for the audit year 2017-2018.

Putnam & Company, PLLC

*\_\_\_\_* 

Whitnam CPA

Subscribed and sworn to before me on this 11<sup>th</sup> day of October, 2018. My commission expires on 4<sup>th</sup> day of June, 2019.

Notary Public Commission No. 03003504

AMY ZIEMBA
Notary Public in and for the
State of Oklahows
Commission #03003504
My Commission expires 6/04/2019



## **PUTNAM & COMPANY, PLLC**

CERTIFIED PUBLIC ACCOUNTANTS 169 S.E. 32ND EDMOND, OKLAHOMA 73013 (405) 348-3800 fax (405) 348-3846

October 11, 2018

The Honorable Board of Education Yukon School District No. 27 Canadian County, Oklahoma

We have audited financial statements of Yukon School District No. 27, Canadian County, Oklahoma, as of and for the year ended June 30, 2018, as listed in the table of contents, and have issued our report thereon dated October 11, 2018. As a part of our audit, we made a study and evaluation of the District's system of internal accounting control to the extent we considered necessary solely to determine the nature, timing and extent of our auditing procedures. Our study and evaluation was more limited than would be necessary to express an opinion on the system of internal accounting control taken as a whole, and we do not express such an opinion.

However, during our audit we became aware of some matters that, while not involving material weaknesses in internal accounting control, are opportunities for strengthening internal controls and operating efficiency. The memorandum that accompanies this letter summarizes our comments and suggestions regarding those matters. This letter does not affect our report dated, October 11, 2018 on the financial statements of Yukon School District No. 27.

We will review the status of these comments during our next audit engagement. We would be pleased to discuss these comments in further detail at your convenience, to perform any additional study of these matters or to assist you in implementing the recommendations.

We also wish to express our appreciation of the courteous attention and cooperation which we received from staff members during our engagement.

Sincerely,

Jerry W. Putnam

Montham

## YUKON SCHOOL DISTRICT NO. 27 CANADIAN COUNTY, OKLAHOMA MANAGEMENT LETTER COMMENTS FOR THE YEAR ENDED JUNE 30, 2018

### PRIOR YEAR'S COMMENTS AND RECOMMENDATIONS

The prior year's comments have been addressed and resolved.

### **CURRENT YEAR'S COMMENTS AND RECOMMENDATIONS**

We reviewed expenditures from the District's General Fund, Building Fund, Child Nutrition Fund, Insurance Vision Plan Fund, and Bond Funds, and we found that the transactions were well documented. However, we noted the following findings:

<u>Findings</u>	No. of Instances
Invoice Date Before P.O. Date	2
Did Not Sign For Goods/Services	1

### **PAYROLL REVIEW**

We selected several District employees and matched their fiscal year earnings (including fringe benefits) with approved contract amounts. We were able to reconcile the amounts paid to employees in all cases.

#### REVIEW OF ACTIVITY FUND TRANSACTIONS

During our review of the Activity Fund transactions we found that the transactions were well documented. However, we noted the following findings (summarized by Site):

	<u>Findings</u>	No. of Instances
Athletics -	Invoice Date Before P.O. Date Did Not Sign For Goods/Services	1 1
Community Ed -	Did Not Sign For Goods/Services	1

## DISTRICT'S RESPONSE TO AUDIT COMMENTS/CORRECTIVE ACTION PLAN

The District is generally in agreement with the finding and recommendations above and will review current procedures in order to implement necessary changes.