ANNUAL FINANCIAL REPORT

CADDO/KIOWA TECHNOLOGY CENTER

SCHOOL DISTRICT NO. 2

CADDO COUNTY, OKLAHOMA

FOR THE YEAR ENDED JUNE 30, 2020

CADDO/KIOWA TECHNOLOGY CENTER SCHOOL DISTRICT NO. 2 CADDO COUNTY, OKLAHOMA FOR THE YEAR ENDED JUNE 30, 2020

TABLE OF CONTENTS

Independent Auditor's Report on Financial Statements and Supplementary Information

Management's Discussion and Analysis

Independent Auditor's Report on Internal Control Over Financial Reporting and on Compliance And Other Matters Based on an Audit of Financial Statements

Performed in Accordance with Government Auditing Standards

Independent Auditor's Report on Compliance with Each Major Program and on Internal Control Over Compliance required by The Uniform Guidance

Government-Wide Financial Statements:

Statement of Net Position

Statement of Activities and Changes in Net Position

Fund Financial Statements:

Balance Sheet - Governmental Funds

Statement of Revenues, Expenditures, and Changes in Fund Balance - Governmental Funds

Statement of Net Position – Trust & Agency Funds

Notes to Financial Statements

CADDO/KIOWA TECHNOLOGY CENTER SCHOOL DISTRICT NO. 2 CADDO COUNTY, OKLAHOMA FOR THE YEAR ENDED JUNE 30, 2020

Required Supplementary Information

District's Proportionate Share of the Net Pension Liability (OTRS)

Schedule of the District's Pension Contributions (OTRS)

Supporting Schedules and Reports Required by Government Auditing Standards:

Budgetary Comparison Schedule - Statutory Basis

Other Supplementary Information - Statutory Basis:

Schedule of Federal Financial Assistance

Combining Statement of Assets and Liabilities - All Governmental Fund Types and Similar Trust Funds - Statutory Basis

Combining Statement of Revenues, Expenditures and Changes in Fund Balance - All Governmental Fund Types and Similar Trust Funds - Statutory Basis

School Activity Funds-Receipts, Transfers, Disbursements and Subaccount Balances - Statutory Basis

Schedule of Findings and Questioned Costs

Accountant's Professional Liability Insurance Affidavit

Management Letter and Comments

PUTNAM & COMPANY, PLLC

CERTIFIED PUBLIC ACCOUNTANTS 169 S.E. 32nd EDMOND, OKLAHOMA 73103 (405) 348-3800 Fax (405) 348-3846

INDEPENDENT AUDITOR'S REPORT

The Honorable Board of Education Caddo/Kiowa Technology Center School District No. 2 Caddo County, Oklahoma

We have audited the accompanying financial statements of the governmental activities, the business-type activities, each major fund, and the aggregate remaining fund information of the Caddo/Kiowa Technology Center School District No. 2, Caddo County, Oklahoma as of and for the year ended June 30, 2020, and the related notes to the financial statements, which collectively comprise the District's basic financial statements as listed in the table of contents.

Management's Responsibility for the Financial Statements

Management is responsible for the preparation and fair presentation of these financial statements in accordance with accounting principles generally accepted in the United States of America; this includes the design, implementation, and maintenance of internal control relevant to the preparation and fair presentation of financial statements that are free from material misstatement, whether due to fraud or error.

Auditor's Responsibility

Our responsibility is to express opinions on these financial statements based on our audit. We conducted our audit in accordance with auditing standards generally accepted in the United States of America and the standards applicable to financial audits contained in *Government Auditing Standards*, issued by the Comptroller General of the United States. Those standards require that we plan and perform the audit to obtain reasonable assurance about whether the financial statements are free of material misstatement.

An audit involves performing procedures to obtain audit evidence about the amounts and disclosures in the financial statements. The procedures selected depend on the auditor's judgment, including the assessment of the risks of material misstatement of the financial statements, whether due to fraud or error. In making those risk assessments, the auditor considers internal control relevant to the entity's preparation and fair presentation of the financial statement in order to design audit procedures that are appropriate in the circumstances, but not for the purpose of expressing an opinion on the effectiveness of the entity's internal control. Accordingly, we express no such opinion. An audit also includes evaluating the appropriateness of accounting policies used and the reasonableness of significant accounting estimates made by management, as well as evaluation the overall presentation of the financial statements.

We believe that the audit evidence we have obtained is sufficient and appropriate to provide a basis for our audit opinions.

Opinions

In our opinion, the financial statements referred to above present fairly, in all material respects, the respective financial position of the governmental activities, the business-type activities, each major fund, and the aggregate remaining fund information of Caddo/Kiowa Technology Center School District No. 2, at June 30, 2020, and the respective changes in financial position, and, where applicable, cash flows thereof for the year then ended in conformity with accounting principles generally accepted in the United States of America.

Other Matters

Required Supplementary Information

Accounting principles generally accepted in the United States of America require that management's discussion and analysis, pension plan funding progress, and budgetary comparison information be presented to supplement the basic financial statements. Such information, although not a part of the basic financial statement, is required by the Governmental Accounting Standards Board, who considers it to be an essential part of the financial reporting for placing the basic financial statements in an appropriate operational, economic, or historical context. We have applied certain limited procedures to the required supplementary information in accordance with auditing standards generally accepted in the United States of America, which consisted of inquiries of management about the methods of preparing the information and comparing the information for consistency with management's responses to our inquiries, the basic financial statements, and other knowledge we obtained during our audit of the basic financial statements. We do not express an opinion or provide any assurance on the information because the limited procedures do not provide us with sufficient evidence to express an opinion or provide any assurance.

Other Information

Our audit was conducted for the purpose of forming opinions on the financial statements that collectively comprise the District's financial statements. The fund financial statements-statutory basis and schedules listed in the Table of Contents are presented for purposes of additional analysis and are not a required part of the basic financial statements. Also, the accompanying schedule of expenditures of federal awards is presented for additional analysis and is also not a required part of the financial statements.

The fund financial statements-statutory basis and schedules and the schedule of expenditures of federal awards are the responsibility of management and were derived from and relate directly to the underlying accounting and other records used to prepare the basic financial statements. Such information has been subjected to the auditing procedures applied in the audit of the basic financial statements and certain additional procedures, including comparing and reconciling such information directly to the underlying accounting and other records used to prepare the basic financial statement or to the basic financial statements themselves, and other additional procedures in

accordance with auditing standards generally accepted in the United States of America. In our opinion, the fund financial statements-statutory basis and schedules and the schedule of expenditures of federal awards are fairly stated, in all material respects, in relation to the basic financial statements as a whole.

Other Reporting Required by Government Auditing Standards

In accordance with *Government Auditing Standards*, we have also issued our report dated December 8, 2020, on our consideration of Caddo/Kiowa Technology Center's internal control over financial reporting and on our tests of its compliance with certain provisions of laws, regulations, contracts, and grant agreements, and other matters. The purpose of that report is to describe the scope of our testing of internal control over financial reporting and compliance and the results of that testing, and not to provide an opinion on the internal control over financial reporting or on compliance. That report is an integral part of an audit performed in accordance with *Government Auditing Standards* in considering the District's internal control over financial reporting and compliance.

Putnam & Company, PLLC

Edmond, Oklahoma December 8, 2020





CADDO KIOWA TECHNOLOGY CENTER SCHOOL DISTRICT NO. 2 CADDO COUNTY, OKLAHOMA FORT COBB, OKLAHOMA

Management's Discussion and Analysis Fiscal Year ending June 30, 2020


Caddo Kiowa Technology Center provides this discussion and analysis of the District's financial activities for the fiscal year ending June 30, 2020. The intent of this narrative overview is to look at the District's financial performance as a whole, and readers are encouraged to consider the notes to the basic financial statements and the financial statements to enhance their understanding of Caddo Kiowa Technology Center's financial performance.

FUND FINANCIAL STATEMENTS

This annual report consists of a series of financial statements. The government-wide statements include the Statement of Net Assets and Statement of Activities, which provide information about the activities of the whole District, presenting both an aggregate view of the District's finances and a long-term view of those finances. The District uses three funds to account for its financial transactions. A fund is a grouping of related accounts that is used to maintain control over resources that have been segregated for specific activities or objectives. The District uses fund accounting to insure and demonstrate compliance with financial-related legal requirements. The fund financial statements focus on the individual parts of the District's operations in more detail than government-wide financial statements. Because the focus of District funds is narrower than that of the governmental-wide financial statements, it is useful to compare the information presented for District funds with similar information presented for District activities in the government-wide financial statements. Both the District's fund balance statement and the District's fund statement of revenues, expenditures, and changes in fund balance provide a reconciliation to facilitate this comparison between funds and activities of each.

Funds are classified into two categories: governmental and fiduciary, with each category divided into separate "fund types". Governmental funds include the General Fund and the Building Fund. Fiduciary funds are used to account for assets held on behalf of outside parties, or on behalf of other funds within the District and include, but are not limited to, the school activity fund.





GENERAL FUND HIGHLIGHTS

The General Fund represents the District's major or significant fund. At the close of fiscal year 2020, the District is able to report positive cash balance in all funds, with the General Fund balance being \$3,391,169. Because of some continual decline in the economic indicators in the State and nation, the District is making appropriate adjustments to reflect this decline and expects to maintain an adequate and appropriate fund balance at the end of the 2020 fiscal year.





CADDO KIOWA TECHNOLOGY CENTER SCHOOL DISTRICT NO. 2 CADDO COUNTY, OKLAHOMA FORT COBB, OKLAHOMA

Management's Discussion and Analysis Fiscal Year ending June 30, 2020

FUND BALANCES


As of the close of fiscal year 2020, the District funds reported a government-wide ending cash fund balance of \$4,582,733, an increase of \$694,696 in comparison with the prior year.

Fund Type	2019 Fund Balance	2020 Fund Balance	Change	Percent
General Building	\$ 2,472,062 	3,391,169 1,191,564	919,107 (224,411)	37.18% _(15.85%)
Total	\$3,888,037	4,582,733	694,696	17.87%

FISCAL YEAR 2020

Revenue collection amounts for the fiscal year ending 2020 exceeded the original (estimated) General Fund budget in the amount of \$615,304.





CAPITAL AND FIXED ASSETS

The District is in its seventeenth year of tracking all assets of significant value. Building structures and improvements are added to the inventory as projects are completed and space is occupied. For the year ending June 30, 2020, capital assets are as follows:

	Beginning Balance	Increases	Decreases	Ending Balance
Capital Assets	\$11,878,280.	212,858	(597,542)	11,493,596.
Accumulated Depreciation	(7,385,773.)	(356,422)		(7,742,195.)
Net Capital Assets	\$ 4,492,507.	(143,564.)	(597,542)	3,751,401.

During the past year, expenditures of \$212,858 were incurred for the purchase of capital assets.





CADDO KIOWA TECHNOLOGY CENTER SCHOOL DISTRICT NO. 2 CADDO COUNTY, OKLAHOMA FORT COBB, OKLAHOMA

Management's Discussion and Analysis Fiscal Year ending June 30, 2020

FUTURE ECONOMIC FACTORS

Jythe onte

Caddo Kiowa Technology Center remains in a very good financial condition. However, future finances are not without challenges, and they will be impacted significantly by both State and local economic conditions. On a positive side, the District's local ad valorem assessed valuation should increase along with future residential and commercial growth.

CONTACTING THE SCHOOL DISTRICT'S FINANCIAL MANAGEMENT

This financial report is designed to provide patrons, taxpayers, and creditors with a general overview of Caddo Kiowa Technology Center's finances and to show the District's accountability for the money it receives. If you have further questions or comments about this report or need additional financial information, please contact the Business Office at Caddo Kiowa Technology Center School District No 2, located at 1415 N 7th Street, Fort Cobb, Oklahoma, 73038.

Tony Hancock Superintendent

PUTNAM & COMPANY, PLLC

CERTIFIED PUBLIC ACCOUNTANTS 169 S.E. 32nd EDMOND, OKLAHOMA 73103 (405) 348-3800 Fax (405) 348-3846

INDEPENDENT AUDITOR'S REPORT ON INTERNAL CONTROL OVER FINANCIAL REPORTING AND ON COMPLIANCE AND OTHER MATTERS BASED ON AN AUDIT OF FINANCIAL STATEMENTS PERFORMED IN ACCORDANCE WITH GOVERNMENT AUDITING STANDARDS

The Honorable Board of Education Caddo/Kiowa Technology Center School District No. 2 Caddo County, Oklahoma

We have audited in accordance with auditing standards generally accepted in the United States of America and the standards applicable to financial audits contained in *Government Auditing Standards*, issued by the Comptroller General of the United States the financial statements of the governmental activities, the business-type activities, each major fund, and the aggregate remaining fund information of the Caddo/Kiowa Technology Center School District No. 2, as of and for the year ended June 30, 2020, and the related notes to the financial statements, which collectively comprise the District's basic financial statements, and have issued our report thereon dated December 8, 2020.

Internal Control Over Financial Reporting

In planning and performing our audit, we considered the District's internal control over financial reporting (internal control) to determine the audit procedures that are appropriate in the circumstances for the purpose of expressing our opinion on the financial statements, but not for the purpose of expressing an opinion on the effectiveness of the District's internal control. Accordingly, we do not express an opinion on the effectiveness of the District's internal control over financial reporting.

A deficiency in internal control exists when the design or operation of a control does not allow management or employees, in the normal course of performing their assigned functions, to prevent or detect and correct misstatements on a timely basis. A material weakness is a deficiency, or combination of deficiencies, in internal control such that there is a reasonable possibility that a material misstatement of the entity's financial statements will not be prevented, or detected and corrected on a timely basis. A significant deficiency is a deficiency, or a combination of deficiencies, in internal control that is less severe than a material weakness, yet important enough to merit attention by those charged with governance.

Our consideration of internal control over financial reporting was for the limited purpose described in the first paragraph of this section and was not designed to identify all deficiencies in internal control that might be material weaknesses or significant deficiencies. Given these limitations, during our audit we did not identify any deficiencies in internal control that we consider to be material weaknesses. However, material weaknesses may exist that have not been identified.

Compliance and Other Matters

As part of obtaining reasonable assurance about whether the District's financial statements are free of material misstatement; we performed tests of its compliance with certain provisions of laws, regulations, contracts, and grant agreements, noncompliance with which could have a direct and material effect on the determination of financial statement amounts. However, providing an opinion on compliance with those provisions was not an objective of our audit, and accordingly, we do not express such an opinion. The results of our tests disclosed no instances of noncompliance or other matters that are required to be reported under *Government Auditing Standards*.

Purpose of This Report

The purpose of this report is solely to describe the scope of our testing of internal control and compliance and the results of that testing, and not to provide an opinion on the effectiveness of the entity's internal control or on compliance. This report is an integral part of an audit performed in accordance with *Governmental Auditing Standards* in considering the entity's internal control and compliance. Accordingly, this communication is not suitable for any other purpose.

Putnam & Company, PLLC

Edmond, Oklahoma December 8, 2020

PUTNAM & COMPANY, PLLC

CERTIFIED PUBLIC ACCOUNTANTS 169 S.E. 32nd EDMOND, OKLAHOMA 73103 (405) 348-3800 Fax (405) 348-3846

INDEPENDENT AUDITOR'S REPORT ON COMPLIANCE FOR EACH MAJOR PROGRAM AND ON INTERNAL CONTROL OVER COMPLIANCE REQUIRED BY THE UNIFORM GUIDANCE

The Honorable Board of Education Caddo/Kiowa Technology Center, School District No. 2 Caddo County, Oklahoma

Report on Compliance for Each Major Federal Program

We have audited the Caddo/Kiowa Technology Center School District No. 2, Caddo County, Oklahoma's, compliance with the types of compliance requirements described in the *OMB Compliance Supplement* that could have a direct and material effect on each of the District's major federal programs for the year ended June 30, 2020. The District's major federal programs are identified in the summary of auditor's results section of the accompanying schedule of findings and questioned costs.

Management's Responsibility

Management is responsible for compliance with the requirements of laws, regulations, contracts, and grants applicable to its federal programs.

Auditor's Responsibility

Our responsibility is to express an opinion on compliance for each of the District's major federal programs based on our audit of the types of compliance requirements referred to above. We conducted our audit of compliance in accordance with auditing standards generally accepted in the United States of America: the standards applicable to financial audits contained in *Government Auditing Standards*, issued by the Comptroller General of the United States; and the requirements of Title 2 U.S. Code of Federal Regulations (CFR) Part 200, *Uniform Administrative Requirements, Cost Principles, and Audit Requirements for Federal Awards* (The Uniform Guidance.) Those standards and the Uniform Guidance require that we plan and perform the audit to obtain reasonable assurance about whether noncompliance with the types of compliance requirements referred to above that could have a direct and material effect on a major federal program occurred. An audit includes examining, on a test basis, evidence about the District's compliance with those requirements and performing such other procedures as we considered necessary in the circumstances.

We believe that our audit provides a reasonable basis for our opinion on compliance for each major federal program. However, our audit does not provide a legal determination of the District's compliance.

Opinion on Each Major Federal Program

In our opinion, Caddo/Kiowa Technology Center School District No. 2 complied, in all material respects, with the types of compliance requirements referred to above that could have a direct and material effect on each of its major federal programs for the year ended June 30, 2020.

Report on Internal Control Over Compliance

Management of Caddo/Kiowa Technology Center School District No. 2 is responsible for establishing and maintaining effective internal control over compliance with the types of compliance requirements referred to above. In planning and performing our audit of compliance, we considered the District's internal control over compliance with the types of requirements that could have a direct and material effect on each major federal program to determine the auditing procedures that are appropriate in the circumstances for the purpose of expressing an opinion on compliance for each major federal program and to test and report on internal control over compliance in accordance with the Uniform Guidance, but not for the purpose of expressing an opinion on the effectiveness of internal control over compliance. Accordingly, we do not express an opinion on the effectiveness of the District's internal control over compliance.

A deficiency in internal control over compliance exists when the design or operation of a control over compliance does not allow management or employees, in the normal course of performing their assigned functions, to prevent, or detect and correct, noncompliance with a type of compliance requirement of a federal program on a timely basis. A material weakness in internal control over compliance is a deficiency, or combination of deficiencies, in internal control over compliance, such that there is a reasonable possibility that material noncompliance with a type of compliance requirement of a federal program will not be prevented, or detected and corrected, on a timely basis. A significant deficiency in internal control over compliance is a deficiency, or a combination of deficiencies, in internal control over compliance with a type of compliance requirement of a federal program that is less severe than a material weakness in internal control over compliance, yet important enough to merit attention by those charged with governance.

Our consideration of internal control over compliance was for the limited purpose described in the first paragraph of this section and was not designed to identify all deficiencies in internal control over compliance that might be material weaknesses or significant deficiencies. We did not identify any deficiencies in internal control over compliance that we consider to be material weaknesses. However, material weaknesses may exist that have not been identified.

The purpose of this report on internal control over compliance is solely to describe the scope of our testing of internal control over compliance and the results of that testing based on the requirements of the Uniform Guidance. Accordingly, this report is not suitable for any other purpose.

Putnam & Company, PLLC

December 8, 2020 Edmond, Oklahoma



CADDO/KIOWA TECHNOLOGY CENTER SCHOOL DISTRICT NO. 2 Caddo County, Oklahoma Statement of Net Position

JUNE 30, 2020

	Governmental Activities	Business Type Activities	Total
ASSETS			
Current Assets - Cash and Cash Equivalents Property Taxes Receivable Receivables from Other Governments	\$5,692,041 80,184 20,203		5,692,041 80,184 20,203
Total Current Assets	5,792,428	0	5,792,428
Non-Current Assets - Capital Assets Land Equipment Furniture & Fixtures Vehicle Building Less Accumulated Depreciation	150,900 2,092,580 30,802 1,701,604 7,517,710 (7,742,195)		150,900 2,092,580 30,802 1,701,604 7,517,710 (7,742,195)
Total Non-Current Assets	3,751,401	0	3,751,401
Total Assets	9,543,829	0	9,543,829
Deferred Outflows of Resources Deferred Outflow - Pension Contributions LIABILITIES	1,362,032		1,362,032
Current Liabilities - Accounts Payable Other Payables Compensated Leave Total Current Liabilities	695,040 284,060 112,616 1,091,716	0_	695,040 284,060 112,616 1,091,716
Non-Current Liabilities - Net Pension Liability	7,205,914		7,205,914
Total Liabilities	8,297,630	0	8,297,630
Deferred Inflow of Resources Deferred Inflow - Related to Pension Total Deferred Inflows of Resources	1,454,522 1,454,522	0	1,454,522 1,454,522
NET POSITION Invested in Capital Assets, Net of Related Debt Unrestricted Total Net Position	3,751,401 (2,597,692) \$1,153,709	0	3,751,401 (2,597,692) 1,153,709
Total (10t) Osition	Ţ.,.Jo,. 00		

See Independent Auditors' Report

See Accompanying Notes to Financial Statements

CADDO/KIOWA TECHNOLOGY CENTER SCHOOL DISTRICT NO. 2

Caddo County, Oklahoma

Statement of Activities and Changes in Net Position July 1, 2019 to June 30, 2020

	Expenses	Program I	Revenues	
Function/Programs		Charges for Services	Operating Grants and Contributions	Net (Expense) Revenue
Governmental Activities:				
Instruction Support Services - Instructional Support Services - Operational Operation of Non-Instruction Services Facilities Acquisiton & Construction Services	\$3,863,072 412,892 2,310,352 747,452 544,327	766,459 185,098	111,162	(2,985,451) (412,892) (2,310,352) (562,354) (544,327)
Other Outlays Other Uses Financial Aid Repayments Compensated Absences Compensated Absences - Prior Year Depreciation	5,270 62,801 112,616 (93,120) 356,422		295	(5,270) (62,801) 295 (112,616) 93,120 (356,422)
Total Governmental Activities	8,322,084	951,557	111,457	(7,259,070)
General Revenues: Taxes - Property Taxes, Levied for Building Purporses Property Taxes, Levied for General Purporses				363,122 2,657,322
Federal Aid State Aid - Formula Other Local Sources Other State Sources Interest				541,155 5,051,502 100,913 244,692 43,790
Special Items - Increase in Capital Assets Return of Assets Estopped Warrants Adjustments to Prior Year's Encumbrances				(384,684) 165 158 22,361
Total General Revenues and Special Items				8,640,496
Change in Net Position				1,381,426
Net Position, Beginning				(227,717)
Net Position, Ending				\$1,153,709

See Independent Auditor's Report

See Accompanying Notes to Financial Statements



CADDO/KIOWA TECHNOLOGY CENTER SCHOOL DISTRICT NO. 2 CADDO COUNTY, OKLAHOMA BALANCE SHEET - GOVERNMENTAL FUNDS JUNE 30, 2020

ASSETS.	General	Special Revenue Fund Building	Totals (Memorandum Only)
Cash and Cash Equivalents	\$3,896,454	1,795,587	5,692,041
Property Tax Receivable	71,432	8,752	80,184
Receivable From Other Governments	20,203		20,203
Total Assets	\$3,988,089	1,804,339_	5,792,428
LIABILITIES			
Warranta Payabla	\$294.060	0	284.060
Warrants Payable Compensated Absences	\$284,060 112,616	O	112,616
Reserved for Encumbrances	192,223	502,817	695,040
The server of English and server of the serv	102,220		
Total Liabilities	588,899	502,817	1,091,716
NET ASSETS Fund Balances: Unrestricted	3,399,190	1,301,522	4,700,712
Total Fund Balance	3,399,190	1,301,522	4,700,712
Amounts reported for governmental activities in the state because: Capital assets used in governmental activities are are not reported as assets in governmental funthe accumulated depreciation is (\$7,742,195.) Certain long-term liabilities which are not due and Net long-term pension obligations	not financial resources a ds. The cost of the asset	nd therefore, ts is \$11,493,596, and	3,751,401 (7,298,404)
Net Position of Governmental Activities			\$1,153,709

See Independent Auditors' Report

See Accompanying Notes to Financial Statements

CADDO/KIOWA TECHNOLOGY CENTER NO. 2 CADDO COUNTY, OKLAHOMA

COMBINING STATEMENT OF REVENUES, EXPENDITURES, AND CHANGES IN FUND BALANCE GOVERNMENT FUNDS

FOR THE YEAR ENDED JUNE 30, 2020

	Governmental Fund Types		Totals	
	General	Special Revenue	(Memorandum Only)	
REVENUES: Property Taxes Tuition & Fees	\$2,657,322 766,459	363,122	3,020,444 766,459	
Miscellaneous Investment Income State Sources Federal Sources	286,011 8,735 5,407,356 541,450	35,055	286,011 43,790 5,407,356 541,450	
Total Revenues Collected	9,667,333	398,177	10,065,510	
EXPENDITURES: Instruction Support Services Non-Instructional Services Facilities Aquisition & Construction Services Other Outlays Other Uses	3,863,072 2,723,244 747,452 26,024 5,270 62,801	518,303	3,863,072 2,723,244 747,452 544,327 5,270 62,801	
Total Expenditures	7,427,863	518,303	7,946,166	
Revenues Over (Under) Expenditures	2,239,470	(120,126)	2,119,344	
OTHER FINANCING SOURCES (USES): Return of Assets Estopped Warrants Deobligation of Prior Year Funds	165 158 21,779	582	165 158 22,361	
Total Other Financing Sources (Uses):	22,102	582	22,684	
Revenue and Other Sources Over (Under) Expenditures and Other Uses	2,261,572	(119,544)	2,142,028	
Fund Balance Unreserved, Beginning of Year	3,603,209	1,420,117	5,023,326	
Fund Balance Unreserved, End of Year	\$5,864,781	1,300,573	7,165,354	
Net change in fund balances-governmental funds				\$2,142,028
Governmental funds do not report change in n while government activities report the change	•			
Change in Compensated absences				(19,496)
Capital outlays to purchase or build capital ass However, for governmental activities those over their estimated useful lives as annual expenditures, and changes in net position. capital outlays in the period.	costs are shown in depreciation expen	the statement and uses in the stateme	d allocated ent of revenues,	
Capital asset purchases capi Depreciation	talized			(384,684) (356,422)
Changes in net position of governme	ental activities			\$1,381,426

CADDO KIOWA TECHNOLOGY CENTER NO. 2 CADDO COUNTY, OKLAHOMA STATEMENT OF NET POSITION TRUST AND AGENCY FUNDS JUNE 30, 2020

	INSURANCE FUND	ACTIVITY FUND	TOTALS (Memorandum Only)
<u>ASSETS</u>			
Cash and Cash Equivalents	\$900,000	26,923	926,923
Total Assets	\$900,000	26,923	926,923
LIABILITIES AND FUND EQUITY			
Liabilities:			
Warrants Outstanding	\$0	3,304	3,304
Total Liabilities	0	3,304	3,304
Fund Equity:			
Restricted for Student Activities		23,104	23,104
Restricted for Administrative Activities Restricted for Insurance Purposes	900,000	515	515 900,000
Restricted for insurance Furposes	900,000		
Total Fund Equity	900,000	23,619	923,619
Total Liabilities and	4440.055	00.000	000 000
Fund Equity	\$900,000	26,923	926,923

The notes to the financial statements are an integral part of this statement.



1. Summary of Significant Accounting Policies

The government-wide financial statements of the Caddo/Kiowa Technology Center School District No. 2 (the "District") have been prepared in accordance with generally accepted accounting principles. However, the other supplementary information has prepared in accordance with a statutory basis prescribed by the State Department of Education, which is a comprehensive basis of accounting other than generally accepted accounting principles. The more significant of the District's accounting policies are described below.

A. Reporting Entity

The District is a corporate body for public purposes created under Title 70 of the Oklahoma Statutes and, accordingly, is a separate entity for operating and financial reporting purposes. The District is part of the public school system of Oklahoma under the general direction and control of the State Board of Education and is financially dependent on support from the State of Oklahoma. The general operating authority for the public school system is the Oklahoma School Code contained in Title 70, Oklahoma Statutes.

The governing body of the District is the Board of Education composed of elected members. The appointed superintendent is the executive officer of the District.

In evaluating how to define the district for financial reporting purposes, management has considered all potential component units. The decision to include a potential component unit in the reporting entity was made by applying the criteria established by the Governmental Accounting Standards Board The basic --but not the only --criterion for including a potential component unit within the reporting entity is the governing body's ability to exercise oversight responsibility. The most significant manifestation of this ability is financial interdependency. Other manifestations of the ability to exercise oversight responsibility include, but are not limited to, the selection of governing authority, the designation of management, the ability to significantly influence operations and accountability for fiscal matters. A second criterion used in evaluating potential component units is the scope of public service. Application of this criterion involves considering whether the activity benefits the District and/or its citizens, or whether the activity is conducted within the geographic boundaries of the District and is generally available to its patrons. A third criterion used to evaluate potential component units for inclusion or exclusion from the reporting entity is the existence of special financing relationships, regardless of whether the District is able to exercise oversight responsibilities. Based upon the application of these criteria, there are no potential component units included in the District's reporting entity.

1. Summary of Significant Accounting policies - continued

B. Basic Financial Statements

New Reporting Standard

In June 1999, the GASB issued Statement No.34 "Basic Financial Statements and Management's Discussion and Analysis for State and Local Government." This statement establishes new financial reporting requirements for state and local governments throughout—the United States. It creates new information and restructures much of the information that governments have presented in the past. Comparability with reports issued in all prior years is affected. The District is required to implement this standard for the fiscal year ending June 30, 2020.

The government-wide financial statements (i.e., the statement of net assets and the statement of activities) report information on all of the non-fiduciary activities of the primary government. For the most part, the effect of inter-fund activity has been removed from these statements. Governmental activities are normally supported by taxes and intergovernmental revenues.

The statement of activities demonstrates the degree to which the direct expenses of a given function or segment are offset by program revenues. Direct expenses are those that are clearly identifiable with a specific function. Program revenues include: (1) tuition or fees paid by student or citizens of the District, and (2) grants and contributions that are restricted to meeting the operational or capital requirements of a particular function. Taxes and other items, including state aid, that are not properly included among program revenues are reported as general revenues.

Funds are classified into three categories: governmental, proprietary, and fiduciary. Each category, in turn, is divided into separate "fund types."

Governmental Fund Types

Governmental funds are used to account for all or most of a government's general activities, including the collection and disbursement of earmarked monies (special revenue funds), the acquisition or construction of general fixed assets (capital projects funds) and the servicing of general long-term debt (debt service funds).

General Fund - The general fund is used to account for all financial transactions except those required to be accounted for in another fund. Major revenue sources include state and local property taxes and state funding under the Foundation and Incentive Aid Program. Expenditures include all costs associated with the daily operations of the schools except construction and debt service on bonds and other long-term debt. The general fund includes federal and state restricted monies that must be expended for specific programs.

1. Summary of Significant Accounting Policies - continued

B. Basic Financial Statements - continued

<u>Special Revenue Funds</u> - The special revenue funds include the District's Building Fund. The Building Fund consists of monies derived from property taxes levied for the purpose of erecting, remodeling or repairing buildings and for purchasing furniture and equipment.

<u>Debt Service Fund</u> - The debt service fund is normally the District's Sinking Fund and is used to account for the accumulation of financial resources for the payment of general long-term debt principal, interest and related costs. The primary revenue sources are local property taxes levied specifically for debt service and interest earnings from temporary investments.

<u>Capital Projects Funds</u> - The capital projects funds are normally the District's Bond Funds and are used to account for the proceeds of bond sales to be used exclusively for acquiring school sites, constructing and equipping new school facilities, renovating existing facilities and acquiring transportation equipment.

Proprietary Fund Types

Proprietary funds are used to account for activities similar to those found in the private sector, where the determination of net income is necessary or useful to sound financial administration. Goods or services from such activities can be provided either to outside parties (enterprise funds) or to other departments or agencies primarily within the District (internal service funds). The District did not maintain any proprietary funds during the year under review.

Fiduciary Fund Types

Fiduciary funds are used to account for assets held on behalf of outside parties, including other governments, or on behalf of other funds within the District. When these assets are held under the terms of a formal trust agreement, either a nonexpendable trust fund or an expendable trust fund is used. The terms "nonexpendable" and "expendable" refer to whether or not the District is under an obligation to maintain the trust principal. Agency funds generally are used to account for assets that the District holds on behalf of others as their agent and do not involve measurement of results of operations.

<u>Trust and Agency Funds</u> - The trust and agency funds group includes the School Activities Funds which are maintained at various sites throughout the District. The School Activities Funds are used to account for monies collected principally through fundraising efforts of the students and District-sponsored groups. The administration is responsible, under the authority of the Board, for collecting, disbursing and accounting for these activity funds.

1. Summary of Significant Accounting Policies (continued)

B. Basic Financial Statements (continued)

Account Groups

GASB Statement No. 34 eliminates the presentation of account groups, but provides for these records to be maintained and incorporates the information into the governmental column in the government-wide statement of net assets.

Memorandum Only - Total Column

The total column on the general purpose financial statements is captioned "memorandum only" to indicate that it is presented only to facilitate financial analysis. Data in this column does not present financial position, results of operations or cash flows in conformity with generally accepted accounting principles. Neither is such data comparable to a consolidation. Interfund eliminations have not been made in the aggregation of this data.

C. Basis of Accounting

Basis of accounting refers to when revenues and expenditures are recognized in the accounts and reported in the financial statements. Basis of accounting relates to the timing of the measurements made, regardless of the measurement focus applied.

In the other supplemental information section, all governmental and expendable trust funds are accounted for using the Statutory basis of accounting. Revenues are recognized when they are received rather than earned under this method of accounting. Also, under the Statutory basis of accounting, expenditures are generally recognized when encumbered or reserved rather than at the time the related fund liability is incurred.

D. Budgets and Budgetary Accounting

The District is required by state law to prepare an annual budget. A preliminary budget must be submitted to the Board of Education by December 31 for the fiscal year beginning the following July 1. If the preliminary budget requires an additional levy, the District must hold an election on the first Tuesday in February to approve the levy. If the preliminary budget does not require an additional levy, it becomes the legal budget. If an election is held and the taxes are approved, then the preliminary budget becomes the legal budget. If voters reject the additional taxes, the District must adopt a budget within the approved tax rate.

1. Summary of Significant Accounting Policies (continued)

D. <u>Budgets and Budgetary Accounting (continued)</u>

A budget is legally adopted by the Board of Education for the General Fund and Special Revenue Funds that includes revenues and expenditures. The budget is prepared on the same basis of accounting as the financial statements. All appropriations lapse at the end of each fiscal year.

Encumbrances represent commitments related to unperformed contracts for goods or services. Encumbrance accounting, under which purchase orders and other commitments of resources are recorded as expenditures of the applicable fund, is utilized in all governmental funds of the District.

E. Assets, Liabilities and Fund Balance

<u>Cash and Cash Equivalents</u> - For the purpose of the financial statements, the District considers all cash on hand, demand deposits and highly liquid investments with an original maturity of three months or less when purchased to be cash and cash equivalents.

<u>Investments</u> - Investments consist of direct obligations of the United States Government and Agencies with maturities greater than three months when purchased. All investments are recorded at cost, which approximates market value.

<u>Property Tax Revenues</u> - The District is authorized by state law to levy property taxes which consist of ad valorem taxes on real and personal property within the District. The County Assessor, upon receipt of the certification of tax levies from the county excise board, extends the tax levies on the tax roll for submission to the county treasurer prior to October 1. The county treasurer must commence tax collection within fifteen days of receipt of the tax rolls. The first half of taxes is due prior to January 1. The second half is due prior to April 1.

If the first payment is not made timely, the entire tax becomes due and payable on January 2. The second half of the taxes becomes delinquent on April 1 of the year following the year of assessment. If not paid by the following October 1, the property is offered for sale for the amount of taxes due. The owner has two years to redeem the property by paying the taxes and penalty owed. If at the end of two years the owner has not done so, the purchaser is issued a deed to the property.

1. Summary of Significant Accounting Policies (continued)

E. <u>Assets, Liabilities and Fund Balance (continued)</u>

<u>Inventories</u> - Supply inventories are not presented in the financial statements and are not included in determining the District's fund balances in accordance with the Statutory basis of accounting.

<u>Fixed Assets and Property, Plant and Equipment</u> The capital assets for the year ended June 30, 2020 are as follows:

	Beginning Balance	Increases	Decreases	Ending Balance
Capital Assets	\$11,878,280.	212,858.	(597,542)	11,493,596.
Less accumulated Depreciation	(7,385,773.)	(356,422)		(7,742,195.)
	\$ 4,492,507.	(143.564)	(597,542)	3,751,401.

<u>Long-Term Debt</u> - Long-term debt is recognized as a liability of a governmental fund when due or when resources have been accumulated in the debt service fund for payment early in the following year. For other long-term obligations, only that portion expected to be financed from expendable available financial resources is reported as a fund liability of a governmental fund. The remaining portion of such obligations is reported in the general long-term debt account group. Long-term liabilities expected to be financed from proprietary fund operations are accounted for in those funds.

<u>Fund Balance</u> - Fund Balance represents the funds not encumbered by purchase order, legal contracts or outstanding warrants.

F. Revenue. Expenses and Expenditures

<u>State Revenues</u> - Revenues from state sources for current operations are primarily governed by the state aid formula under the provisions of Article XVIII, Title 70, Oklahoma Statutes. The State Board of Education administers the allocation of state aid funds to school districts based on information accumulated from the districts.

After review and verification of reports and supporting documentation, the State Department of Education may adjust subsequent fiscal period allocations of money for prior years' errors disclosed by review. Normally, such adjustments are treated as reductions or additions of revenue of the year when the adjustment was made.

1. Summary of Significant Accounting Policies (continued)

F. Revenue, Expenses and Expenditures (continued)

The District receives revenue from the state to administer certain categorical educational programs. State Board of Education rules require that revenue earmarked for these programs be expended only for the program for which the money is provided and require that the money not expended as of the close of the fiscal year be carried forward into the following year to be expended for the same categorical programs. The State Department of Education requires that categorical educational program revenues be accounted for in the general fund.

<u>Inter-fund Transactions</u> - Quasi-external transactions are accounted for as revenues, expenditures or expenses. Transactions that constitute reimbursements to a fund or expenditures/expenses initially made from it that are properly applicable to another fund, are recorded as expenditures/expenses in the fund that is reimbursed.

All other inter-fund transactions, except quasi-external transactions and reimbursements, are reported as transfers. Nonrecurring or non-routine permanent transfers of equity are reported as residual equity transfers. All other inter-fund transfers are reported as operating transfers. There were no operating transfers or residual equity transfers during fiscal year 2020.

2. Deposits and Investment Risks

Custodial Credit Risk - The District's policy as it relates to custodial credit risk is to secure its uninsured deposits with collateral, valued at no more than market value, at least at a level of 100 percent of the uninsured deposits and accrued interest thereon. The investment policy and state law also limits acceptable collateral to U.S. Treasury and agency securities and direct debt obligations of the state, municipalities, counties, and school districts in the state of Oklahoma, surety bonds, and letters of credit. As required by Federal 12 U.S.C.A., Section 1823(e), all financial institutions pledging collateral to the District must have a written collateral agreement approved by the board of directors or loan committee.

At June 30, 2020, the District was not exposed to custodial credit risk as defined above.

Investment Credit Risk – The District's investment policy limits investments to those allowed in state law applicable to school districts as follows:

a. Direct obligations of the U.S. Government, its agencies and instrumentalities to which the full faith and credit of the U.S. Government is pledged, or obligations to the payment of which the full faith and credit of the State is pledged.

2. Deposits and Investment Risks (continued)

b. Certificates of deposit or savings accounts that are either insured or secured with acceptable collateral with in-state financial institutions, and fully insured certificates of deposit or savings accounts in out-of-state financial institutions.

Investment Credit Risk (continued) - Investment credit risk is the risk that an issuer or other counterparty to an investment will not fulfill its obligations. The District has no formal policy limiting investments based on credit rating, but discloses any such credit risk associated with their investments. Unless there is information to the contrary, obligations of the U.S. government or obligations explicitly guaranteed by the U.S. government are not considered to have credit risk and do not require disclosure of credit quality.

Investment Interest Rate Risk – Interest rate risk is the risk that changes in interest rates will adversely affect the fair value of an investment. The District's investment policy limits investments to those with a short-term maturities, as a means of managing exposure to fair value losses arising from increasing interest rates. The District discloses it exposure to interest rate risk by disclosing the maturity dates of its various investments.

Concentration of Investment Credit Risk – Exposure to concentration of credit risk is considered to exist when investments in any one issuer represent a significant percent of total investments of the District (any over 5 percent are disclosed). Investments issued or explicitly guaranteed by the U.S. government and investments in mutual funds, external investment pools, and other pooled investments are excluded from this consideration. The District's investment policy requires diversification of investments.

At June 30, 2020, the District had no concentration of credit risk as defined above.

3. **General Long-Term Debt**

State statutes prohibit the District from becoming indebted in an amount exceeding the revenue to be received for any fiscal year without approval by the District's voters. Bond issues have been approved by the voters and issued by the District for various capital improvements. These bonds are required to be fully paid serially within 25 years from the date of issue.

General long-term debt of the District normally consists of bonds payable and related interest. The District had no other long-term debt for the year ended June 30, 2020, other than obligations which existed under lease purchase contracts. In accordance with Oklahoma law, lease purchase agreements and other contracts must be affirmed in each subsequent fiscal year in order to remain in effect.

4. Retirement Plan – Oklahoma Teacher's Retirement System (OTRS)

Plan Description

The District as the employer, participates in the Oklahoma Teachers Retirement Plan—a cost-sharing multiple-employer defined benefit pension plan administered by the Oklahoma Teachers Retirement System (OTRS). Title 70 O.S. Sec. 17-105 defines all retirement benefits. The authority to establish and amend benefit provisions rests with the State Legislature. OTRS issues a publicly available financial report that can be obtained at www.ok.gov/OTRS.

Benefits Provided:

OTRS provides retirement, disability, and death benefits to members of the plan.

Benefit provisions include:

- Members become 100% vested in retirement benefits earned to date after five years of credited Oklahoma service. Members who joined the System on June 30, 1992 or prior are eligible to retire at maximum benefits when age and years of creditable service total 80. Members joining the System after June 30, 1992 are eligible for maximum benefits when their age and years of creditable service total 90. Members whose age and service do not equal the eligible limit may receive reduced benefits as early as age 55, and at age 62 receive unreduced benefits based on their years of service. The maximum retirement benefit is equal to 2% of final compensation for each year of credited service.
- Final compensation for members who joined the System prior to July 1, 1992 is defined as the average salary for the three highest years of compensation. Final compensation for members joining the System after June 30, 1992 is defined as the average of the highest five consecutive years of annual compensation in which contributions have been made. The final average compensation is limited for service credit accumulated prior to July 1, 1995 to \$40,000 or \$25,000, depending on the member's election. Monthly benefits are 1/12 of this amount. Service credits accumulated after June 30, 1995 are calculated based on each member's final average compensation. Upon the death of a member who has not yet retired, the designated beneficiary shall receive the member's total contributions plus 100% of interest earned through the end of the fiscal year, with interest rates varying based on time of service. A surviving spouse of a qualified member may elect to receive, in lieu of the aforementioned benefits, the retirement benefit the member was entitled to at the time of death as provided under the Joint Survivor Benefit Option.

Oklahoma Teachers' Retirement System (OTRS) (continued)

- Upon the death of a retired member, the System will pay \$5,000 to the designated beneficiary, in addition to the benefits provided for the retirement option selected by the member.
- A member is eligible for disability benefits after ten years of credited Oklahoma service. The disability benefit is equal to 2% of final average compensation for the applicable years of credited service.
- Upon separation from the system, members' contributions are refundable with interest based on certain restrictions provided in the plan, or by the IRC (Internal Revenue Code).
- Members may elect to make additional contributions to a taxsheltered annuity program up to the exclusion allowance provided under the IRC under Code Section 403(b).

Contributions

The contributions requirements of the Plan are at an established rate determine by Oklahoma Statute, as amended by the Oklahoma Legislature, and are not based on actuarial calculations. Employees are required to contribute 7% percent of their annual pay. Participating employers are required to contribute 9.5% of the employees' annual pay and an additional 7.7% for any employees' salaries covered by federal funds. Contributions to the pension plan from the District were \$476,538.

Pension Liabilities, Pension Expense, Deferred Outflows of Resources, and Deferred Inflows of Resources Related to Pensions

At June 30, 2020, the District reported a liability of \$7,205,914 for its proportionate share of the net pension liability. The net pension liability was measured as of June 30, 2019, and the total pension liability used to calculate the net pension liability was determined by an actuarial valuation as of June 30, 2019. The District's proportion of the net pension liability was based on the District's contributions received by the pension plan relative to the total contributions received by pension plan for all participating employers as of June 30, 2019. Based upon this information, the District's proportion was 0.10888357%.

For the year ended June 30, 2020, the District recognized pension expense of \$630,313. At June 30, 2020, the District reported deferred outflows of resources and deferred inflows of resources related to pensions from the following sources:

Oklahoma Teachers' Retirement System (OTRS) (continued)

D.W.		ferred Outflows f Resource	erred Inflows Resources
Differences between expected and actual experience	\$	48,870	\$ 308,795
Changes of assumption		378,326	243,185
Net difference between projected and actual earnings on pension plan investments	l	369,907	
Changes in District's proportion and differences between District contributions and proportionate share of contributions		88,391	902,542
District contributions subsequent to the measurement date	_	476,538	
Total	\$ _	1,362,032	\$ 1,454,522

The \$476,538 reported as deferred outflows of resources related to pensions resulting from District contributions subsequent to the measurement date will be recognized as a reduction of the net pension liability in the year ended June 30, 2021. Other amounts reported as deferred outflows of resources and deferred inflows of resources related to pensions will be recognized in pension expense as follows:

Year ended June 30 th ,		
	2021	\$ (115,998)
	2022	(316,433)
	2023	(152,395)
	2024	20,114
	2025	(4,316)
		\$ <u>(569,028)</u>

Oklahoma Teachers' Retirement System (OTRS) (continued)

Actuarial Assumptions

The total OTRS pension liability as of June 30, 2019, was determined based on an actuarial valuation using the following actuarial assumptions:

- Actuarial Cost Method Entry Age
- Inflation 2.50%
- Future Ad Hoc cost of living increases None
- Salary Increases Composed of 3.25% inflation, plus a servicerelated component ranging from 0% to 8% based upon years of service.
- Investment Rate of Return 7.50%
- Retirement Age Experience-based table of rates based on age, service, and gender. Adopted by the Board in May 2015 in conjunction with the five year experience study for the period ending June 30, 2014.
- Mortality Rates After Retirement Males: RP-2000 Combined Mortality Table for males with White Collar adjustments. Generational mortality improvements in accordance with Scale BB from table's base year of 2000. Females: GRS Southwest Region Teacher Mortality Table, scaled at 105%. Generational mortality improvements in accordance with Scale BB from the table's base year of 2012.
- Mortality Rates For Active Members RP-2000 Employer Mortality tables, with male rates multiplied by 60% and female rates multiplied by 50%.

	Long-Term Expected			
	Target Asset	Real		
Asset Class	Allocation	Rate of Return		
Domestic Equity	38.5%	7.5%		
International Equity	19.0%	8.5%		
Fixed Income	23.5%	2.5%		
Real Estate**	9.0%	4.5%		
Alternative Assets	10.0%	6.1%		
Total	100.0%			

^{**}The Real Estate total expected return is a combination of US direct real estate (unleveraged) and US value added real estate (unleveraged.)

Oklahoma Teachers' Retirement System (OTRS) (continued)

Discount Rate

A single discount rate of 7.5% was used to measure the total pension liability as of June 30, 2019. This single discount rate was based solely on the expected rate of return on pension plan investments of 7.5%. Based on the stated assumptions and the projection of cash flows, the pension plan's fiduciary net position and future contributions were projected to be available to finance all projected future benefit payments of current plan members. Therefore, the long-term expected rate of return on pension plan investments was applied to all periods of projected benefit payments to determine the total pension liability. The projection of cash flows used to determine this single discount rate assumed that plan member and employer contributions will be made at the current statutory levels and remain a level percentage of payrolls. The projection of cash flows also assumed that the State's contribution plus the matching contributions will remain a constant percent of projected member payroll based on the past five years of actual contributions.

Sensitivity of the Net Pension Liability to Changes in the Discount Rate

The following presents the net pension liability of the employers calculated using the discount rate of 7.5%, as well as what the Plan's net pension liability would be if it were calculated using a discount rate that is 1 percentage point lower (6.5%) or 1 percentage point higher (8.5%) than the current rate:

	1% Decrease	Current Discount	1% Increase
	6.5%	Rate 7.5%	8.5%
Employers' net pension liability	\$ 10,153,920	\$ 7,205,914	\$ 4,739,761

Pension plan fiduciary net position

Detailed information about the pension plan's fiduciary net position is available in the separately issued financial report of the OTRS; which can be located at www.ok.gov/OTRS.

CADDO/KIOWA TECHNOLOGY CENTER SCHOOL DISTRICT NO. 2 NOTES TO FINANCIAL STATEMENTS FOR THE YEAR ENDED JUNE 30, 2020

5. Risk Management and Litigation

The District is exposed to various risks of losses related to torts; theft of, damage to, and destruction of assets; errors and omissions; injuries to employees; and natural disasters. Therefore, insurance coverage is obtained from various insurance carriers.

Management estimates that the amount of actual or potential claims against the District as of June 30, 2020, will not materially affect the financial condition of the District. Therefore, none of the Districts funds contain any provisions for these types of losses.

6. **Contingencies**

Amounts received or receivable from grantor agencies are subject to audit and adjustment by grantor agencies. Any disallowed claims, including amounts already collected, may constitute a liability of the applicable funds. The amount, if any, of expenditures which may be disallowed by the grantor cannot be determined at this time although the District expects such amounts, if any, to be immaterial.

7. Subsequent Events

Subsequent events have been evaluated through December 8, 2020, which is the date the financial statements were issued.



CADDO / KIOWA COUNTY TECHNOLOGY CENTER NO. 2 CADDO COUNTY, OKLAHOMA SCHEDULE OF DISTRICT'S PROPORTIONATE SHARE OF THE NET PENSIONS LIABILITY AND SCHEDULE OF DISTRICT CONTRIBUTIONS FOR THE YEAR ENDED JUNE 30, 2020

SCHEDULE OF DISTRICT'S PROPORTIONATE SHARE OF THE NET PENSION LIABILITY

	2020	2019	2018	2017	2016	2015
District's Proportion of the Net Pension Liability	0.1089%	0.1089%	0.1165%	0.1178%	0.1221%	0.1217%
District's Proportionate Share of the Net Pension Liability	\$7,205,914	\$6,579,722	\$7,712,119	\$9,870,127	\$7,415,184	\$6,546,015
District's Covered-Employee Payroll	\$5,015,985	\$5,049,025	\$4,097,677	\$4,740,565	\$4,393,545	\$4,556,064
District's Proportionate Share of the Net Pension Liability as a % of its covered-employee payroll	144%	130%	188%	208%	169%	144%
Plan fiduciary net position as a % of Total Pension Liability	71.56%	72.74%	69.32%	62.24%	70.31%	72.43%

Notes to Schedule:

Only these years are presented because ten year data is not yet available.

The amounts presented for each fiscal year were determined as of June 30th of the prior year.

SCHEDULE OF DISTRICT'S CONTRIBUTIONS

	2020	2019	2018	2017	2016	2015	
Contractually Required Contributions	\$476,538	\$479,658	\$389,279	\$450,354	\$417,387	\$432,826	
Contributions in Relation to the Contractually Required Contributions	476,538	479.658	389.279	450.354	417.387	432.826	
Contribution Deficiency (Excess)	\$0	\$0	\$0	\$0_	\$0	\$0	
District's Covered-Employee Payroll	\$5,015,985	\$5,049,025	\$4,097,677	\$4,740,565	\$4,393,545	\$4,556,064	
Contribution as a % of Covered-Employee Payroll	9.50%	9.50%	9.50%	9.50%	9.50%	9.50%	

Notes to Schedule:

Only these years are presented because ten year data is not yet available.

SUPPORTING SCHEDULES AND REPORTS REQUIRED BY GOVERNMENT AUDITING STANDARDS

CADDO KIOWA TECHNOLOGY CENTER CADDO COUNTY, OKLAHOMA

COMBINING STATEMENT OF REVENUES, EXPENDITURES, AND CHANGES IN FUND BALANCE STATUTORY BASIS - BUDGET AND ACTUAL - GENERAL FUND AND BUDGETED SPECIAL REVENUE FUNDS FOR THE YEAR ENDED JUNE 30, 2020

	General Fund			Special Revenue Funds			
	Original/ Final		Variance Favorable			Variance Favorable	
	Budget	Actual	(Unfavorable)	Budget	Actual	(Unfavorable)	
REVENUES:							
Local Sources	\$3,505,160	3,790,588	285,428	269,778	394,516	124,738	
State Sources	5,365,656	5,407,356	41,700			0	
Federal Sources	319,546	607,722	288,176			0	
Total Revenues	9,190,362	9,805,666	615,304	269,778	394,516	124,738	
EXPENDITURES :							
Instruction	5,326,541	3,878,529	1,448,012	782,980		782,980	
Support Services	5,026,106	4,190,500	835,606	274,000		274,000	
Non-Instructional Services	908,668	747,452	161,216			0	
Facilities Acquisition & Construction Services	203,000	24,109	178,891	631,422	619,509	11,913	
Other Outlays	135	5,270	(5,135)			0	
Other Uses	223,861	62,801	161,060			0	
Total Expenditures	11,688,311	8,908,661	2,779,650	1,688,402	619,509	1,068,893	
Revenues Over (Under) Expenditures	(2,497,949)	897,005	3,394,954	(1,418,624)	(224,993)	1,193,631	
OTHER FINANCING SOURCES (USES):							
Return of Assets	25,887	165	(25,722)	2.649		(2,649)	
Estopped Warrants		158	158	_, -, -, -, -		(=,0.0)	
Deobligation of Prior Year Funds		21,779	21,779		582	582	
Total Other Financing Sources (Uses)	25,887	22,102	(3,785)	2,649	582	(2,067)	
Revenue and Other Sources Over							
(Under) Expenditures and Other Uses	(2,472,062)	919,107	3,391,169	(1,415,975)	(224,411)	1,191,564	
Fund Balance, Beginning of Year	2,472,062	2,472,062	0	1,415,975	1,415,975	0	
Fund Balance, End of Year	\$0	3,391,169	3,391,169	0	1,191,564	1,191,564	



CADDO KIOWA TECHNOLOGY CENTER DISTRICT NO. 2 CADDO COUNTY, OKLAHOMA SCHEDULE OF FEDERAL FINANCIAL ASSISTANCE FOR THE YEAR ENDED JUNE 30, 2020

	Project Number	Federal CFDA Number	Program or Award Amount	Cash/ Beginning Balance at July 1, 2019	Federal Receipts	Federal Expenditures	Refunded	Cash/ Ending Balance at June 30, 2020
Passed Through Department of Vocational and Technical Education Carl D Perkins								
Secondary	423	84 048	\$90.053.09		60 461 72	84 825 60		(24,363.88)
Secondary - Prior Year	799	84 048		(25,570 30)	25,570 30			0 00
Tech Centers That Work	429	84 048	12,000 00		0 00	11,929.88		(11,929.88)
Tech Centers That Work - Prior Year Bid Assistance	799 436	84 048 12.002	23.250 00		23.250 00	22.250.00		0 00
TANE	452	93.558	148,000 00		101.125.78	23,250.00 145,295.13		0.00 (44,169.35)
TANF - Prior Year	799	93.558		(32,245 94)	32,245 94			0 00
Total			273,303.09	(57,816 24)	242,653.74	265,300 61	0.00	(80,463.11)
U.S Department of Education								
Direct Programs								
Adult Education & Literacy	731	84.002	104,234.18		49,352 67	38,644 42		10,708 25
Adult Education & Literacy Cares Grant	799	84 002	67.384 22	(10,460 50)	10,460 50	0.550.04		0 00
FSEOG		84 007	2,279 42		67,384 22 2,279,42	6,559.04 2,279.42		60,825.18 0.00
FSEOG - Administrative Fee		84.007	244 00		244 00	244.00		0.00
Pell Grants	474	84.063	244 00		221.915.57	210.339.84	11.575.73	0.00
Pell Grants - Administrative Fee	474	84.063	295 00		295 00	295.00	11,010.10	0.00
Pell Grants - Administrative Fee - Prior Year	799	84 063						0.00
Total			174,436 82	(10,460.50)	351,931 38	258,361.72	11,575.73	71,533 43
Passed Through State Department								
of Education:								
U.S Department of Agriculture Food Service Program		10.558	42.204.82		10.000.00	40.004.00		
Food Service Program - Prior Year		10.558	42,264 82	(7,275.65)	40,220.23 7.275.65	42,264 82		(2,044 59) 0 00
1 000 0811106 1 TOGISHII - 1 TIOF TESS		10.550		(1,213.03)	1,213 03			
Total			42,264.82	(7,275.65)	47,495.88	42,264.82	0.00	(2,044.59)
Passed Through State Department								
of Human Services Child Care Services	775	93 667	87.791 99		86.660.39	07 704 00		// /7/ 00)
Child Care Services - Prior Year	799	93.667	07,791 99	(7,262.50)	7.262.50	87,791 99		(1,131.60) 0.00
								0.00
Total			87,791.99	(7,262.50)	93,922 89	87,791.99	0.00	(1,131.60)
Other Federal Assistance								
Washita Valley Head Start	777	93.709	49,128.83		49,128 83	49,128.83		0.00
Washita Valley Head Start	779	93 709	48,942.22		40.844.60	48,942.22		(8,097.62)
Washita Valley Head Start - Prior Year	799	93 709		(3,659.85)	3,659 85			0 00
Total			98,071.05	(3,659.85)	93,633.28	98,071 05	0.00	(8,097.62)
Total Federal Assistance			\$675.867.77	(86.474.74)	829,637 17	751,790 19	11.575.73	(20.203.49)

No Federal awards were passed through to subrecipients

The 10% de minimis indirect cost rate allowed by the Uniform Guidance was not elected

See Independent Auditors' Report

See Accompanying Notes to Financial Statements

CADDO KIOWA TECHNOLOGY CENTER NO. 2 CADDO COUNTY, OKLAHOMA

COMBINING STATEMENT OF ASSETS AND LIABILITIES - STATUTORY BASIS (ALL GOVERNMENTAL FUND TYPES AND SIMILAR TRUST FUNDS) JUNE 30, 2020

	Governmenta	l Fund Types	Fiduciary Fund Types	Totals
	General	Special Revenue	Trust and Agency	(Memorandum Only)
<u>ASSETS</u>				
Cash and Cash Equivalents	\$3,896,454	1,795,587	926,923	6,618,964
Total Assets	\$3,896,454	1,795,587	926,923	6,618,964
LIABILITIES				
Warrants Payable Reserved for Encumbrances	\$284,060 221,225	604,023	3,304	287,364 825,248
Total Liabilities	505,285	604,023	3,304	1,112,612
FUND EQUITY				
Fund Balances: Restricted for Student Activities Restricted for Insurance Fund Restricted for Building Projects Unassigned	3,391,169	1,191,564	23,619 900,000	23,619 900,000 1,191,564 3,391,169
Total Fund Balance	3,391,169	1,191,564	923,619	5,506,352
Total Liabilities and Fund Equity	\$3,896,454	1,795,587	926,923	6,618,964

See Independent Auditors' Report

CADDO KIOWA TECHNOLOGY CENTER NO. 2 CADDO COUNTY, OKLAHOMA

COMBINING STATEMENT OF REVENUES, EXPENDITURES, AND CHANGES IN FUND BALANCE STATUTORY BASIS - ALL GOVERNMENTAL FUND TYPES AND SIMILAR TRUST FUNDS FOR THE YEAR ENDED JUNE 30, 2020

	Governn Fund T		Fiducuary Fund Types Trust	Totals
DEVENUEO.	General	Special Revenue	and Agency	(Memorandum Only)
REVENUES: Local Sources State Sources Federal Sources	\$3,790,588 5,407,356 607,722	394,516	769,164 1,125 256,641	4,954,268 5,408,481 864,363
Total Revenues Collected	9,805,666	394,516	1,026,930	11,227,112
EXPENDITURES: Instruction Support Services Non-Instructional Services Facilities Acquisition & Construction Services Other Outlays Other Uses	3,878,529 4,190,500 747,452 24,109 5,270 62,801	619,509	256,641 755,242	4,135,170 4,190,500 1,502,694 643,618 5,270 62,801
Total Expenditures	8,908,661	619,509	1,011,883	10,540,053
Revenues Over (Under) Expenditures	897,005	(224,993)	15,047	687,059
OTHER FINANCING SOURCES (USES): Return of Assets Estopped Warrants Deobligation of Prior Year Funds	165 158 21,779	582		165 158 22,361
Total Other Financing Sources (Uses):	22,102	582	0	22,684
Revenue and Other Sources Over (Under) Expenditures and Other Uses	919,107	(224,411)	15,047	709,743
Fund Balance Unreserved, Beginning of Year	2,472,062	1,415,975	908,572	4,796,609
Fund Balance Unreserved, End of Year	\$3,391,169	1,191,564	923,619	5,506,352

CADDO KIOWA TECHNOLOGY CENTER NO. 2 CADDO COUNTY, OKLAHOMA COMBINING STATEMENT OF ASSETS AND LIABILITIES - REGULATORY BASIS TRUST AND AGENCY FUNDS JUNE 30, 2020

	INSURANCE FUND	ACTIVITY FUND	TOTALS (Memorandum Only)
<u>ASSETS</u>			
Cash and Cash Equivalents	\$900,000	26,923	926,923
Total Assets	\$900,000	26,923	926,923
LIABILITIES AND FUND EQUITY			
Liabilities: Warrants Outstanding Reserved for Encumbrances	\$0	3,304	3,304
Total Liabilities	0	3,304	3,304
Fund Equity: Restricted for Insurance Fund Restricted for Student Activities	900,000	23,619	900,000 23,619
Total Fund Equity	900,000	23,619	923,619
Total Liabilities and Fund Equity	\$900,000	26,923	926,923

CADDO KIOWA TECHNOLOGY CENTER NO. 2 CADDO COUNTY, OKLAHOMA COMBINING STATEMENT OF REVENUES, EXPENDITURES AND CHANGES IN FUND BALANCES - REGULATORY BASIS TRUST AND AGENCY FUNDS FOR THE YEAR ENDED JUNE 30, 2020

	INSURANCE FUND	ACTIVITY FUND	TOTALS (Memorandum Only)
Revenues: Local Sources State Sources Federal Sources	\$0	769,164 1,125 256,641	769,164 1,125 256,641
Total Revenues Collected	0	1,026,930	1,026,930
Expenditures: Instruction Non-Instructional Services Total Expenditures	0	256,641 755,242 1,011,883	256,641 755,242 1,011,883
Excess of Revenues Over Expenditures	0	15,047	15,047
Other Financing Sources (Uses): Return of Assets			0
Total Other Financing Sources (Uses):	0	0	0
Excess of Revenues and Other Sources Over (Under) Expenditures and Other Uses	0	15,047	15,047
Fund Balance, Beginning of Year	900,000	8,572	908,572
Fund Balance, End of Year	\$900,000	23,619	923,619

CADDO KIOWA TECH CENTER CADDO COUNTY, OKLAHOMA COMBINING STATEMENT OF CHANGES IN ASSETS AND LIABILITIES REGULATORY BASIS - ACTIVITY FUND - CADDO KIOWA TECH CENTER JULY 1, 2019 TO JUNE 30, 2020

	Balance 7/01/19	<u>Deposits</u>	Transfers	Disbursed	Balance 6/30/20
Misc Admin	\$0.00	0.00	0.00	0.00	0.00
Cares Act	0.00	51,000.00	0.00	51,000.00	0.00
Pell Grants	0.00	205,641.33	4,698.51	210,339.84	0.00
Federal Work Study	0.00	0.00	0.00	0.00	0.00
Okla Promise Scholarship	0.00	1,125.00	0.00	1,125.00	0.00
TOTAL	\$0.00	257,766.33	4,698.51	262,464.84	0.00

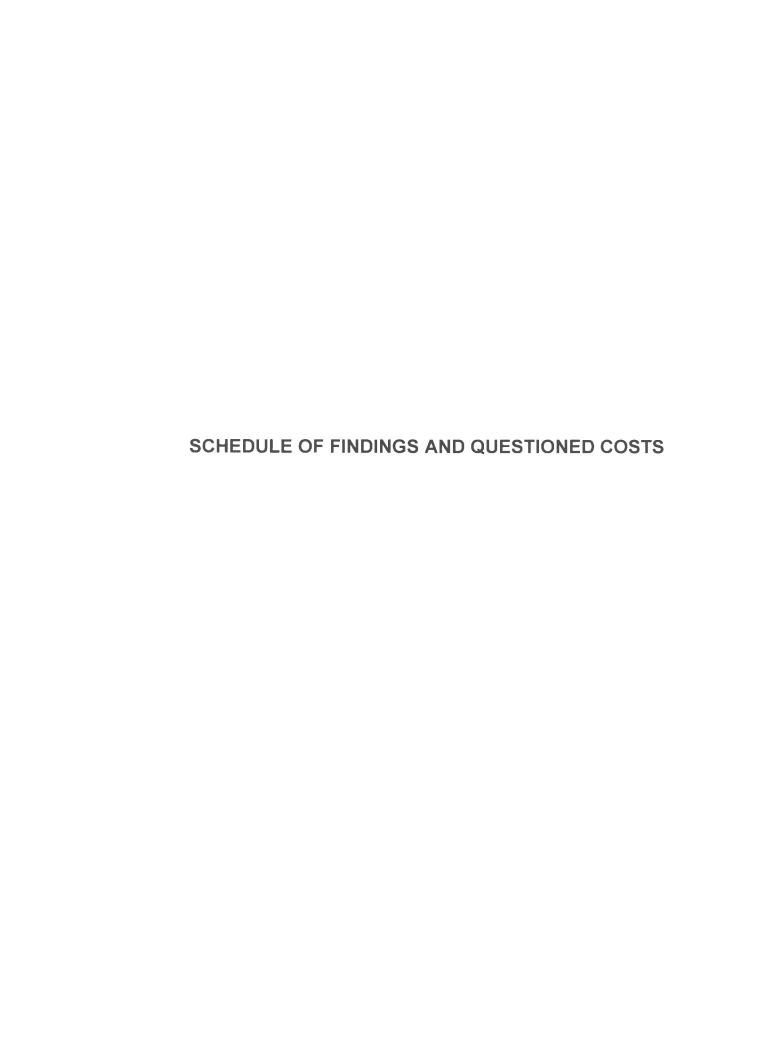
CADDO KIOWA TECH CENTER CADDO COUNTY, OKLAHOMA COMBINING STATEMENT OF CHANGES IN ASSETS AND LIABILITIES REGULATORY BASIS - ACTIVITY FUND - CADDO KIOWA TECH CENTER JULY 1, 2019 TO JUNE 30, 2020

	Balance 7/01/19	<u>Deposits</u>	<u>Transfers</u>	Disbursed	Balance 6/30/2020
CR CD All Tuitions/Refund Acct CR CD Bks, Kits, Fees, Live Wk CR CD Student Fees CR CD Public Surplus	\$1,677.41 658.00 0.00 0.00	1,059.74 49.72 0.00 0.00	0.00 0.00 0.00 0.00	2,008.39 149.50 0.00 0.00	728.76 558.22 0.00 0.00
TOTAL	\$2,335.41	1,109.46	0.00	2,157.89	1,286.98

CADDO KIOWA TECH CENTER CADDO COUNTY, OKLAHOMA

COMBINING STATEMENT OF CHANGES IN ASSETS AND LIABILITIES - REGULATORY BASIS - ACTIVITY FUND - CADDO KIOWA TECH CENTER JULY 1, 2019 TO JUNE 30, 2020

	Balance 7/01/19	<u>Deposits</u>	Transfers	Disbursed	Balance 6/30/20
Vending	\$1,439.59	6,674.20	0.00	7,598.61	515.18
Interest Account	19.17	207.42	0.00	214.28	12.31
Tuitions/Refund Acct	500.00	565,510.98	(4,698.51)	543,126.97	18,185.50
Accts Collection Specialists	0.00	1,818.23	0.00	1,818.23	0.00
WVLP	0.00	0.00	0.00	0.00	0.00
Bookstore Resale/Live Work	0.00	122,419.87	0.00	121,863.87	556.00
Instructional Supplies	3,480.00	47,701.67	0.00	49,924.45	1,257.22
SLA Service Project	0.00	2,000.00	0.00	1,992.01	7.99
Robotics/Pre-Engineer	797.37	1,000.00	0.00	0.00	1,797.37
Otha Grimes	0.00	6,650.00	0.00	6,650.00	0.00
OTAG	0.00	5,050.00	0.00	5,050.00	0.00
Public Surplus.Com	0.00	8,807.23	0.00	8,807.23	0.00
Petty Cash	0.00	215.00	0.00	215.00	0.00
TOTAL	\$6,236.13	768,054.60	(4,698.51)	747,260.65	22,331.57



CADDO KIOWA TECHNOLOGY CENTER SCHOOL DISTRICT NO. 2 CADDO COUNTY, OKLAHOMA SCHEDULE OF FINDINGS AND QUESTIONED COSTS FOR THE YEAR ENDED JUNE 30, 2020

Section I – Summary of Auditors' Results

Financial Statements

Type of auditors' report issued:		Unqualif	ied		
Internal control over financial reporting: * Material weakness(es) identified? * Significant Deficiency(ies) identified not considered to be material weakness.		Y			No None Reported
Noncompliance material to financial sta	tement noted?		Yes	X	_ No
Federal Awards					
Internal control over major programs: * Material weakness(es) identified? * Significant Deficiency(ies) identified not considered to be material weak		Ye			No None Reported
Type of auditors' report issued on comp Major programs:	liance for	Unmod	ified		
Any audit findings disclosed that are red be reported in accordance with Uniform Guidance?	quired to	Ye	es _	X	No
Identification of major programs: CFDA Number	Name of Fede	eral Progr	<u>am</u>		
84.063 93.709 93.558	Pell Gr Washit TANF	ants a Valley ŀ	Head :	Start	
Dollar threshold used to distinguish beto A and type B programs	ween type	\$750,0	00		
Auditee qualified as low-risk auditee?		X	Yes		No

CADDO KIOWA TECHNOLOGY CENTER SCHOOL DISTRICT NO. 2 CADDO COUNTY, OKLAHOMA SCHEDULE OF FINDINGS AND QUESTIONED COSTS FOR THE YEAR ENDED JUNE 30, 2020

Section II – Findings Relating to the Financial Statements

None

Section III – Findings and Questioned Costs for Federal Awards

N/A

Section IV – Status of Prior Year Audit Findings

None related to the financial statements or questioned costs for federal awards.

Section V – Management's Corrective Action Plan

N/A

ACCOUNTANT'S PROFESSIONAL LIABILITY INSURANCE AFFIDAVIT

CADDO/KIOWA TECHNOLOGY CENTER SCHOOL DISTRICT NO. 2 CADDO COUNTY, OKLAHOMA ACCOUNTANT'S PROFESSIONAL LIABILITY INSURANCE AFFIDAVIT FOR THE YEAR ENDED JUNE 30, 2020

)

County of Oklahoma)

03003504 EXP. 06/04/23

The undersigned auditing firm of lawful age, being first duly sworn on oath says that said firm had in full force and effect Accountant's Professional Liability Insurance in accordance with the "Oklahoma Public School Audit Law" at the time of audit contract and during the entire audit engagement with Caddo/Kiowa Technology Center School District No. 2 for the audit year 2019-2020.

PUTNAM & COMPANY, PLLC

Jerry W. Putnam

Subscribed and sworn to before me this 8th day of December, 2020.

Amy Ziemba, Notary Public Commission # 03003504 My commission expires

June 4, 2023.



PUTNAM & COMPANY, PLLC

CERTIFIED PUBLIC ACCOUNTANTS 169 S.E. 32ND EDMOND, OKLAHOMA 73103 (405) 348-3800 Fax (405) 348-3846

December 8, 2020

The Honorable Board of Education Caddo/Kiowa Technology Center School District No. 2 Caddo County, Oklahoma

We have audited the financial statements of Caddo/Kiowa Technology Center School District No. 2, Caddo County, Oklahoma, as of and for the year ended June 30, 2020, as listed in the table of contents, and have issued our report thereon dated December 8, 2020. As a part of our audit, we made a study and evaluation of the District's system of internal accounting control to the extent we considered necessary solely to determine the nature, timing and extent of our auditing procedures. Our study and evaluation was more limited than would be necessary to express an opinion on the system of internal accounting control taken as a whole, and we do not express such an opinion.

However, during our audit we became aware of some matters that, while not involving material weaknesses in internal accounting control, are opportunities for strengthening internal controls and operating efficiency. The memorandum that accompanies this letter summarizes our comments and suggestions regarding those matters. This letter does not affect our report dated December 8, 2020, on the financial statements of Caddo/Kiowa Technology Center School District No. 2.

We will review the status of these comments during our next audit engagement. We would be pleased to discuss these comments in further detail at your convenience, to perform any additional study of these matters or to assist you in implementing the recommendations.

We also wish to express our appreciation of the courteous attention and cooperation which we received from staff members during our engagement.

Sincerely,

Jerry VV. Putnam

JW Cutnam

PUTNAM & COMPANY, PLLC

CADDO/KIOWA TECHNOLOGY CENTER SCHOOL DISTRICT NO. 2 CADDO COUNTY, OKLAHOMA MANAGEMENT LETTER COMMENTS FOR THE YEAR ENDED JUNE 30, 2020

CURRENT YEAR'S COMMENTS AND RECOMMENDATIONS:

REVIEW OF APPROPRIATED FUND TRANSACTIONS

Our review of purchase orders and payment documentation indicated that the District was doing an excellent job of obtaining and maintaining supporting documentation for its payments. However we noted the following during our review:

<u>Findings</u>	No. of Instances
Invoice Date Before P.O. Date	1

REVIEW OF ACTIVITY FUND TRANSACTIONS

Our review of purchase orders and payment documentation indicated that the District was doing an excellent job of obtaining and maintaining supporting documentation for its payments. However we noted the following during our review:

<u>Findings</u>	No. of Instances
Invoice Date Before P.O. Date	1

DISTRICT'S RESPONSE TO AUDIT COMMENTS AND RECOMMENDATIONS

The District has received the findings and recommendations and will review current procedures in order to implement necessary changes.