

NORTHWESTERN OKLAHOMA STATE UNIVERSITY

June 30, 2011



NORTHWESTERN OKLAHOMA STATE UNIVERSITY

June 30, 2011

AUDITED FINANCIAL STATEMENTS

Independent Auditors' Report	1
Management's Discussion and Analysis	3
Statements of Net Assets	
Statements of Revenues, Expenses and Changes in Net Assets	12
Statements of Cash Flows	
Notes to Financial Statements	15
REQUIRED SUPPLEMENTARY INFORMATION	
Schedule of Funding Progress for Supplemental Retirement Annuity Plan	
and Other Post Employment Insurance Benefits Plan-Unaudited	47
REPORTS REQUIRED BY GOVERNMENT AUDITING STANDARDS AND OMB CIRC A-133	CULAR
Independent Auditors' Report on Internal Control Over Financial Reporting and on Compliance and Other Matters Based on an Audit of Financial Statements Performed ir Accordance with <i>Government Auditing Standards</i>	
Independent Auditors' Report on Compliance with Requirements That	
Could Have a Direct and Material Effect on Each Major Program and on	
Internal Control Over Compliance in Accordance With OMB Circular	
A-133 and on the Schedule of Expenditures of Federal Awards	50
Schedule of Expenditures of Federal Awards	
Notes to Schedule of Expenditures of Federal Awards	
Schedule of Findings and Questioned Costs	
Summary Schedule of Prior Audit Findings	57



Independent Auditors' Report

Board of Regents Regional University System of Oklahoma Northwestern Oklahoma State University Oklahoma City, Oklahoma

We have audited the accompanying statements of net assets of Northwestern Oklahoma State University (the "University"), a component unit of the State of Oklahoma, as of and for the years ended June 30, 2011 and 2010, and the related statements of revenues, expenses and changes in net assets and cash flows for the years then ended. These financial statements are the responsibility of the University's management. Our responsibility is to express an opinion on these financial statements based on our audits. We did not audit the financial statements of the University's discretely presented component unit, the Northwestern Oklahoma State University Foundation, Inc. and Alumni Association (the "Foundation"). Those financial statements were audited by another auditor, whose report thereon has been furnished to us, and our opinion, insofar as it relates to the amounts included for the Foundation, is based solely on the report of the other auditor.

We conducted our audits in accordance with auditing standards generally accepted in the United States of America and the standards applicable to financial audits contained in *Government Auditing Standards*, issued by the Comptroller General of the United States. Those standards require that we plan and perform the audit to obtain reasonable assurance about whether the financial statements are free of material misstatement. The financial statements of the Foundation were audited by other auditors and were not audited in accordance with *Government Auditing Standards*. An audit includes examining, on a test basis, evidence supporting the amounts and disclosures in the financial statements. An audit also includes assessing the accounting principles used and the significant estimates made by management, as well as evaluating the overall financial statement presentation. We believe that our audits provide a reasonable basis for our opinion.

In our opinion, based on our audits and the report of the other auditor, the financial statements referred to above present fairly, in all material respects, the respective financial position of Northwestern Oklahoma State University and its discretely presented component unit, Northwestern Oklahoma State University Foundation, Inc. and Alumni Association, as of June 30, 2011 and 2010, and the respective changes in its net assets and, where applicable, its cash flows thereof for the years then ended, in conformity with accounting principles generally accepted in the United States of America.

In accordance with *Government Auditing Standards*, we have also issued our report dated October 31, 2011, on our consideration of the University's internal control over financial reporting and on our tests of its compliance with certain provisions of laws, regulations, contracts, grant agreements and other matters. The purpose of that report is to describe the scope of our testing of internal control over financial reporting and compliance and the results of that testing, and not to provide an opinion on the internal control over financial reporting or on compliance. That report is an integral part of an audit performed in accordance with *Government Auditing Standards* and is important in assessing the results of our audit.

Management's Discussion and Analysis and the Schedules of Funding Progress for the Supplemental Retirement Annuity Plan and Other Post-Employment Insurance Benefits Plan, as listed in the table of contents, are not a required part of the basic financial statements but are supplementary information required by accounting principles generally accepted in the United States of America. We have applied certain limited procedures, which consisted principally of inquiries of management regarding the methods of measurement and presentation of the required supplementary information. However, we did not audit the information and express no opinion on it.

Cole & Read P.C.

Oklahoma City, Oklahoma October 31, 2011

OVERVIEW OF FINANCIAL STATEMENTS AND FINANCIAL ANALYSIS

Northwestern Oklahoma State University is pleased to present its financial statements for fiscal year 2011, with selected comparative information for fiscal years 2010 and 2009. Management's discussion and analysis is designed to focus on current activities, resulting changes, and current known facts, so it should be read in conjunction with the University's financial statements and footnotes. There are three financial statements presented: the Statement of Net Assets; the Statement of Revenues, Expenses and Changes in Net Assets; and, the Statement of Cash Flows. All dollar amounts in the tables in this MD&A are presented in millions of dollars. This discussion and analysis of the University's financial statements provides an overview of its financial activities for the year. Accounting standards require that financial statements for the Northwestern Oklahoma State University Foundation, Inc. be reported with the University's report.

Statement of Net Assets

The Statement of Net Assets presents the Assets (current and non-current), Liabilities (current and noncurrent), and Net Assets (assets minus liabilities) as of the end of the fiscal year. The purpose of this statement is to give readers of the financial statements a fiscal snapshot of Northwestern Oklahoma State University.

These statements include all assets and liabilities using the accrual basis of accounting, which is consistent with the accounting used by private sector institutions. Readers of the Statement of Net Assets can determine the assets available to continue the operations of the institution. Amounts owed to vendors and lending institutions can also be determined. Finally, the Statement of Net Assets provides a picture of the net assets (assets minus liabilities) and their availability for expenditure by the institution.

Net assets – the difference between assets and liabilities – is one way to measure the University's health, or position. Over time, increases or decreases in net assets are an indicator of whether or not the University's financial health is improving. Non-financial factors are also important to consider, including student enrollment and condition of campus buildings. Net assets are divided into three categories. The first category, Invested in Capital Assets, Net of Debt, provides information on the institution's property, plant and equipment. The next category, Restricted Net Assets-Expendable, is divided into two categories, Scholarship and Capital Project and Debt Service. These expendable net assets are available for expenditure by the institution, but must be spent for purposes as determined by donors and/or external entities that have placed time or purpose restrictions on the use of the assets. The final category is Unrestricted Net Assets. Unrestricted assets are available to the institution for any lawful purpose of the institution.

Statement of Net Assets (Continued)

A Condensed Statement of Net Assets is prepared from the University's Statement of Net Assets and summarizes the assets, liabilities, and net assets as of June 30, 2011 compared to year ending June 30, 2010 and June 30, 2009.

CONDENSED STATEMENT OF NET ASSETS (In Millions)

	 2011	2	2010		2009	
ASSETS						
Current assets	\$ 5.2	\$	4.7	\$	4.3	
NONCURRENT ASSETS						
Capital Assets, Net of Depreciation	26.9		26.7		24.2	
Other assets	 3.1		2.5	2.3		
TOTAL ASSETS	35.2		33.9	30.8		
LIABILITIES	 					
Current liabilities	1.9		1.3		1.4	
Noncurrent liabilities	 9.2		9.0		9.3	
TOTAL LIABILITIES	 11.1		10.3	3 10.7		
NET ASSETS						
Invested in Capital Assets	18.1		17.6		14.4	
Restricted	2.0		2.5		2.6	
Unrestricted	 4.0		3.5		3.1	
TOTAL NET ASSETS	\$ 24.1	\$	23.6	\$	20.1	

June 30, 2011 compared to June 30, 2010

The total assets of the University increased from 2010 to 2011. Increases occurred in cash and cash equivalents, prepaid pension asset, and capital assets. The total liabilities for the year increased by \$800,000 with the primary increase in accounts payable. The largest part of this increase was for an invoice for replacement lighting installed on the football field at Ranger Stadium and new lights at the Myers Stadium baseball field.

Total noncurrent liabilities increased by \$225,000 for FY11. The main increase in this category resulted from the State of Oklahoma extending the life on the Oklahoma Capital Improvement Authority (OCIA) lease obligations through a restructuring agreement which increased the total debt.

The Northwestern Oklahoma State University Foundation, Inc., plays a significant role in the financial analysis of the university. Even though the Foundation is a separate component unit, their investment portfolio accounts for a large part of the asset base contained within this financial audit. Over the past few years the recessionary times contributed to a decrease in the assets of the Foundation. During FY11, the total assets of the Foundation grew by nearly \$3.36 million from both a rebound in the market as well as new gifts received.

Statement of Net Assets (Continued)

June 30, 2010 compared to June 30, 2009

The total assets of the University increased from 2009 to 2010. Small increases occurred in cash and cash equivalents, accounts receivable, and prepaid pension asset. The largest increase was in the capital asset section. This included the addition of the new football locker room and permanent baseball seating, renovations to the cafeteria and a remodel project to the university bookstore. The total liabilities for the year decreased by \$474,870. The primary decrease was a result of payment of accounts payable associated with the new football locker room facility.

Statement of Revenues, Expenses and Changes in Net Assets

The Statement of Revenues, Expenses and Changes in Net Assets presents the University's results of operation for the year and the effect on net assets. Operating revenues and expenses are generated from "exchange" transactions that arise in the course of normal activity for the organization. The comparison of operating revenues to operating expenses is an important measure of an institution's fiscal stability. Public institutions will normally not have an excess of operating revenues over operating expenses because state appropriations are considered nonoperating revenues under accounting principles generally accepted in the United States of America.

Statement of Revenues, Expenses and Changes in Net Assets (Continued)

CONDENSED STATEMENT OF REVENUES, EXPENSES AND CHANGES IN NET ASSETS (In Millions)

		Year Ended				e 30,		
		011		2010		2009		
Operating Revenue		<u>.</u>						
Student Tuition and Fees								
(net of scholarship allowance of \$7.0, \$6.9, and \$5.8, respectively)	\$	3.9	\$	3.7	\$	4.1		
Federal, State and Local Grants/Contracts		1.0		1.1		1.1		
Auxiliary		4.2		3.6		3.2		
Other		0.3		0.2		0.3		
Total		9.4		8.6		8.7		
Operating Expenses								
Compensation and Employee Benefits		17.0		16.4		15.6		
Contractual Services		2.4		2.0		2.1		
Supplies and Materials		2.4		1.9		2.1		
Depreciation		1.8		1.7		1.4		
Utilities		0.9		0.9		0.9		
Communication Expense		0.3		0.2		0.2		
Scholarships and Fellowships		3.0		2.4		1.8		
Other Operating Expense		0.8		0.7		0.8		
Total Operating Expenses		28.6		26.2		24.9		
Operating Income (Loss)		(19.2)		(17.6)		(16.2)		
Nonoperating Revenue (Loss)								
State Appropriations		11.0		11.0		11.0		
OTRS on-behalf Payments		0.7		0.6		0.7		
Federal and State Grants/Contracts		6.1		4.9		3.5		
Gifts		0.3		0.3		0.2		
Investment Income		0.3		0.2		0.3		
Interest Expense		(0.3)		(0.4)		(0.5)		
Net Nonoperating Revenue		18.1		16.6		15.2		
Income (Loss) before Other Revenue/Expense		(1.1)		(1.0)	_	(1.0)		
Other Revenue/Expenses		1.6		4.5		2.4		
Change in Net Assets		0.5		3.5		1.4		
Net assets, beginning of year		23.6		20.1		18.7		
Net assets, end of year	\$	24.1	\$	23.6	\$	20.1		

Year Ended June 30, 2011 compared to Year ended June 30, 2010

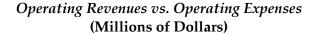
The Statement of Revenues, Expenses and Changes in Net Assets shows a change in net assets of \$500,000. The University received capital grants and gifts totaling over \$260,000 in FY11. The two largest pieces to this gift were a donation for a university sign located at the entrance to the Woodward Campus and funds to help build the new agriculture education building at the university farm.

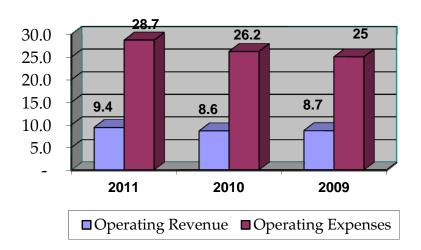
Statement of Revenues, Expenses and Changes in Net Assets (Continued)

Year Ended June 30, 2010 compared to Year ended June 30, 2009

The Statement of Revenues, Expenses and Changes in Net Assets shows a change in net assets of \$3.5 million dollars. This significant increase, as compared to prior years, is the result of finishing and capitalizing the football locker room and permanent baseball seating projects. The University received capital grants and gifts totaling over \$2.8 million in FY 2010.

It is important to understand the relationship of revenues to expenses over time. The graph below shows the stability of the relationship of operating revenues to operating expenses over the past three years.



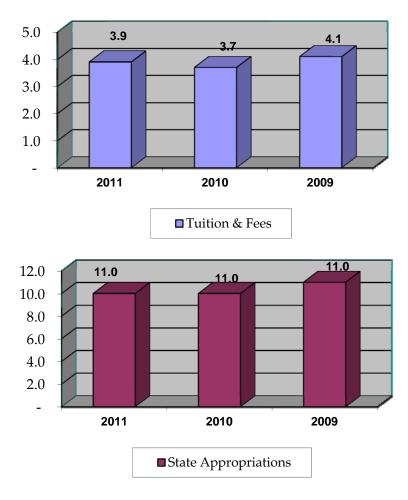


The following charts show the relationship of state appropriations when compared to tuition and fees over the past three years. Northwestern experienced an increase in overall enrollment in fiscal year 2011. This increase, primarily in the freshman class, was a continuing direct result of the Enrollment Management Plan that was implemented several years ago. For FY11 Northwestern received virtually the same amount of state appropriated funding even though mandatory costs increases to operate the university. For FY11 a 5.5 percent tuition increase was implemented to help offset some of the mandatory cost increases. No across the board salary increases were given to employees in FY11. As part of a planned recruitment effort, allowances for scholarships were increased for FY11 in an effort at attract the best and brightest students. The auxiliary account shows an increase in revenue due to a small increase in board rates and an overall increase in the number of students living in campus housing. Expenses for campus housing also increased due to more students living on campus and auxiliary funds being earmarked for capital facility improvements.

Statement of Revenues, Expenses and Changes in Net Assets (Continued)

The following two charts show graphically the changes in tuition and fees along with the changes in state appropriations for fiscal year 2009 through fiscal year 2011.

Tuition & Fees vs. State Appropriations (Millions of Dollars)



Statement of Cash Flows

The final statement presented by Northwestern Oklahoma State University is the Statement of Cash Flows. The primary purpose of the Statement of Cash Flows is to provide information about the cash receipts and disbursements of an entity during a period. This statement also aids in the assessment of an entity's ability to generate future net cash flows, ability to meet obligations as they come due, and needs for external financing. The statement is divided into five parts.

STATEMENT OF CASH FLOWS

	 2011	 2010	 2009
Cash provided (used) by:			
Operating activities	\$ (16.8)	\$ (15.5)	\$ (14.4)
Noncapital financing activities	17.4	16.2	14.7
Investing activities	0.3	0.3	0.3
Capital and related financing activities	 (0.3)	 (0.6)	 (0.1)
Net increase (decrease) in cash	 0.6	 0.4	 0.5
Cash, beginning of year	 5.6	 5.2	 4.7
Cash, end of year	\$ 6.2	\$ 5.6	\$ 5.2

The first section presents operating cash flows and shows the net cash used by the operating activities of the institution. The second section reflects cash flows from noncapital financing activities. This section reflects the cash received and spent for nonoperating, noninvesting, and noncapital financing purposes. The third section shows the cash flows from investing activities and shows the purchase, proceeds, and interest received from investing activities. The fourth section presents cash flows from capital and related financing activities. This section deals with the cash used for the acquisition and construction of capital and related items. The fifth section reconciles the net cash used to the operating income or loss reflected on the Statement of Revenues, Expenses, and Change in Net Assts.

The University's cash increased by \$526,712 from 2010 to 2011 and by \$412,289 from 2009 to 2010. This resulted from a planned strategy to increase cash reserves in preparation for continued challenging economic times in Oklahoma.

ECONOMIC OUTLOOK

The economic stability and future growth of the University is directly related to the state's economic stability. Over the past several years, Oklahoma has suffered from down economic times and higher education has received reductions in state appropriations. A continuing strategic direction for the University was to focus on student recruitment and retention. With the help of an aggressive enrollment management plan, the university faculty and staff worked closely with all potential and current students in an effort to recruit and retain the very best students. During the fall of 2010, Northwestern experienced its fifth largest enrollment in school history. Head count increased by 3.3 percent and credit hour production increased by 6.4 percent. Enrollment numbers held strong for the spring 2011 semester.

Northwestern has placed a high priority on the development of grants and sponsored programs. Grant activity continued to grow during FY11 with faculty becoming more engaged with grant applications. Meanwhile, Northwestern continued to receive grants for the operation of two TRIO programs, Oklahoma Small Business Development Center, CWPEP and a Violence Prevention Program.

During FY11, construction continued on a new agricultural educational classroom and shop at the university farm. This will help fulfill the mission of delivering instruction for a new program added at Northwestern, fulfilling a state wide need for agriculture education graduates. This building project was made possible by special state appropriations along with private funds. The endowment of two chair positions allowed Northwestern during FY11 to seek approval of adding an art minor. Work began during the spring of 2011 to select a faculty member and take all necessary steps to get the program ready for classes to beginning in the fall of 2011.

As discussed earlier, the Northwestern Oklahoma State University Foundation, Inc., plays a critical role in supporting the University. As the economy shows signs of improvement, so does the investment portfolio of the Foundation. For FY11, the Foundation saw sizeable gains in their total net assets primarily due to the recovery of the market. New contributions and endowments continue to be secured, which helps to provide support for the operations of Northwestern.

Capital projects remain a priority for Northwestern. A parking and safety fee was implemented during FY11. With this new fee revenue, improvements were made to Alva campus sidewalks, additional security cameras were added at all three campuses, and the parking lot at the Woodward campus was expanded. Replacement lighting was selected for the football field at Ranger Stadium and new lights were added to Myers Stadium allowing for the first time in school history night games to be played at the baseball field.

The future of Northwestern Oklahoma State University is bright but funding continues to be an ongoing concern. With FY11 being the final year to receive stimulus funding (ARRA), Northwestern is constantly reviewing and evaluating every cost saving measure possible in an effort to best utilize all revenue sources, including state funding. As Northwestern begins to implement its new strategic plan, spirits are high as administrators, faculty, staff and students all work toward making the university an even stronger entity in Northwest Oklahoma.

STATEMENTS OF NET ASSETS

NORTHWESTERN OKLAHOMA STATE UNIVERSITY

		Univ	ersit	y	Component Unit				
	-		e 30,			Iui	ne 30,		
		2011	,	2010		2011	,	2010	
ASSETS									
CURRENT ASSETS									
Cash and cash equivalents	\$	3,986,368	\$	3,579,877	\$	754,481	\$	566,192	
Restricted cash and cash equivalents		593,105		469,258		-		-	
Accounts receivable, net		307,215		316,953		63,830		491,022	
Receivable from state agencies		281,621		256,853		-		-	
Interest receivable		6,649		7,111		29,284		31,218	
Inventories		38,894		41,613		-		-	
Current portion of notes receivable, net		2,650	_	4,231					
TOTAL CURRENT ASSETS		5,216,502		4,675,896		847,595		1,088,432	
NONCURRENT ASSETS									
Restricted cash and cash equivalents		1,627,733		1,631,359		-		-	
Investments held by others		347,824		347,824		11,948,577		9,652,923	
Student loans receivable, net		29,735		33,832		-		-	
Prepaid pension asset		522 <i>,</i> 797		355,171		-		-	
Deferred charge on OCIA lease restructure		501,676		-		-		-	
Other assets		116,266		120,870		862,108		22,958	
Capital assets, net		26,889,992		26,712,372		1,342,343		877,630	
TOTAL NONCURRENT ASSETS		30,036,023		29,201,428	_	14,153,028		10,553,511	
TOTAL ASSETS	\$	35,252,525	\$	33,877,324	\$	15,000,623	\$	11,641,943	
LIABILITIES									
CURRENT LIABILITIES									
Accounts payable	\$	832,703	\$	182,880	\$	17,528	\$	13,239	
Accrued payroll		142,803		76,335	·	-		, <u>-</u>	
Accrued interest payable		9,122		9,726		-		-	
Deferred revenue		146,745		133,225		-		-	
Deposits held in custody for others		156,032		136,371		404,051		532,927	
Current portion of non current liabilities		636,503		755,907		-		-	
TOTAL CURRENT LIABILITIES		1,923,908		1,294,444		421,579		546,166	
NONCURRENT LIABILITIES									
Accrued compensated absences		143,678		266,162		_		_	
ODFA master lease program		2,202,500		2,415,000		_		_	
Federal loan program contributions refundable		30,044		40,561		-		-	
Lease obligation payable to state agency		6,829,195		6,258,412		-		-	
Note payable		-		-		170,000		516,194	
Other noncurrent liabilities		-		-		38,004		55,388	
TOTAL NONCURRENT LIABILITIES		9,205,417		8,980,135		208,004		571,582	
TOTAL LIABILITIES		11,129,325		10,274,579		629,583		1,117,748	
NET ASSETS									
Invested in capital assets, net of debt		18,101,883		17,582,700		-		-	
Restricted									
Nonexpendable									
Grants, bequests and contributions		-		-		13,459,599		12,108,664	
Expendable									
Scholarships, instruction and other		556,372		500,740		2,094,582		1,023,329	
Capital projects and debt service		1,398,752		2,017,787		-		-	
Unrestricted		4,066,193		3,501,518		(1,183,141)		(2,607,798)	
TOTAL NET ASSETS	\$	24,123,200	\$	23,602,745	\$	14,371,040	\$	10,524,195	

STATEMENTS OF REVENUES, EXPENSES AND CHANGES IN NET ASSETS

NORTHWESTERN OKLAHOMA STATE UNIVERSITY

	University				Component Unit				
	Year E	nded	June 30,		Year Ende	ed June 30,			
	2011		2010		2011	2010			
OPERATING REVENUES									
Student tuition and fees, net of scholarship discounts									
and allowances of \$8,103,000 and \$6,901,000	\$ 3,905,9	71 :	\$ 3,697,3	377	\$ -	\$	_		
Federal and state grants and contracts	989,1		1,060,8		-		_		
Housing and food service, net of scholarship discounts									
and allowances of \$193,000 and \$131,000	4,201,2	71	3,591,3	396	-		_		
Contributions		_		-	3,713,955	1,260,	595		
Other operating revenues	342,9	34	250,8	324	122,506		697		
TOTAL OPERATING REVENUES	9,439,3		8,600,4		3,836,461	1,328,			
OPERATING EXPENSES									
Compensation and employee benefits	17,021,1	89	16,360,9	957	-		_		
Contractual services	2,400,2		1,969,3		-		_		
Supplies and materials	2,433,5		1,891,0		-		-		
Depreciation	1,793,8		1,697,4		-		-		
Utilities	949,6		927,9		-		-		
Communication expense	274,1		253,3		-		_		
Scholarships and fellowships	2,994,6		2,435,3		1,511,947	949,	928		
Other operating expenses	788,2		689,4		607,941	489,	608		
TOTAL OPERATING EXPENSES	28,655,5		26,224,8	357	2,119,888	1,439,			
Operating income (loss)	(19,216,2	58)	(17,624,3	361)	1,716,573	(111,	244)		
NONOPERATING REVENUES (EXPENSES)									
State appropriations	10,208,4	67	10,208,6	647	_		_		
State payments from federal ARRA revenues	716,2		824,0		_		_		
OTRS on-behalf payments	709,4		604,9		_		_		
Federal and state grants and contracts	6,131,0		4,912,0		_		_		
Gifts	279,5		285,7		-		_		
Investment income	265,9		239,5		2,174,696	1,227,	245		
Interest expense	(241,6		(437,0		-	, ,	-		
NET NONOPERATING REVENUE (EXPENSES)	18,069,0		16,637,9		2,174,696	1,227,	245		
Income (loss) before other revenues,									
expenses, gains and losses	(1,147,1	67)	(986,4	129)	3,891,269	1,116,	001		
Federal grants and contracts for capital purposes	173,7			-	-		-		
Private gifts for capital assets	266,1	68	2,861,1	184	(44,424)	(676,	204)		
State appropriations restricted for capital purposes	988,4		1,081,9		-		-		
OCIA on-behalf state appropriations	239,3	01	601,5	591					
Change in net assets	520,4	55	3,558,2	267	3,846,845	439,	797		
NET ASSETS, BEGINNING OF YEAR	23,602,7	45	20,044,4	178	10,524,195	10,084,	398		
NET ASSETS, END OF YEAR	\$ 24,123,2	00	\$ 23,602,7	745	\$ 14,371,040	\$ 10,524,	195		

STATEMENTS OF CASH FLOWS

NORTHWESTERN OKLAHOMA STATE UNIVERSITY

		Year Ende	ed Ju	d June 30, 2010		
CASH FLOWS FROM OPERATING ACTIVITIES						
Tuition and fees	\$	3,933,797	\$	3,691,975		
Grants and contracts		989,558		1,059,900		
Auxiliary enterprise charges and other operating receipts		4,544,921		3,836,744		
Payments to employees for salaries and benefits		(16,478,379)		(15,912,096)		
Payments to suppliers		(9,768,605)		(8,142,991)		
NET CASH USED IN OPERATING ACTIVITIES		(16,778,708)		(15,466,468)		
CASH FLOWS FROM NONCAPITAL FINANCING ACTIVITIES						
State appropriations		10,208,467		10,208,647		
State payments from federal ARRA revenues		716,289		824,071		
Nonoperating grants		6,131,039		4,912,057		
Other student financial assistance received		5,057,007		4,598,000		
Other student financial assistance payments		(5,057,007)		(4,598,000)		
Gifts for other than capital purposes	_	279,521		285,751		
NET CASH PROVIDED BY NONCAPITAL						
FINANCING ACTIVITIES		17,335,316		16,230,526		
CASH FLOWS FROM INVESTING ACTIVITIES						
Interest income received	_	241,609		255,825		
NET CASH PROVIDED BY INVESTING ACTIVITIES		241,609		255,825		
CASH FLOWS FROM CAPITAL AND RELATED FINANCING ACTIVITIES						
Cash paid for capital assets		(1,115,570)		(1,372,012)		
Capital appropriations received		988,453		1,081,921		
Federal grants and contracts for capital purposes		173,700		_		
Interest paid on capital debt and leases		(113,088)		(120,003)		
Repayment of capital debt and leases		(205,000)		(197,500)		
NET CASH USED IN CAPITAL AND		<u> </u>		<u> </u>		
RELATED FINANCING ACTIVITIES	_	(271,505)	_	(607,594)		
NET CHANGE IN CASH AND CASH EQUIVALENTS		526,712		412,289		
CASH AND CASH EQUIVALENTS, BEGINNING OF YEAR		5,680,494		5,268,205		
CASH AND CASH EQUIVALENTS, END OF YEAR	\$	6,207,206	\$	5,680,494		

STATEMENTS OF CASH FLOWS--Continued

NORTHWESTERN OKLAHOMA STATE UNIVERSITY

		Year Ended June 30,			
		2011	_	2010	
RECONCILIATION OF OPERATING LOSS TO					
NET CASH USED IN OPERATING ACTIVITIES					
Operating loss	\$	(19,216,258)	\$	(17,624,361)	
Adjustments to reconcile operating loss					
to net cash used by operating activities					
Depreciation expense		1,793,861		1,697,400	
On-behalf contributions to teachers' retirement system		709,483		604,995	
Changes in assets and liabilities					
Accounts receivable		9,738		(17,829)	
Loans to students and employees		5,678		(759)	
Inventories		2,719		6,704	
Prepaid pension asset		(167,626)		(171,167)	
Accounts payable and accrued expenses		126,548		(18,657)	
Deferred revenue		13,520		6,711	
Student and other deposits		19,661		23,256	
Compensated absences		(65,515)		30,214	
Liability to federal government		(10,517)	_	(2,975)	
NET CASH USED IN OPERATING ACTIVITIES	\$	(16,778,708)	\$	(15,466,468)	
NONCASH INVESTING, NONCAPITAL FINANCING					
AND CAPITAL AND RELATED FINANCING ACTIVITIES					
Interest on capital debt paid by state					
agency on behalf of the University	\$	24,200	\$	321,617	
Principal on capital debt paid by state	Ψ	21,200	Ψ	321,017	
agency on behalf of the University		43,458		279,974	
Deferred charge on OCIA lease restructure		602,011		-	
RECONCILIATION OF CASH AND CASH EQUIVALENTS					
TO STATEMENTS OF NET ASSETS					
Current assets					
Cash and cash equivalents		3,986,368		3,579,877	
Restricted cash and cash equivalents		593,105		469,258	
Noncurrent assets					
Restricted cash and cash equivalents		1,627,733		1,631,359	
TOTAL CASH AND CASH EQUIVALENTS	\$	6,207,206	\$	5,680,494	

NOTES TO FINANCIAL STATEMENTS

NORTHWESTERN OKLAHOMA STATE UNIVERSITY

June 30, 2011

NOTE A--SUMMARY OF SIGNIFICANT ACCOUNTING POLICIES

<u>Nature of Organization</u>: Northwestern Oklahoma State University (the "University") is a regional University operating under the jurisdiction of the Regional University System of Oklahoma and the Oklahoma State Regents for Higher Education.

Reporting Entity: The financial reporting entity, as defined by Governmental Accounting Standards Board (GASB) Statement No. 14, *The Financial Reporting Entity*, and Governmental Accounting Standards Board (GASB) Statement No. 39, *Determining whether Certain Organizations Are Component Units-an amendment of GASB Statement No.* 14, includes the accounts and funds of the University and its discretely presented component unit, Northwestern Oklahoma State University Foundation, Inc. and Alumni Association (the "Foundation"). The University is a component unit of the State of Oklahoma and is included in the general-purpose financial statements of the State of Oklahoma as part of the Higher Education component unit.

Component Unit: The University implemented GASB Statement No. 39 in 2004. Northwestern Oklahoma State University Foundation, Inc. (the "Foundation") and Alumni Association (the "Association") are combined and considered a component unit of the University under GASB 39, and their financial statements are discretely presented with the financial statements of the University. The Foundation is a perpetual corporation formed under the laws of the State of Oklahoma for charitable, benevolent, educational and scientific purposes. Its specific purpose is to benefit the University through charitable actions and activities. Its activities are guided by a Board of Trustees, which receives no compensation for their activities. The Association is an unincorporated association formed for the benefit of the Alumni of Northwestern Oklahoma State University as a whole. Its specific purpose is to provide alumni with information about University related organizations and activities. Its activities are guided by a Board of Directors who receives no compensation for their activities. In September 1986, the two organizations adopted an operating agreement for their mutual benefit. Its purpose was to avoid repetition of projects and to pool the resources of the two organizations. The two organizations will remain separate entities, each governed by its own board. The president of the Association will be appointed as a trustee of the Foundation. Accounting for the funds and fund transactions will be accomplished by the Foundation. The Foundation will provide financial support as needed to the Alumni Association. Each year the Alumni Association Board will present a budget to the Foundation Board to finance its operations.

NORTHWESTERN OKLAHOMA STATE UNIVERSITY

June 30, 2011

NOTE A--SUMMARY OF SIGNIFICANT ACCOUNTING POLICIES--Continued

<u>Financial Statement Presentation</u>: The University's financial statements are presented in accordance with the requirements of GASB Statement No. 34, *Basic Financial Statement and Management's Discussion and Analysis – for State and Local Governments*, and GASB Statement No. 35, *Basic Financial Statements and Management's Discussion and Analysis for Public Colleges and Universities*. Under GASB Statements No. 34 and 35, the University is required to present a statement of net assets classified between current and noncurrent assets and liabilities, a statement of revenues, expenses and changes in net assets, with separate presentation for operating and nonoperating revenues and expenses, and a statement of cash flows using the direct method.

<u>Basis of Accounting</u>: For financial reporting purposes, the University is considered a special-purpose government engaged only in business-type activities. Accordingly, the University's financial statements have been presented using the economic resources measurement focus and the accrual basis of accounting. Under the accrual basis, revenues are recognized when earned, and expenses are recorded when an obligation has been incurred. All significant intra-agency transactions have been eliminated.

The University has the option to apply all Financial Accounting Standards Board (FASB) pronouncements issued after November 30, 1989, unless FASB conflicts with GASB. The University has elected to not apply FASB pronouncements issued after the applicable date.

<u>Cash Equivalents</u>: For purposes of the statements of cash flows, the University considers all highly liquid investments with an original maturity of three months or less to be cash equivalents. Funds invested through the State Treasurer's Cash Management Program are considered cash equivalents.

<u>Investments</u>: The University accounts for its investments at fair value in accordance with GASB Statement No. 31, *Accounting and Financial Reporting for Certain Investments and for External Investment Pools*. Changes in unrealized gain (loss) on the carrying value of investments are reported as a component of investment income in the statement of revenues, expenses and changes in net assets. At June 30, 2011 and 2010, all of the University's investments were considered cash equivalents.

NORTHWESTERN OKLAHOMA STATE UNIVERSITY

June 30, 2011

NOTE A--SUMMARY OF SIGNIFICANT ACCOUNTING POLICIES--Continued

<u>Accounts Receivable</u>: Accounts receivable consists of tuition and fee charges to students and auxiliary enterprise services provided to students, faculty and staff, the majority of each residing in the State of Oklahoma. Accounts receivable also include amounts due from the federal government, state and local governments, or private sources, in connection with reimbursement of allowable expenditures made pursuant to the University's grants and contracts. Accounts receivable are recorded net of estimated uncollectible amounts.

<u>Inventories</u>: Inventories consist of maintenance supplies and are carried at the lower of cost or market on the first-in, first-out ("FIFO") basis.

<u>Restricted Cash and Investments</u>: Cash and investments that are externally restricted to make long-term student loans, or to purchase capital or other noncurrent assets, are classified as restricted assets in the statements of net assets.

<u>Capital Assets</u>: Capital assets are recorded at cost at the date of acquisition, or fair market value at the date of donation in the case of gifts. For equipment, the University's capitalization policy includes all items with a unit cost of \$5,000 or more, and an estimated useful life of greater than five years. Renovations to buildings, infrastructure, and land improvements that significantly increase the value or extend the useful life of the structure and that have a cost of \$5,000 or more are capitalized. Routine repairs and maintenance are charged to operating expense in the year in which the expense is incurred.

Depreciation is computed using the straight-line method over the estimated useful lives of the assets, generally 40 years for buildings, 20 years for infrastructure and land improvements, and 5 years for library materials and equipment.

<u>Deferred Revenue</u>: Deferred revenues include amounts received for tuition and fees and certain auxiliary activities prior to the end of the fiscal year but related to the subsequent accounting period. Deferred revenues also include amounts received from grant and contract sponsors that have not yet been earned.

<u>Compensated Absences</u>: Employee vacation pay is accrued at year-end for financial statement purposes. The liability and expense incurred are recorded at year-end as accrued vacation payable in the statements of net assets, and as a component of compensation and benefit expense in the statements of revenues, expenses and changes in net assets.

NORTHWESTERN OKLAHOMA STATE UNIVERSITY

June 30, 2011

NOTE A--SUMMARY OF SIGNIFICANT ACCOUNTING POLICIES--Continued

<u>Noncurrent liabilities</u>: Noncurrent liabilities include (1) principal amounts of revenue bonds payable, notes payable, and capital lease obligations with contractual maturities greater than one year, (2) estimated amounts for accrued compensated absences and other liabilities that will not be paid within the next fiscal year, and (3) other liabilities that, although payable within one year, are to be paid from funds that are classified as noncurrent assets.

<u>Net Assets</u>: The University's net assets are classified as follows:

<u>Invested in capital assets, net of related debt</u>: This represents the University's total investment in capital assets, net of outstanding debt obligations related to those capital assets. To the extent debt has been incurred but not yet expended for capital assets, such amounts are not included as a component of invested in capital assets, net of related debt.

<u>Restricted net assets – expendable</u>: Restricted expendable net assets include resources in which the University is legally or contractually obligated to spend resources in accordance with restrictions imposed by external third parties.

<u>Unrestricted net assets</u>: Unrestricted net assets represent resources derived from student tuition and fees, state appropriations, and sales and services of educational departments and auxiliary enterprises. These resources are used for transactions relating to the educational and general operations of the University, and may be used at the discretion of the governing board to meet current expenses for any purpose. These resources also include auxiliary enterprises, which are substantially self-supporting activities that provide services for students, faculty and staff.

When an expense is incurred that can be paid using either restricted or unrestricted resources, the University's policy is to first apply the expense towards restricted resources, and then toward unrestricted resources.

<u>Income Taxes</u>: The University, as a political subdivision of the State of Oklahoma, is exempt from all federal income taxes under Section 115(1) of the Internal Revenue Code, as amended. However, the University may be subject to income taxes on unrelated business income under the Internal Revenue Code Section 511(a)(2)(B).

<u>Use of Estimates</u>: The preparation of financial statements in conformity with generally accepted accounting principles requires management to make estimates and assumptions that affect certain reported amounts and disclosures. Accordingly, actual results could differ from these estimates.

NORTHWESTERN OKLAHOMA STATE UNIVERSITY

June 30, 2011

NOTE A--SUMMARY OF SIGNIFICANT ACCOUNTING POLICIES--Continued

<u>Classification of Revenues</u>: The University has classified its revenues as either operating or nonoperating revenues according to the following criteria:

<u>Operating revenues</u>: Operating revenues include activities that have the characteristics of exchange transactions, such as (1) student tuition and fees, net of scholarship discounts and allowances, (2) sales and services of auxiliary enterprises, net of scholarship discounts and allowances, (3) interest on institutional student loans, and (4) certain federal, state and local grants and contracts.

Nonoperating revenues: Nonoperating revenues include activities that have the characteristics of nonexchange transactions, such as gifts and contributions, and other revenue sources that are defined as nonoperating revenues by GASB No. 9 *Reporting Cash Flows of Proprietary and Nonexpendable Trust Funds and Governmental Entities That Use Proprietary Fund Accounting*, and GASB No. 34, such as state appropriations, governmental and other pass-through grants, and investment income.

Scholarship Discounts and Allowances: Student tuition and fee revenues, and certain other revenues from students, are reported net of scholarship discounts and allowances in the statements of revenues, expenses, and changes in net assets. Scholarship discounts and allowances are the difference between the stated charge for goods and services provided by the University and the amount that is paid by students and/or third parties making payments on the students' behalf. Certain governmental grants, such as Pell grants, and other federal, state or nongovernmental programs, are recorded as nonoperating revenues in the University's financial statements. To the extent that revenues from such programs are used to satisfy tuition and fees and other student charges, the University has recorded a scholarship discount and allowance.

<u>Reclassification of Financial Statement Presentation</u>: Certain reclassifications have been made to the 2010 financial statements to conform with the 2011 financial statement presentation. Such reclassifications have had no effect on changes in net assets as previously reported.

NORTHWESTERN OKLAHOMA STATE UNIVERSITY

June 30, 2011

NOTE B--DEPOSITS AND INVESTMENTS

Deposits: Custodial credit risk for deposits is the risk that in the event of a bank failure, the University's deposits may not be returned or the University will not be able to recover collateral securities in the possession of an outside party. Generally, the University deposits its funds with the Office of the State Treasurer (OST) and those funds are pooled with funds of other state agencies and then, in accordance with statutory limitations, are placed in financial institutions or invested as the OST may determine, in the state's name. State statutes require the OST to ensure that all state funds are either insured by Federal Deposit Insurance, collateralized by securities held by the cognizant Federal Reserve Bank, or invested in U.S. government obligations. The OST's responsibilities include receiving and collateralizing the deposit of State funds, investing State funds in compliance with statutory requirements, and maintaining adequate liquidity to meet the cash flow needs of the State and all its funds and agencies. If the University deposits funds directly with financial institutions, those funds must be insured by Federal Deposit Insurance or collateralized by securities held by the cognizant Federal Reserve Bank in the University's name.

Some deposits with the OST are placed in the OST's internal investment pool *OK INVEST. OK INVEST* pools the resources of all state funds and agencies and invests them in (a) U.S. treasury securities which are explicitly backed by the full faith and credit of the U.S. government; (b) U.S. agency securities which carry an implicit guarantee of the full faith and credit of the U.S. government; (c) money market mutual funds which participate in investments, either directly or indirectly, in securities issued by the U.S. treasury and/or agency and repurchase agreements relating to such securities; (d) investments related to tri-party repurchase agreements which are collateralized at 102% and, whereby, the collateral is held by a third party in the name of the OST; (e) collateralized certificates of deposits; (f) commercial paper; (g) obligations of state and local governments; and (h) State of Israel bonds.

At June 30, 2011 and 2010, the carrying amount of all University deposits with the OST and other financial institutions were \$6,207,206 and \$5,680,494, respectively. These amounts consisted of deposits with the OST (\$6,202,536 and \$5,675,824) and change funds (\$4,670 and \$4,670). Of funds on deposit with the OST, amounts invested in *OK INVEST* total \$2,581,878 in 2011 and \$2,496,031 in 2010.

NORTHWESTERN OKLAHOMA STATE UNIVERSITY

June 30, 2011

NOTE B--DEPOSITS AND INVESTMENTS--Continued

<u>Deposits--Continued</u>: For financial reporting purposes, deposits with the OST that are invested in *OK INVEST* are classified as cash equivalents. The distribution of deposits in *OK INVEST* are as follows:

At June 30,				
OK Invest Protfolio		Cost	Ma	rket Value
U.S. Agency Securities	\$	942,992	\$	950,553
Money Market Mutual Fund		283,863		283,864
Certificates of Deposit		121,909		121,909
Tri-party Repurchase Agreements		174,228		174,228
Mortgage Backed Agency Securities		936,579		977,942
Municipal Bonds		51,462		55,728
Foreign Bonds		9,599		9,599
Commercial Paper		23,996		23,998
U.S. Treasury Obligations		37,250		44,137
Totals	\$	2,581,878	\$	2,641,958
At June 30,	2010			
OK Invest Protfolio		Cost	Ma	rket Value
U.S. Agency Securities	\$	956,378	\$	972,435
Money Market Mutual Fund		218,480		218,480
Mortgage Backed Agency Securities		883,042		921,410
Certificates of Deposit		141,970		141,970
Tri-party Repurchase Agreements		160,073		160,073
Municipal Bonds		53,780		57,664
Foreign Bonds		10,005		9,893
U.S. Treasury Obligations		72,303		76,531
Totals	\$	2,496,031	\$	2,558,456

Agencies and funds that are considered to be part of the State's reporting entity in the State's Comprehensive Annual Financial Report are allowed to participate in *OK INVEST*. Oklahoma statutes and the OST establish the primary objectives and guidelines governing the investment of funds in *OK INVEST*. Safety, liquidity, and return on investment are the objectives which establish the framework for the day to day *OK INVEST* management with an emphasis on safety of the capital and the probable income to be derived and meeting the State and its funds' and agencies' daily cash flow requirements.

NORTHWESTERN OKLAHOMA STATE UNIVERSITY

June 30, 2011

NOTE B--DEPOSITS AND INVESTMENTS--Continued

<u>Deposits--Continued</u>: Guidelines in the Investment Policy address credit quality requirements, diversification percentages and specify the types and maturities of allowable investments, and the specifics regarding these policies can be found on the OST website at http://www.treasurer.state.ok.us/. The State Treasurer, at his discretion, may further limit or restrict such investments on a day to day basis. *OK INVEST* includes a substantial investment in securities with an overnight maturity as well as in U.S. government securities with a maturity of up to ten years. *OK INVEST* maintains an overall weighted average maturity of no more than four years.

Participants in OK INVEST maintain an interest in its underlying investments and, accordingly, may be exposed to certain risks. As stated in the OST information statement, the main risks are interest rate risk, credit/default risk, liquidity risk, and U.S. government securities risk. Interest rate risk is the risk that during periods of rising interest rates, the yield and market value of the securities will tend to be lower than prevailing market rates; in periods of falling interest rates, the yield will tend to be higher. Credit/default risk is the risk that an issuer or guarantor of a security, or a bank or other financial institution that has entered into a repurchase agreement, may default on its payment obligations. Liquidity risk is the risk that OK INVEST will be unable to pay redemption proceeds within the stated time period because of unusual market conditions, an unusually high volume of redemption requests, or other reasons. U.S. Government securities risk is the risk that the U.S. government will not provide financial support to U.S. government agencies, instrumentalities or sponsored enterprises if it is not obligated to do so by law. Various investment restrictions and limitations are enumerated in the State Treasurer's Investment Policy to mitigate those risks; however, any interest in OK INVEST is not insured or guaranteed by the State of Oklahoma, the Federal Deposit Insurance Corporation or any other government agency.

<u>Investments</u>: Investment *credit risk* is the risk that an issuer or other counterparty to an investment will not fulfill its obligations. Generally, the University's investments are managed by the State Treasurer. In accordance with state statutes the State Treasurer may only purchase and invest in (a) obligations of the United States government, its agencies and instrumentalities; (b) prime banker's acceptances; (c) investment grade obligations of state and local governments; (d) money market funds; (e) collateralized or insured certificates of deposits; (f) negotiable certificates of deposits; (g) prime commercial paper; and (h) repurchase agreements.

NORTHWESTERN OKLAHOMA STATE UNIVERSITY

June 30, 2011

NOTE B--DEPOSITS AND INVESTMENTS--Continued

<u>Investments--Continued</u>: *Interest rate risk* is the risk that changes in interest rates will adversely affect the fair value of an investment. Investments that are held for longer periods of time are subject to increased risk of adverse interest changes. Neither the University nor state statutes limit investment maturities as a means of managing exposure to fair value losses arising from increasing interest rates; however, the OST Investment Policy limits the average maturity on its portfolio to four (4) years, with certain individual securities having more restrictive limits as defined in the policy. Concentration of credit risk is the risk of loss attributed to the magnitude of the University's investment in a single issuer. Neither the University's investment policy nor state statutes place limits on amounts that can be invested in any one issuer; however, the OST Investment Policy states that, with the exception of U.S. Treasury securities, no more than 50% of the State's total funds may be invested in a single security type or with a single financial institution, with diversification percentages being more restrictive on individual securities. Custodial credit risk for investments is the risk that, in the event of failure of the counterparty, the University will not be able to recover the value of its investments or collateral securities in the possession of an outside party. As of June 30, 2011 and 2010, none of the University's investments were subject to custodial credit risk.

At June 30, 2011 and 2010, the University had investments in funds totaling \$347,824 related to the ODFA Lease program. These funds had a fair market value of \$347,824 at June 30, 2011 and 2010. These funds are carried as investments held by others in the University's statement of net assets. The funds are not subject to maturity dates and are due on demand. The funds had an average credit rating of Aaa at June 30, 2011 according to a credit rating agency.

Bond Fund Cash and Investments: Certain non-pooled cash and investments are restricted in purpose by policies incorporated in applicable bond indentures. *Credit risk* policy generally restricts investing to cash, investments fully insured by the FDIC, and U.S. government and agency securities or mutual funds investing in these types of securities. There may be some variance among the investments authorized by the specific bond indentures of University bond issues. The OST and/or a trustee bank generally provide the management of restricted, non-pooled investments. *Custodial credit risk* is not addressed by bond indentures. *Interest rate risk* in bond indentures provide that investments mature in no more than six to sixty months depending on the purpose of the funds and the requirements of the account in which the funds are deposited (i.e. construction, reserve, operations and maintenance, etc.) *Concentration of credit risk* is not addressed.

NORTHWESTERN OKLAHOMA STATE UNIVERSITY

June 30, 2011

NOTE C--ACCOUNTS RECEIVABLE

Accounts receivable consisted of the following at June 30:

	 2011	 2010
Student tuition and fees	\$ 203,004	\$ 238,711
Auxiliary enterprises and other operating activities	118,925	98,251
Federal, state, and private grants and contracts	 190,864	 190,788
	512,793	527,750
Less allowance for doubtful accounts	 205,578	 210,797
Net accounts receivable	\$ 307,215	\$ 316,953

NOTE D--NOTES RECEIVABLE

Student loans made through the Federal Perkins Loan Program (the "Program") comprise substantially all of the loans receivable at June 30, 2011 and 2010. Under this program, the federal government provides funds for approximately 75% of the total contribution for student loans with the University providing the balance. Under certain conditions such loans can be forgiven at annual rates of 10% to 30% of the original balance up to maximums of 50% to 100% of the original loan. The federal government reimburses the University to the extent of 10% of the amounts forgiven for loans originated prior to July 1, 1993 under the Federal Perkins Loan Program. No reimbursements are provided for loans originated after this date. Amounts refundable to the U.S. Government upon cessation of the Program of \$30,044 and \$40,561 at June 30, 2011 and 2010, respectively, are reflected in the accompanying statements of net assets as noncurrent liabilities.

As the University determines loans are uncollectible and not eligible for reimbursement by the federal government, the loans are written off and assigned to the U.S. Department of Education. The allowance for uncollectible loans only applies to University funded loans and the University portions of federal student loans, as the University is not obligated to fund the federal portion of uncollected student loans. The University has provided an allowance for uncollectible loans, which in management's opinion, is sufficient to absorb loans that will ultimately be written off.

At June 30, 2011 and 2010, loan receivable consisted of the following:

	 2011	 2010
Perkins loans receivable	\$ 32,827	\$ 38,263
Less allowance for uncollectible loans	 (442)	 (200)
Loans receivable, net	\$ 32,385	\$ 38,063

NORTHWESTERN OKLAHOMA STATE UNIVERSITY

June 30, 2011

NOTE E--CAPITAL ASSETS

Following are the changes in capital assets for the year ended June 30, 2011:

		Balance					Ret	irements/		Balance
	Jι	ine 30, 2010		Additions	Trai	nsfers	Ad	justments	Ju	ne 30, 2011
Capital assets not being depreciated Land Construction in progress	\$	676,382 21,797	\$	131,000 1,249,471	\$	- -	\$	- -	\$	807,382 1,271,268
Total assets not being depreciated	\$	698,179	\$	1,380,471	\$		\$		\$	2,078,650
Other capital assets Land improvements Leasehold improvements Buildings Furniture, fixtures and equipment	\$	1,938,166 43,381 40,582,284 2,641,499	\$	214,680 - 56,044 224,073	\$	- - -	\$	- - - (114,605)	\$	2,152,846 43,381 40,638,328 2,750,967
Library materials		2,101,913		96,213				(29,724)		2,168,402
Total other capital assets		47,307,243	_	591,010				(144,329)		47,753,924
Less accumulated depreciation for										
Land improvements		814,585		158,364		-		-		972,949
Leasehold improvements		43,381		1 201 200		-		-		43,381
Buildings		16,536,679		1,291,200		-		(114 (05)		17,827,879
Furniture, fixtures and equipment Library materials		2,129,905 1,768,500		203,974 140,323		<u>-</u>		(114,605) (29,724)		2,219,274 1,879,099
Total accumulated depreciation		21,293,050	_	1,793,861				(144,329)		22,942,582
Other capital assets, net	\$	26,014,193	\$	(1,202,851)	\$		\$		\$	24,811,342
Capital asset summary: Capital assets not being depreciated	\$	698,179	\$	1,380,471	\$	-	\$	- (144.020)	\$	2,078,650
Other capital assets, at cost	_	47,307,243	_	591,010				(144,329)	_	47,753,924
Total cost of capital assets		48,005,422		1,971,481		-		(144,329)		49,832,574
Less accumulated depreciation	_	21,293,050	_	1,793,861				(144,329)		22,942,582
Capital assets, net	\$	26,712,372	\$	177,620	\$		\$		\$	26,889,992

At June 30, 2011, the cost and related accumulated depreciation of assets held under capital lease obligations were \$11,478,432 and \$2,290,209 respectively.

NORTHWESTERN OKLAHOMA STATE UNIVERSITY

June 30, 2011

NOTE E--CAPITAL ASSETS--Continued

Following are the changes in capital assets for the year ended June 30, 2010:

	Balance						Retirements/		Balance		
	Ju	ine 30, 2009		Additions	T	ransfers	Ac	Adjustments		June 30, 2010	
Capital assets not being depreciated Land Construction in progress	\$	676,382 231,855	\$	21,797	\$	(231,855)	\$	- -	\$	676,382 21,797	
Total assets not being depreciated	\$	908,237	\$	21,797	\$	(231,855)	\$		\$	698,179	
Other capital assets Land improvements Leasehold improvements Buildings Furniture, fixtures and equipment	\$	1,471,805 43,381 36,941,036 2,504,179	\$	466,361 - 3,409,393 219,817	\$	- - 231,855 -	\$	- - (82,497)	\$	1,938,166 43,381 40,582,284 2,641,499	
Library materials Total other capital assets	-	2,058,563 43,018,964		89,013 4,184,584		231,855		(45,663) (128,160)		2,101,913 47,307,243	
Less accumulated depreciation for Land improvements Leasehold improvements Buildings Furniture, fixtures and equipment Library materials		687,674 43,381 15,312,811 2,020,100 1,659,844		126,911 - 1,223,868 192,302 154,319		- - - -		(82,497) (45,663)		814,585 43,381 16,536,679 2,129,905 1,768,500	
Total accumulated depreciation		19,723,810		1,697,400	_			(128,160)		21,293,050	
Other capital assets, net	\$	23,295,154	\$	2,487,184	\$	231,855	\$		\$	26,014,193	
Capital asset summary: Capital assets not being depreciated Other capital assets, at cost	\$	908,237 43,018,964	\$	21,797 4,184,584	\$	(231,855) 231,855	\$	(128,160)	\$	698,179 47,307,243	
Total cost of capital assets		43,927,201		4,206,381		-		(128,160)		48,005,422	
Less accumulated depreciation		19,723,810		1,697,400				(128,160)		21,293,050	
Capital assets, net	\$	24,203,391	\$	2,508,981	\$		\$		\$	26,712,372	

At June 30, 2010, the cost and related accumulated depreciation of assets held under capital lease obligations were \$11,478,432 and \$1,819,466 respectively.

NORTHWESTERN OKLAHOMA STATE UNIVERSITY

June 30, 2011

NOTE F--LONG-TERM LIABILITIES

Long-term liability activity for the year ended June 30, 2011 was as follows:

	Ju	Balance ne 30, 2010		Additions	R	eductions		Balance ne 30, 2011	du	mounts le within one year
Capital lease obligations										
ODFA master lease	\$	2,620,000	\$	-	\$	205,000	\$	2,415,000	\$	212,500
OCIA lease obligation		6,316,232		2,250,530		1,691,977		6,874,785		45,590
Premium on OCIA lease obligation		171,643		_		171,643				
Total capital lease obligations		9,107,875		2,250,530		2,068,620		9,289,785		258,090
Other liabilities										
Accrued compensated absences		587,606		322,226		387,741		522,091		378,413
Federal loan program contributions		40,561				10,517		30,044		
Total other liabilities		628,167	_	322,226		398,258	_	552,135		378,413
Total long-term liablities	\$	9,736,042	\$	2,572,756	\$	2,466,878	\$	9,841,920	\$	636,503

Long-term liability activity for the year ended June 30, 2010 was as follows:

	Balance June 30, 2009				Reductions		Balance June 30, 2010		Amounts due within one year	
Capital lease obligations										
ODFA master lease	\$	2,817,500	\$	-	\$	197,500	\$	2,620,000	\$	205,000
OCIA lease obligation		6,596,206		-		279,974		6,316,232		229,463
Premium on OCIA lease obligation		180,225		_		8,582		171,643		-
Total capital lease obligations		9,593,931		-		486,056		9,107,875		434,463
Other liabilities										
Accrued compensated absences		557,392		299,334		269,120		587,606		321,444
Federal loan program contributions		43,536		_		2,975		40,561		_
Total other liabilities	_	600,928	_	299,334		272,095		628,167		321,444
Total long-term liablities	\$	10,194,859	\$	299,334	\$	758,151	\$	9,736,042	\$	755,907

NORTHWESTERN OKLAHOMA STATE UNIVERSITY

June 30, 2011

NOTE F--LONG-TERM LIABILITIES--Continued

Capital Lease Obligations

Oklahoma Capital Improvement Authority Lease Obligation

In September 1999, the Oklahoma Capital Improvement Authority (OCIA) issued its OCIA Bond Issues, 1999 Series A, B and C. Of the total bond indebtedness, the State Regents for Higher Education allocated \$850,000 to the University. Concurrently with the allocation, the University entered into a lease agreement with OCIA, for the project being funded by the OCIA bonds. The lease agreement provides for the University to make specified monthly payments to OCIA over the respective terms of the agreement, which is for 20 years. The proceeds of the bonds and subsequent lease are to provide for capital improvements at the University.

Through June 30, 2011, the University has drawn down its total allotment of \$850,000 for expenditures incurred in connection with specified projects. These expenditures have been capitalized as capital assets or recorded as non-capitalized operating expenses, in accordance with University policy. The University has recorded a lease obligation payable to OCIA for the total amount of the allotment, less repayments made during the fiscal year. The University has also recorded an asset for its pro-rata share of the bond issuance costs, and is amortizing that asset over the term of the lease agreement. At June 30, 2011 and 2010, the unamortized bond issuance costs totaled \$425 and \$477, respectively.

In 2004, the OCIA issued bond series 2004A that refunded a significant portion of the 1999A bonds. The amortization of the 1999A bond issue ended in 2010. The lease agreement will no longer secure the 1999A bond issue but will now act as security for the 2004A bond issue over the term of the lease through the year 2020. As a result, there are two amortization schedules, which have been combined, related to this one lease agreement.

In November 2005, the Oklahoma Capital Improvement Authority (OCIA) issued its OCIA Bond Issues, 2005 Series F and G. Of the total bond indebtedness, the State Regents for Higher Education allocated \$6,813,432 to the University. Concurrently with the allocation, the University entered into a lease agreement with OCIA, which includes three projects being funded by the OCIA bonds. The lease agreement provides for the University to make specified monthly payments to OCIA over the term of the agreement. The projects have terms 5 to 30 years. The proceeds of the bonds and the subsequent leases are to provide for capital improvements at the University.

NORTHWESTERN OKLAHOMA STATE UNIVERSITY

June 30, 2011

NOTE F--LONG-TERM LIABILITIES--Continued

Capital Lease Obligations--Continued

Oklahoma Capital Improvement Authority Lease Obligation--Continued

Through June 30, 2011, the University has drawn down the total of \$6,813,432 for expenditures incurred in connection with specified projects. These expenses have been capitalized as investment in capital assets in accordance with University policy. The University has recorded a lease obligation payable to OCIA for the total amount of the allotment, less repayments made on the University's behalf.

During the year ended June 30, 2011, the 2005 lease agreement with OCIA was restructured through a partial refunding of OCIA's 2005F bond debt. OCIA issued two new bonds, Series 2010A and 2010B. The lease agreements with OCIA secure the OCIA bond debt and any future debt that might be issued to refund earlier bond issues. OCIA issued this new debt to provide budgetary relief for fiscal years 2011 and 2012 by extending and restructuring debt service. Consequently, the lease agreement with OCIA automatically restructured to secure the new bond issues. This lease restructuring has extended certain principal payments into the future, resulting in a charge or cost on restructuring. A charge of \$602,010 has been recorded as a deferred cost on restructuring that will be amortized over a period of 6 years. This restructuring resulted in an aggregate debt service difference for principal and interest between the original lease agreement and the restructured lease agreement of \$172,878, which also approximates the economic cost of the lease restructuring.

During the years ended June 30, 2011 and 2010, OCIA made lease principal and interest payments totaling \$239,301 and \$601,591, respectively, on behalf of the University. These onbehalf payments have been recorded as restricted state appropriations in the statements of revenues, expenses and changes in net assets.

Oklahoma Development Finance Authority Master Lease Program

In December 2002, the ODFA issued its ODFA Master Lease Revenue Bonds, Series 2002C. Of the total bond indebtedness, the State Regents for Higher Education allocated \$3,815,000 to the University. Concurrently with the allocation, the University entered into a lease agreement with ODFA, for the project being funded by the ODFA bonds. The lease agreement provides for the University to make specified monthly payments to ODFA over the respective terms of the agreement, which is through December 1, 2020. The proceeds of the bonds and subsequent leases are to provide for capital improvements to the University.

NORTHWESTERN OKLAHOMA STATE UNIVERSITY

June 30, 2011

NOTE F--LONG-TERM LIABILITIES--Continued

Capital Lease Obligations--Continued

Oklahoma Development Finance Authority Master Lease Program--Continued

Investments Held By Others consist of the following funds under the ODFA program at June 30, 2011 and 2010:

	<u> Jun</u>	June 30, 2010			
Debt service reserve fund	\$	347,824	\$	347,824	
Total assets held by others	\$	347,824	\$	347,824	

Funds in the acquisition fund are restricted for the project being funded by the Series 2002C program. Debt service reserve funds are restricted for the payment of principal and interest pursuant to the agreements, and capitalized interest fund are restricted for the payment of interest during the construction period.

Future minimum lease payments under the University's obligations for OCIA and ODFA are as follows.

	 Principal	Interest		 Total
Year Ending June 30:				
2012	\$ 258,090	\$	200,759	\$ 458,849
2013	469,965		415,053	885,018
2014	491,992		394,356	886,348
2015	859,505		372,480	1,231,985
2016	657,394		160,195	817,589
2017-2021	3,258,266		1,180,821	4,439,087
2022-2026	1,288,170		728,461	2,016,631
2027-2030	 2,006,403		309,036	 2,315,439
	\$ 9,289,785	\$	3,761,161	\$ 13,050,946

NORTHWESTERN OKLAHOMA STATE UNIVERSITY

June 30, 2011

NOTE G--RETIREMENT PLANS

The University's academic and nonacademic personnel are covered by various retirement plans. The plans available to University personnel include the Oklahoma Teachers' Retirement System ("OTRS"), which is a State of Oklahoma public employees retirement system, the Supplemental Retirement Annuity ("SRA"), a single employer defined benefit plan available to employees hired prior to July 1, 1987, and a defined contribution 403(b) plan. The University does not maintain the accounting records, hold the investments for, or administer these plans.

Oklahoma Teachers' Retirement System (OTRS)

Plan Description

The University contributes to the Oklahoma Teachers' Retirement System (OTRS), a cost-sharing multiple-employer defined benefit pension plan sponsored by the State of Oklahoma. OTRS provides defined retirement benefits based on members' final compensation, age and term of service. In addition, the retirement program provides for benefits upon disability and to survivors upon the death of eligible members. The benefit provisions are established and may be amended by the legislature of the State of Oklahoma. Title 70 of the Oklahoma Statutes, Sections 17-101 through 116.9, as amended, assigns the authority for management and operation of the Plan to the Board of Trustees of OTRS. OTRS does not provide for a cost of living adjustment. OTRS issues a publicly available financial report that includes financial statements and supplementary information for OTRS. That report may be obtained by writing to Teachers' Retirement System of Oklahoma, P.O. Box 53524, Oklahoma City, Oklahoma 73152, or by calling (405) 521-2387.

Funding Policy

The University is required to contribute a fixed percentage of annual compensation on behalf of active members. The employer contribution rate was 7.55% for the first six months of fiscal year 2009 and at January 1, 2009 the contribution rate changed to 8.05%. On January 1, 2010, the employer contribution rate increased again to 8.55%. This rate is applied to annual compensation, and is determined by state statute.

Employees' contributions are also determined by state statute. For all employees, the contribution rate was 7% of covered salaries and fringe benefits in 2011, 2010 and 2009. During 2011 and 2010, the University paid the entire amount of employees' contributions to OTRS directly. For compensation in excess of \$5,000 in 2009, the employees' contributions were paid directly by the University to the OTRS.

NORTHWESTERN OKLAHOMA STATE UNIVERSITY

June 30, 2011

NOTE G--RETIREMENT PLANS--Continued

Oklahoma Teachers' Retirement System (OTRS)--Continued

Funding Policy--Continued

The University's contribution to OTRS for the years ended June 30, 2011, 2010 and 2009, was approximately \$1,975,000, \$1,840,000 and \$1,533,000, respectively. These contributions included the University's statutory contribution and the share of the employee's contribution paid directly by the University.

The State of Oklahoma is also required to contribute to the OTRS on behalf of the participating employers. For 2011, the State of Oklahoma contribution was 5% of state revenues from sales and use taxes and individual income taxes, to the OTRS on behalf of participating employers. The University has estimated the amounts contributed to the OTRS by the State of Oklahoma on its behalf by multiplying the ratio of its covered salaries to total covered salaries for OTRS for the year by the applicable percentage of taxes collected during the year. For the years ended June 30, 2011 and 2010, the total amounts contributed to the OTRS by the State of Oklahoma on behalf of the University were approximately \$709,000 and \$605,000, respectively. These on behalf payments have been recorded as both revenues and expenses in the statements of revenues, expenses and changes in net assets.

Defined Contribution Plan

The University also has a defined contribution 403(b) plan (DCP) available to full-time employees. The DCP is administered by the RUSO System, and the plan provisions are established and may be amended by the Board of Regents. Plan members may make voluntary contributions in accordance with IRS regulations. The University has no contribution requirements, and no contributions were made during the years ended June 30, 2011, 2010 and 2009.

Supplemental Retirement Annuity (SRA)

Plan Description

The University's SRA plan is a single employer, defined benefit pension plan administered by the University's Board of Regents. The SRA was established by the University's Board of Regents to provide supplemental retirement and death benefits to University employees who were hired prior to July 1, 1987, or to those eligible employees' beneficiaries. The authority to amend the SRA's benefit provisions rests with the University's Board of Regents. The SRA does not issue a stand-alone financial report nor is it included in the financial report of another entity.

NORTHWESTERN OKLAHOMA STATE UNIVERSITY

June 30, 2011

NOTE G--RETIREMENT PLANS--Continued

Supplemental Retirement Annuity (SRA)--Continued

Funding Policy

The authority to establish and amend eligible employees' and employer contribution obligations to the SRA rests with the University's Board of Regents. Eligible employees are not required to make contributions to the SRA. The University is required to contribute to the SRA an actuarially determined amount on an annual basis. Under a policy adopted in December 2002, the Plan must achieve 80% funding of the pension benefit obligation by December 1, 2022.

Annual Cost and Net Obligation (Asset)

Annual pension cost and net pension obligation (asset) of the SRA for 2011 and 2010 are as follows:

	 2011	 2010
Annual required contribution	\$ 174,613	\$ 184,812
Interest on net pension obligation	(28,414)	(14,720)
Adjustment to annual required contribution	 36,175	 18,741
Annual pension cost	182,374	188,833
Contribution made	 (350,000)	 (360,000)
Increase in net pension obligation	(167,626)	(171,167)
Net pension obligation (asset) at beginning of year	 (355,171)	 (184,004)
Net pension obligation (asset) at end of year	\$ (522,797)	\$ (355,171)

The annual required contribution for 2011 and 2010 was determined as part of an actuarial valuation on June 30, 2011 and 2010, using the projected unit credit actuarial cost method. The actuarial assumptions included (a) a discount rate of 8% per year to determine the present value of future benefit payments; (b) retirement at age 65; (c) an 8% rate of return on investments; and (d) projected salary increases of 3.5% per year. The value of the SRA assets is based on the TIAA-CREF group annuity account asset value. The unfunded actuarial accrued liability is being amortized over twenty years as a level dollar amount on a closed basis.

NORTHWESTERN OKLAHOMA STATE UNIVERSITY

June 30, 2011

NOTE G--RETIREMENT PLANS--Continued

Supplemental Retirement Annuity (SRA)--Continued

Trend Information

	Year Ended	An	nual Pension	Percentage of APC	Net Pension		
_	June 30	Cost (APC)		Contributed	Obligation (Asset)		
	2011	\$	182,374	191.9%	\$	(522,797)	
	2010	\$	188,833	190.6%	\$	(355,171)	
	2009	\$	162,785	122.9%	\$	(184,004)	

Funded Status and Funding Progress

The funded status of the plan as of June 30 was as follows:

	 2011	2010		
Actuarial accrued liability (AAL)	\$ 2,626,856	\$	2,539,213	
Actuarial value of plan assets	 990,508		837,245	
Unfunded actuarial accrued liability (UAAL)	\$ 1,636,348	\$	1,701,968	
Funded ratio (actuarial value of plan assets/AAL)	37.7%		33.0%	
Covered payroll (active plan members)	\$ 1,911,390	\$	2,272,632	
UAAL as a percentage of covered payroll	85.6%		74.9%	

NOTE H--OTHER POST-EMPLOYMENT INSURANCE BENEFITS

Plan Description

The University's postemployment healthcare plan is an agent multiple-employer defined benefit plan administered by the Regional University System of Oklahoma Board of Regents (the University's Board). The plan provides medical and life insurance benefits to eligible retired employees until age 65. A retiring employee must have been employed full-time in the Regional University System of Oklahoma for not less than ten years immediately preceding the date of retirement; been a member of the Oklahoma Teachers' Retirement System during that time; and elected to receive a vested benefit under the provision of the Oklahoma Teachers' Retirement System. As of June 30, 2011 there were 282 active participants in the plan. The retirement insurance program was adopted by the Board of Regents in 1985. In March of 2008, the Retiree Medical Trust for Regional University System of Oklahoma was established to hold assets and pay benefits on behalf of the University's postemployment healthcare plan, and was administered by The Bank Oklahoma, N.A.

NORTHWESTERN OKLAHOMA STATE UNIVERSITY

June 30, 2011

NOTE H--OTHER POST-EMPLOYMENT INSURANCE BENEFITS

Plan Description--Continued

Prior to the establishment of the trust, the insurance benefits were accounted for on a pay-asyou-go basis so that premiums were made from current operating funds. The plan does not issue a stand-alone financial report nor is it included in the financial report of another entity.

Funding Policy

The contribution requirements of the University are established and may be amended by the Regional University System of Oklahoma Board of Regents. The University is required to contribute the *annual required contribution of the employer*, in an amount actuarially determined in accordance with the parameters of GASB Statement 45. The ARC represents a level of funding that, if paid on an ongoing basis, is projected to cover normal cost each year and amortize any unfunded actuarial liabilities (or funding excess) over a period not to exceed thirty years. The current ARC is \$171,566 and represents 1.4% (percent) of covered payroll.

Annual Cost and Net Obligation (Asset)

Annual OPEB cost and net OPEB obligation (asset) of the plan for 2011 and 2010 are as follows:

	 2011	 2010
Annual required contribution	\$ 171,566	\$ 167,688
Interest on net OPEB obligation	-	-
Adjustment to annual required contribution	 	
Annual OPEB cost	171,566	167,688
Contribution made	 (171,566)	 (167,688)
Decrease (Increase) in net OPEB obligation	-	-
Net OPEB obligation (asset) at beginning of year	 (72,985)	(72,985)
Net OPEB obligation (asset) at end of year	\$ (72,985)	\$ (72,985)

Projections of benefits for financial reporting purposes are based on the substantive plan and include the types of benefits provided at the time of each valuation. The actuarial methods and assumptions used include techniques that are designed to reduce short-term volatility in actuarial accrued liabilities and the actuarial value of assets, consistent with the long-term perspective of the calculations. For the June 30, 2011 actuarial valuation, the projected unit credit cost method was used. The actuarial assumptions included a 7.0% investment rate of return and an annual healthcare cost inflationary increase of 8.5%.

NORTHWESTERN OKLAHOMA STATE UNIVERSITY

June 30, 2011

NOTE H--OTHER POST-EMPLOYMENT INSURANCE BENEFITS--Continued

Trend Information

Fiscal Year	1	Annual	Annual OPEB Cost	Net OPEB	
Ended	O	PEB Cost	Contributed	Oblig	ation (Asset)
2011	\$	171,566	100%	\$	(72,985)
2010	\$	167,688	100%	\$	(72,985)
2009	\$	154,404	147%	\$	(72,985)

<u>Funded Status and Funding Progress</u>

The funded status of the plan as of June 30 was as follows:

		2011		2010
Actuarial accrued liability (AAL) Actuarial value of plan assets	\$	1,897,324 459,782	\$	1,671,673 348,724
Unfunded actuarial accrued liability (UAAL)	\$	1,437,542	\$	1,322,949
Funded ratio (actuarial value of plan assets/AAL) Covered payroll (active plan members)	\$	24.2% 12,497,331	\$	20.9% 12,012,999
UAAL as a percentage of covered payroll	Ψ	11.5%	Ψ	11.0%

Actuarial valuation of an ongoing plan involves estimates of the value of reported amounts and assumptions about the probability of occurrence of events far into the future. Examples include assumptions about future employment, mortality, and the healthcare cost trend. Amounts determined regarding the funded status of the plan and the annual required contributions of the employer are subject to continual revision as actual results are compared with past expectations and new estimates are made about the future. The schedule of funding progress, presented as required supplementary information following the notes to the financial statements, presents multiyear trend information that shows whether the actuarial value of plan assets is increasing or decreasing over time relative to the actuarial accrued liabilities for benefits.

NORTHWESTERN OKLAHOMA STATE UNIVERSITY

June 30, 2011

NOTE I--FUNDS HELD IN TRUST BY OTHERS

Beneficial Interest in State School Land Funds

The University has a beneficial interest in the "Section Thirteen Fund State Educational Institutions" and the "New College Fund" administered by the Commissioners of the Land Office as trustees for the various educational institutions entitled thereto. The University has the right to receive annually 3.7% of the distributions of income produced by "Section Thirteen Fund State Educational Institutions" assets and 100% of the distributions of income produced by the University's "New College Fund". The University received approximately \$972,000 and \$964,000 during the years ended June 30, 2011 and 2010, respectively which is restricted to the construction or acquisition of buildings, equipment, or other capital items. These amounts are recorded as state appropriations for capital purposes in the statements of revenues, expenses and changes in net assets. State law prohibits the distribution of any corpus of these funds to the beneficiaries. The total trust fund for Northwestern Oklahoma State University, held in trust by the Commissioners of Land Office, was approximately \$15,982,000 and \$13,493,000 at June 30, 2011 and 2010.

Oklahoma State Regents Endowment Trust Fund

In connection with the Oklahoma State Regents' Endowment Program (the "Endowment Program"), the State of Oklahoma has matched contributions received under the Endowment Program. The state match amounts, plus any retained accumulated earnings, totaled approximately \$4,706,000 and \$3,836,000 at June 30, 2011 and 2010, respectively, and is invested by the Oklahoma State Regents on behalf of the University. The University is entitled to receive an annual distribution of 5% of the market value at year end on these funds. As legal title of the State Regents matching endowment funds is retained by the Oklahoma State Regents, only the funds available for distribution, approximately \$282,000 and \$257,000 at June 30, 2011 and 2010, respectively, have been reflected as assets in the statements of net assets.

NORTHWESTERN OKLAHOMA STATE UNIVERSITY

June 30, 2011

NOTE J--COMMITMENTS AND CONTINGENCIES

The University conducts certain programs pursuant to various grants and contracts that are subject to audit by federal and state agencies. Costs questioned as a result of these audits, if any, may result in refunds to these governmental agencies from various sources of the University.

During the ordinary course of business, the University may be subjected to various lawsuits and civil action claims. Management believes that resolution of any such matters pending at June 30, 2011 and 2010 will not have material adverse impact to the University.

NOTE K--RISK MANAGEMENT

The University is exposed to various risks of loss from torts; theft of, damage to, and destruction of assets; business interruption; errors and omission; employee injuries and illness; natural disasters; and employee health, life, and accident benefits. Commercial insurance coverage is purchased for claims arising from such matters other than torts, property, and workers' compensation. Settled claims have not exceeded this commercial coverage in any of the three preceding years.

The University, along with other state agencies and political subdivisions, participates in the State of Oklahoma Risk Management Program and the State Insurance Fund, public entity risk pools currently operating as a common risk management and insurance program for its members. The University pays annual premiums to the pools for tort, property, and liability insurance coverage. The Oklahoma Risk Management Pool's governing agreement specifies that the pool will be self-sustaining though member premiums and will reinsure through commercial carriers for claims in excess of specified stop-loss amounts.

The University also participates in the College Association of Liability Management (CALM) Workers' Compensation Plan for its workers' compensation coverage. CALM is an Interlocal Cooperative Act Agency that was organized to provide workers' compensation insurance coverage for participating colleges and universities through the State Insurance Fund. CALM is a political subdivision of the State of Oklahoma and is governed by a board of trustees elected from members of the participating colleges and universities.

NORTHWESTERN OKLAHOMA STATE UNIVERSITY

June 30, 2011

NOTE L--ACCOUNTING STANDARDS ISSUED NOT YET ADOPTED

In November 2010, GASB issued Statement No. 60, Accounting and Financial Reporting for Service Concession Arrangements. GASB No. 60 addresses issues related to service concession arrangements (SCAs), which are a type of public-private or public-public partnership. This Statement applies only to those arrangements in which specific criteria determining whether a transferor has control over the facility are met. The requirements of this Statement are effective for financial statements for periods beginning after December 15, 2011.

In November 2010, GASB issued Statement No. 61, *The Financial Reporting Entity: Omnibus – An Amendment of GASB Statements No. 14 and No. 34.* GASB No. 61 modifies certain requirements for inclusion of component units in the financial reporting entity. This Statement also amends the criteria for reporting component units as if they were part of the primary government (that is, blending) in certain circumstances. The requirements of this Statement are effective for financial statements for periods beginning after June 15, 2012. Earlier application is encouraged.

In December 2010, the GASB issued Statement No. 62, Codification of Accounting and Financial Reporting Guidance Contained in Pre-November 30, 1989 FASB and AICPA Pronouncements. GASB No. 62 is intended to enhance the usefulness of its Codification by incorporating guidance that previously could only be found in certain FASB and AICPA pronouncements. The requirements of this Statement are effective for financial statements for periods beginning after December 15, 2011. Earlier application is encouraged.

In June 2011, the GASB issued Statement No. 63, Financial Reporting of Deferred Outflows of Resources, Deferred Inflows of Resources, and Net Position. GASB No. 63 provides financial reporting guidance for deferred outflows of resources and deferred inflows of resources. Previous financial reporting standards do not include guidance for reporting those financial statement elements, which are distinct from assets and liabilities. The requirements of this Statement are effective for financial statements for periods beginning after December 15, 2011. Earlier application is encouraged.

In June 2011, GASB issued Statement No. 64, *Derivative Instruments: Application of Hedge Accounting Termination Provisions – An Amendment of GASB Statement No.* 53. GASB No. 64 clarifies whether an effective hedging relationship continues after the replacement of a swap counterparty or a swap counterparty's credit support provider. This Statement sets forth criteria that establish when the effective hedging relationship continues and hedge accounting should continue to be applied. The requirements of this Statement are effective for financial statements for periods beginning after June 15, 2011. Earlier application is encouraged.

Management is currently evaluating the effects that the above GASB Pronouncements will have on its financial statements.

NORTHWESTERN OKLAHOMA STATE UNIVERSITY

June 30, 2011

NOTE M--NORTHWESTERN OKLAHOMA STATE UNIVERSITY FOUNDATION, INC AND ALUMNI ASSOCIATION

The following are significant disclosures of Northwestern Oklahoma State University Foundation, Inc. and Alumni Association:

INVESTMENTS

Investment income consists of the following:

		2011	 2010
Interest and dividend income	\$	375,277	\$ 354,383
Realized gains and losses		489,792	266,699
Unrealized gains and losses		1,385,005	 668,469
		2,250,074	1,289,551
		(75,378)	 (62,306)
	<u>\$</u>	2,174,696	\$ 1,227,245

Investments are held for the production of income and consist of the following at June 30, 2011:

			Fair	Carrying
Investment Type	 Cost Value		 Value	
Foundation managed funds				
Certificates of deposits	\$ 231,000	\$	231,015	\$ 231,015
Government bonds	1,538		31,782	31,782
Corporate bonds	1,830,747		1,745,247	1,745,247
Preferred stock	3,725		3,676	3,676
Common stock	387,926		121,998	121,998
Mutual funds	620,316		561,907	561,907
Managed futures	 502,215		542,545	 542,545
	3,577,467		3,238,170	3,238,170
Professionally managed funds				
Uninvested cash	728,586		728,586	728,636
Corporate bonds	-		463,019	463,019
Preferred stock	-		-	-
Common stock	6,516,430		6,915,003	6,915,003
Mutual funds	 _		603,799	 603,799
	 7,245,016		8,710,407	 8,710,457
	\$ 10,822,483	\$	11,948,577	\$ 11,948,627

NORTHWESTERN OKLAHOMA STATE UNIVERSITY

June 30, 2011

NOTE M--NORTHWESTERN OKLAHOMA STATE UNIVERSITY FOUNDATION, INC AND ALUMNI ASSOCIATION--Continued

Investments are held for the production of income and consist of the following at June 30, 2010:

			Fair	Carrying		
Investment Type	 CostValue			 Value		
Foundation managed funds						
Certificates of deposits	\$ 231,000	\$	231,009	\$ 231,009		
Government bonds	98,611		98,082	98,082		
Corporate bonds	1,969,126		1,751,088	1,751,088		
Preferred stock	5,138		4,621	4,621		
Common stock	173,000		51,035	51,035		
Mutual funds	717,687		566,033	566,033		
Managed futures	 400,000		422,249	 422,249		
	3,594,562		3,124,117	3,124,117		
Professionally managed funds						
Uninvested cash	396,219		396,219	396,219		
Corporate bonds	479,408		545,696	545,696		
Preferred stock	375,500		434,408	434,408		
Common stock	4,850,138		4,937,780	4,937,780		
Mutual funds	 215,612		214,703	 214,703		
	 6,316,877		6,528,806	 6,528,806		
	\$ 9,911,439	\$	9,652,923	\$ 9,652,923		

The following methods and assumptions were used by the Foundation in estimating its fair value disclosures for financial instruments:

Cash and cash equivalents: the carrying amounts reported in the statement of financial position approximate fair values because of the short maturities of those investments.

Certificates of deposits: Valued at fair value by discounting the related cash flows based upon current yields of similar instruments with comparable durations considering the credit worthiness of the issuer.

Corporate bonds, government securities, common stocks, preferred stocks, mutual funds and managed funds: Valued at the closing price reported in the active market in which the individual securities are traded.

NORTHWESTERN OKLAHOMA STATE UNIVERSITY

June 30, 2011

NOTE M--NORTHWESTERN OKLAHOMA STATE UNIVERSITY FOUNDATION, INC AND ALUMNI ASSOCIATION--Continued

Mortgage backed bonds: Valued at fair value by discounting related cash flows based upon U.S. Treasury Bond yields.

The preceding methods described may produce a fair value calculation that may not be indicative of net realizable value or reflective of future fair values. Furthermore, although the organization believes the fair value of certain financial instruments could result in a different fair value measurement at the reporting date.

FAIR VALUE MEASUREMENTS

The Foundation uses quoted market prices to determine the fair value of and asset or liability when available. If quoted market prices are not available, the Foundation determines fair value using valuation techniques that use market-based or independently-sourced market data, such as interest rates.

The following methods and assumptions were used to estimate the fair value of assets and liabilities in the financial statements.

Cash and Cash Equivalents: The carrying amount approximates the fair value due to the short maturity of such amounts.

Investments: Investments in cash and cash equivalents, publicly traded securities, and mutual funds are stated at market value based on quoted market prices. Investments common trust funds, certificates of deposit, government agency bonds, and mortgage-backed securities are stated at market price as determined by the fund manager or quoted market prices in non-active markets. Other investments are stated at fair value based upon current market conditions and other factors deemed relevant to the valuation as provided by the independent valuation specialist and or Foundation management.

Pledges and Accounts Receivable: The carrying amount of receivables is based on the discounted value of expected future cash flows, which approximate fair value.

Other Assets: Remaining financial instruments are carried at cost, witch approximates fair value.

Accounts Payable and Other Liabilities: The carrying amount approximates fair value due to the short maturity of those amounts.

NORTHWESTERN OKLAHOMA STATE UNIVERSITY

June 30, 2011

NOTE M--NORTHWESTERN OKLAHOMA STATE UNIVERSITY FOUNDATION, INC AND ALUMNI ASSOCIATION--Continued

Fair value is defined as the price that would be received to sell an asset or paid to transfer a liability in an orderly transaction between market participants at the measurement date. The fair value hierarchy requires an entity to maximize the use of observable inputs and minimize the use of unobservable inputs when measuring fair value. The three levels of inputs that may be used to measure fair value are:

- Level 1 Quoted prices in active markets for identical assets or liabilities.
- Level 2 Observable inputs other the Level 1 prices, such as quoted prices for similar assets or liabilities; quoted prices in markets that are not active; or other inputs that are observable or can be corroborated by observable market data for substantially the full term of the asset or liabilities.
- Level 3 Unobservable inputs that are supported by little or no market activity and that are significant to the fair value of the assets or liabilities.

The following table presents the fair value measurements of assets and liabilities recognized in the accompanying financial statements at fair value on a recurring basis and the level within the fair market value hierarchy in which the fair value measurements fall at June 30, 2011.

		As of Ju	ne 30, 2011	
	Level 1	Level 2	Level 3	Total
Uninvested cash	\$ 728,636	\$ -	\$ -	\$ 728,636
Certificates of deposits	-	231,015	-	231,015
Equity securities	7,040,677	-	-	7,040,677
Corporate and other bonds	-	2,208,266	-	2,208,266
U.S. government securities	-	31,782	-	31,782
Mutual funds	1,165,706	-	-	1,165,706
Managed futures	542,545		<u>-</u>	542,545
	\$ 9,477,564	\$ 2,471,063	\$ -	\$ 11,948,627
		As of Ju	ne 30, 2010	
	Level 1	Level 2	Level 3	Total
Uninvested cash	\$ 396,219	\$ -	\$ -	\$ 396,219
Certificates of deposits	-	231,009	-	231,009
Equity securities	5,427,844	-	-	5,427,844
Corporate and other bonds	-	2,296,784	-	2,296,784
U.S. government securities	-	98,082	-	98,082
Mutual funds	780,736	-	-	780,736
Managed futures	422,249			422,249
	\$ 7,027,048	\$ 2,625,875	\$ -	\$ 9,652,923

NORTHWESTERN OKLAHOMA STATE UNIVERSITY

June 30, 2011

NOTE M--NORTHWESTERN OKLAHOMA STATE UNIVERSITY FOUNDATION, INC AND ALUMNI ASSOCIATION--Continued

The following is a description of methodologies used for instruments measured at fair value on a recurring basis:

Investments: Where quoted market prices are available in an active market, investments are classified within Level 1 of the valuation hierarchy. Level 1 investments include equity securities, mutual funds, and money market funds. If quoted market prices are not available, then fair values are estimated by using pricing models, quoted prices of securities with similar characteristics or discounted cash flows.

Level 2 investments include equity securities with similar characteristics or discounted cash flows. Level 2 investments include equity securities, corporate and other bonds, U.S. government securities, marketable alternative assets, inflation hedging and opportunistic and other investments. In certain cases where Level 1 or Level 2 inputs are not available, investments are classified within Level 3 of the hierarchy and include corporate and other bonds and marketable and nonmarketable alternative assets.

ENDOWMENTS

The Foundation endowments consist of approximately 140 individual funds established for a variety of purposes. As required by generally accepted accounting principles (GAAP), net assets associated with endowment funds, including funds designated by the Board of Directors to function as endowments, are classified and reported based upon the existence or absence of donor-imposed restrictions.

Interpretation of Relevant Law: In accordance with the requirements of FAS 117-1, and the Oklahoma Uniform Prudent Management of Institutional Funds Act (OUPMIFA), the Foundation will report the market value of an endowment as perpetual in nature. As a result, the Foundation classifies as permanently restricted (1) the original value of gifts donated to the endowment, (2) the original value of subsequent gifts donated to the endowment, (3) all realized and unrealized gains and losses of the endowment, and (4) less any income distribution in accordance with the spending policy which will be classified as temporarily restricted. In accordance with OUPMIFA, the Foundation considers the following factors in making a determination to appropriate or accumulate donor-restricted endowment funds:

- (1) The duration and preservation of the fund;
- (2) The purpose of the foundation and the donor-restricted endowment fund;
- (3) General economic conditions;

NORTHWESTERN OKLAHOMA STATE UNIVERSITY

June 30, 2011

NOTE M--NORTHWESTERN OKLAHOMA STATE UNIVERSITY FOUNDATION, INC AND ALUMNI ASSOCIATION--Continued

- (4) The possible effect of inflation and deflation;
- (5) The expected total return from income and the appreciation of investments;
- (6) Other resources of the foundation;
- (7) The investment policies of the foundation.

Return Objectives and Risk Parameters: The Foundation has adopted investment and spending policies for endowment assets that attempt to provide a predictable stream of funding to programs supported by the endowment while seeking to maintain the purchasing power of the endowment assets. Under this policy, as approved by the Board of Directors, the endowment assets are invested in a manner that is intended to produce results which generate a dependable, increasing source of income and appreciation while assuming a moderate level of investment risk. The Foundation expects its endowment funds, over time, to provide an average rate of return of approximately 10% annually. Actual returns in any given year may vary from this amount.

Strategies Employed for Achieving Objectives: To satisfy its long-term rate of return objectives, the Foundation relies on a total return strategy in which investment returns are achieved through both capital appreciation (realized and unrealized) and current yield (interest and dividends). The Foundation targets a diversified asset allocation that places a greater emphasis on equity-based investments to achieve its long-term return objectives while reducing risk to acceptable levels.

Spending Policy and How the Investment Objectives Relate to Spending Policy: The Foundation has a policy of appropriating for distribution each year the equivalent of up to 5% of its endowment fund's fair value as of the immediately preceding July 1. In establishing this policy, the Foundation considered the long-term expected return on its endowment. Accordingly, over the long term, the Foundation expects the current spending policy to allow its endowment to grow at an average of 1.16% annually. This is consistent with the Foundation's objective to maintain the purchasing power of the endowment assets held in perpetuity or for a specified term as well as to provide additional real growth through new gifts and investment return.

NORTHWESTERN OKLAHOMA STATE UNIVERSITY

June 30, 2011

Contributions

Appropriations for expenditures

Total endowment funds

NOTE M--NORTHWESTERN OKLAHOMA STATE UNIVERSITY FOUNDATION, INC AND ALUMNI ASSOCIATION--Continued

Endowment Net Asset Composition by	Type of Fund as o	of June 30, 2011:	
	Unrestricted	Temporarily Restricted	Permanently Restricted
Donor-restricted endmowment funds	\$ (1,183,141)	\$ 2,094,582	\$ 13,459,599
Board-designated endowment funds	<u>-</u>	<u>-</u>	
Total endowment funds	\$ (1,183,141)	\$ 2,094,582	<u>\$ 13,459,599</u>
Endowment Net Asset Composition by	Type of Fund as o	of June 30, 2010:	
		Temporarily	Permanently
	Unrestricted	Restricted	Restricted
Donor-restricted endmowment funds	\$ (2,607,798)	\$ 1,023,329	\$ 12,009,147
Board-designated endowment funds			99,517
Total endowment funds	\$ (2,607,798)	\$ 1,023,329	<u>\$ 12,108,664</u>
Changes in Endowment Net Assets for t	he year ending Ju	ine 30, 2011:	
Changes in Endowment Net Assets for t	he year ending Ju	ne 30, 2011: Temporarily	Permanently
Changes in Endowment Net Assets for t	he year ending Ju <u>Unrestricted</u>		Permanently Restricted
Endowment net assets - beginning	, 0.	Temporarily	,
Endowment net assets - beginning Investment return	<u>Unrestricted</u> \$ (2,607,798) 1,336,008	Temporarily Restricted \$ 1,023,329 961,194	Restricted \$ 12,108,664
Endowment net assets - beginning Investment return Contributions	Unrestricted \$ (2,607,798) 1,336,008 15,332	Temporarily Restricted \$ 1,023,329 961,194 2,347,688	Restricted
Endowment net assets - beginning Investment return Contributions Appropriations for expenditures	Unrestricted \$ (2,607,798) 1,336,008 15,332 73,317	Temporarily Restricted \$ 1,023,329 961,194 2,347,688 (2,237,629)	Restricted \$ 12,108,664 - 1,350,935
Endowment net assets - beginning Investment return Contributions	Unrestricted \$ (2,607,798) 1,336,008 15,332	Temporarily Restricted \$ 1,023,329 961,194 2,347,688	Restricted \$ 12,108,664
Endowment net assets - beginning Investment return Contributions Appropriations for expenditures	Unrestricted \$ (2,607,798) 1,336,008 15,332 73,317 \$ (1,183,141)	Temporarily Restricted \$ 1,023,329 961,194 2,347,688 (2,237,629) \$ 2,094,582	Restricted \$ 12,108,664 - 1,350,935
Endowment net assets - beginning Investment return Contributions Appropriations for expenditures Total endowment funds	Unrestricted \$ (2,607,798) 1,336,008 15,332 73,317 \$ (1,183,141)	Temporarily Restricted \$ 1,023,329 961,194 2,347,688 (2,237,629) \$ 2,094,582	Restricted \$ 12,108,664 - 1,350,935
Endowment net assets - beginning Investment return Contributions Appropriations for expenditures Total endowment funds	Unrestricted \$ (2,607,798) 1,336,008 15,332 73,317 \$ (1,183,141)	Temporarily Restricted \$ 1,023,329 961,194 2,347,688 (2,237,629) \$ 2,094,582 une 30, 2010:	Restricted \$ 12,108,664
Endowment net assets - beginning Investment return Contributions Appropriations for expenditures Total endowment funds	Unrestricted \$ (2,607,798) 1,336,008 15,332 73,317 \$ (1,183,141) he years ending J	Temporarily Restricted \$ 1,023,329 961,194 2,347,688 (2,237,629) \$ 2,094,582 une 30, 2010: Temporarily	Restricted \$ 12,108,664

(140,294) \$ (2,718,988) 926,151

(518,743)

1,575,909

310,884

\$ 11,665,798

REQUIRED SUPPLEMENTARY INFORMATION

REQUIRED SUPPLEMENTARY INFORMATION--UNAUDITED

NORTHWESTERN OKLAHOMA STATE UNIVERSITY

June 30, 2011

SCHEDULE OF FUNDING PROGRESS FOR SUPPLEMENTAL RETIREMENT ANNUITY PLAN

Actuarial Valuation Date	 narial Value of Assets (a)	 uarial Accrued bility (AAL) (b)	Un	funded AAL (UAAL) (b-a)	Funded Ratio (a/b)	Covered Payroll (c)	UAAL as a percentage of Covered Payroll (b-a)/(c)
6/30/2007	\$ 599,508	\$ 2,233,055	\$	1,633,547	26.8%	\$ 2,631,872	62.1%
6/30/2008	\$ 645,180	\$ 2,161,630	\$	1,516,450	29.8%	\$ 2,556,978	59.3%
6/30/2009	\$ 674,591	\$ 2,457,468	\$	1,782,877	27.5%	\$ 2,328,722	76.6%
6/30/2010	\$ 837,245	\$ 2,539,213	\$	1,701,968	33.0%	\$ 2,272,632	74.9%
6/30/2011	\$ 990,508	\$ 2,626,856	\$	1,636,348	37.7%	\$ 1,911,390	85.6%

SCHEDULE OF FUNDING PROGRESS FOR OTHER POST EMPLOYMENT INSURANCE BENEFITS PLAN

 Actuarial Valuation Date	 Actuarial Value of Assets (a)		ctuarial Accrued Liability (AAL) (b)		funded AAL (UAAL) (b-a)	Rat	Funded Ratio (a/b)		Covered Payroll (c)	UAAL a percenta Covered F (b-a)/	ge of Payroll
6/30/2008	\$ 186,000	\$	1,465,000	\$	1,279,000		12.7%	\$	10,768,863		11.9%
6/30/2009	\$ 266,191	\$	1,390,862	\$	1,124,671		19.1%	\$	11,248,169		10.0%
6/30/2010	\$ 348,724	\$	1,671,673	\$	1,322,949		20.9%	\$	12,012,999		11.0%
6/30/2011	\$ 459,782	\$	1,897,324	\$	1,437,542		24.2%	\$	12,497,331		11.5%

The actuarial accrued liability is based on the projected unit credit cost method.

REPORTS REQUIRED BY GOVERNMENT AUDITING STANDARDS AND OMB CIRCULAR A-133



Independent Auditors' Report on Internal Control Over Financial Reporting and on Compliance and Other Matters Based on an Audit of Financial Statements Performed in Accordance with Government Auditing Standards

Board of Regents Regional University System of Oklahoma Northwestern Oklahoma State University Oklahoma City, Oklahoma

We have audited the financial statements of Northwestern Oklahoma State University (the "University"), a component unit of the State of Oklahoma, as of and for the year ended June 30, 2011, and have issued our report thereon dated October 31, 2011. Our report was modified to include a reference to other auditors. We conducted our audit in accordance with auditing standards generally accepted in the United States of America and the standards applicable to financial audits contained in *Government Auditing Standards* issued by the Comptroller General of the United States. Other auditors audited the financial statements of the Northwestern Oklahoma State University Foundation, Inc. and Alumni Association (the "Foundation"), the University's discretely presented component unit, as described in our report on the University's financial statements. The financial statements of the Foundation were not audited in accordance with *Government Auditing Standards*.

Internal Control Over Financial Reporting

In planning and performing our audits, we considered the University's internal control over financial reporting as a basis for designing our auditing procedures for the purpose of expressing our opinion on the financial statements, but not for the purpose of expressing an opinion on the effectiveness of the University's internal control over financial reporting. Accordingly, we do not express an opinion on the effectiveness of the University' internal control over financial reporting.

A *deficiency in internal control* exists when the design or operation of a control does not allow management or employees, in the normal course of performing their assigned functions, to prevent, or detect and correct misstatements on a timely basis. A *material weakness* is a deficiency, or combination of deficiencies, in internal control, such that there is a reasonable possibility that a material misstatement of the University's financial statements will not be prevented, or detected and corrected on a timely basis.

Our consideration of internal control over financial reporting was for the limited purpose described in the first paragraph of this section and was not designed to identify all deficiencies in internal control over financial reporting that might be deficiencies, significant deficiencies or material weaknesses. We did not identify any deficiencies in internal control over financial reporting that we consider to be material weaknesses, as defined above.

Compliance and Other Matters

As part of obtaining reasonable assurance about whether the University's financial statements are free of material misstatement, we performed tests of compliance with certain provisions of laws, regulations, contracts, and grant agreements, noncompliance with which could have a direct and material effect on the determination of financial statement amounts. However, providing an opinion on compliance with those provisions was not an objective of our audit and, accordingly, we do not express such an opinion. The results of our test disclosed no instances of non-compliance and other matters that are required to be reported under *Government Auditing Standards*.

This report is intended solely for the information and use of the Board of Regents, management, and federal awarding agencies and pass-through entities and is not intended to be, and should not be, used by anyone other than these specified parties.

Cole & Read P.C.

Oklahoma City, Oklahoma October 31, 2011



Independent Auditors' Report on Compliance with Requirements That Could Have a Direct and Material Effect on Each Major Program and on Internal Control Over Compliance in Accordance With OMB Circular A-133 and on the Schedule of Expenditures of Federal Awards

Board of Regents Regional University System of Oklahoma Northwestern Oklahoma State University Oklahoma City, Oklahoma

<u>Compliance</u>

We have audited the compliance of Northwestern Oklahoma State University (the "University") with the types of compliance requirements described in the U.S. Office of Management and Budget (OMB) Circular A-133 Compliance Supplement that could have a direct and material effect on each of its major federal programs for the year ended June 30, 2011. The University's major federal programs are identified in the summary of auditors' results section of the accompanying schedule of findings and questioned costs. Compliance with the requirements of laws, regulations, contracts, and grants applicable to each of its major federal programs is the responsibility of the University's management. Our responsibility is to express an opinion on the University's compliance based on our audit.

We conducted our audit of compliance in accordance with auditing standards generally accepted in the United States of America, the standards applicable to financial audits contained in *Government Auditing Standards* issued by the Comptroller General of the United States and OMB Circular A-133, *Audits of States, Local Governments, and Non-Profit Organizations*. Those standards and OMB Circular A-133 require that we plan and perform the audit to obtain reasonable assurance about whether noncompliance with the types of compliance requirements referred to above that could have a direct and material effect on a major federal program occurred. An audit includes examining, on a test basis, evidence about the University's compliance with those requirements and performing such other procedures as we considered necessary in the circumstances. We believe that our audit provides a reasonable basis for our opinion. Our audit does not provide a legal determination of the University's compliance with those requirements.

In our opinion, Northwestern Oklahoma State University complied, in all material respects, with the requirements referred to above that could have a direct and material effect on each of its major federal programs for the year ended June 30, 2011.

<u>Internal Control Over Compliance</u>

The management of Northwestern Oklahoma State University is responsible for establishing and maintaining effective internal control over compliance with the requirements of laws, regulations, contracts, and grants applicable to federal programs. In planning and performing our audit, we considered the University's internal control over compliance with the requirements that could have a direct and material effect on a major federal program to determine our auditing procedures for the purpose of expressing our opinion on compliance and to test and report on internal control over compliance in accordance with OMB Circular A-133, but not for the purpose of expressing an opinion on the effectiveness of internal control over compliance. Accordingly, we do not express an opinion on the effectiveness of the University's internal control over compliance.

A *deficiency in internal control over compliance* exists when the design or operation of a control over compliance does not allow management or employees, in the normal course of performing their assigned functions, to prevent, or detect and correct, noncompliance with a type of compliance requirement of a federal program on a timely basis. A *material weakness in internal control over compliance* is a deficiency, or combination of deficiencies, in internal control over compliance, such that there is a reasonable possibility that material noncompliance with a type of compliance requirement of a federal program will not be prevented, or detected and corrected, on a timely basis.

Our consideration of internal control over compliance was for the limited purpose described in the first paragraph of this section and was not designed to identify all deficiencies in internal control over compliance that might be deficiencies, significant deficiencies or material weaknesses. We did not identify any deficiencies in internal control over compliance that we consider to be material weaknesses, as defined above.

Schedule of Expenditures of Federal Awards

We have audited the basic financial statements of the University as of and for the year ended June 30, 2011, and have issued our report thereon dated October 31, 2011. Our audit was performed for the purpose of forming an opinion on the basic financial statements taken as a whole. The accompanying schedule of expenditures of federal awards is presented for purposes of additional analysis as required by OMB Circular A-133 and is not a required part of the basic financial statements. Such information has been subjected to the auditing procedures applied in the audit of the basic financial statements and, in our opinion, is fairly stated, in all material respects, in relation to the basic financial statements taken as a whole.

This report is intended solely for the use of the Board of Regents, management, and federal awarding agencies and pass-through entities and is not intended to be and should not be used by anyone other than these specified parties.

Cole : Read P. C.

Oklahoma City, Oklahoma October 31, 2011

SCHEDULE OF EXPENDITURES OF FEDERAL AWARDS

NORTHWESTERN OKLAHOMA STATE UNIVERSITY

Year Ended June 30, 2011

Federal Grantor/Pass-Through Grantor/Program Title	CFDA Number	Pass-Through Entity Identification Number	Amount Expended
U.S. Department of Education			
Student financial aid cluster			
Federal Pell Grant Program	84.063	N/A	\$ 4,400,660
Federal Work Study Program	84.033	N/A	105,952
Federal Supplemental Education	01.000	14/11	100,702
Opportunity Grants	84.007	N/A	51,768
Federal Perkins Loan Program	84.038	N/A	30,044
Federal Direct Loan Program	84.268	N/A	5,057,007
ACG	84.375	N/A	128,335
Smart Grant	84.376	N/A	22,864
Total student financial aid cluster	01.570	14/11	
Total student imancial and cluster			9,796,630
TDIO Duo arraga Christian			
TRIO Program Cluster	84.047A	N/A	222 772
Upward Bound Upward Round Moth & Science	84.047M	N/A N/A	232,772
Upward Bound - Math & Science	04.04/101	IN/A	242,439
Total TRIO Program cluster			475,211
State Fiscal Stabilization Fund-Education State			
Grants (ARRA)	84.394 ARRA	N/A	716,289
	01.071711441	14/11	10,988,130
Total U.S. Department of Education			10,966,130
USDA Elevator Grant	10.776	N/A	173,599
Small Business Administration			
Passed through Southeastern			
Oklahoma State University			
Small Business Development Center	59.037	1-7620-0038-17	96,567
National Science Foundation			
Passed through Oklahoma State University			
Oklahoma State alliance for Minority			
·	47.096	A A 5 64201	6,873
Engineering and Technology	47.096	AA-5-64291	0,8/3
U.S. Department of Justice			
Passed through East Central University			
Violence Prevention Program	16.525	N/A	53,734
. 20 cite Provention Program	10.020	11/11	00,704
TOTAL EXPENDITURES OF FEDERAL AWARDS			\$ 11,318,903

See notes to schedule of expenditures of federal awards.

NOTES TO SCHEDULE OF EXPENDITURES OF FEDERAL AWARDS

NORTHWESTERN OKLAHOMA STATE UNIVERSITY

June 30, 2011

NOTE A--SUMMARY OF SIGNIFICANT ACCOUNTING POLICIES

The schedule of expenditures of federal awards includes the federal awards activity of Northwestern Oklahoma State University (the "University") and is presented on the accrual basis of accounting. The information in this schedule is presented in accordance with the requirements of OMB Circular A-133, *Audits of States, Local Governments, and Non-Profit Organizations*. Therefore, some amounts presented in the schedule may differ from amounts presented in, or used in the preparation of, the basic financial statements.

NOTE B--FEDERAL DIRECT STUDENT LOAN PROGRAM

Under the Federal Direct Student Loan Program ("Direct Loan Program"), the U.S. Department of Education makes loans to enable a student or parent to pay the costs of the student's attendance at a postsecondary school. The Direct Loan Program enables an eligible student or parent to obtain a loan to pay for the student's cost of attendance directly from the U.S. Department of Education rather than through private lenders. The University began participation in the Direct Loan Program on July 1, 2010. The University administers the origination and disbursement of the loans to eligible students or parents. The University is not responsible for the collection of these loans.

NOTE C--FEDERAL PERKINS LOANS

The University has \$30,044 in Federal Perkins loans outstanding at June 30, 2011. These loan balances outstanding are included as federal expenditures in the schedule of expenditures of federal awards. During the year ended June 30, 2011, the University issued Perkins loans totaling \$600.

NOTE D--SUBRECIPIENTS

During the year ended June 30, 2011, the University did not provide any federal awards to subrecipients.

SCHEDULE OF FINDINGS AND QUESTIONED COSTS

NORTHWESTERN OKLAHOMA STATE UNIVERSITY

June 30, 2011

Section I--Summary of Auditors' Results

Financial statements		
Type of auditors' report issued:	Unqualified	
Internal control over financial reporting:		
• Material weakness(es) identified?	yes	_X_ no
 Significant deficiency(ies) identified that are not considered to be material weakness(es)? 	yes	X none reported
Noncompliance material to financial statements noted?	yes	<u>X</u> no
Federal Awards		
Internal control over major programs:		
• Material weakness(es) identified?	yes	<u>X</u> no
 Significant deficiency(ies) identified that are not considered to be material weakness(es)? 	yes	X none reported
Type of auditors' report issued on compliance for major programs:	Unqualified	
Any audit findings disclosed that are required to be reported in accordance with section 510(a) of Circular A-133?	yes	_X_ no
Identification of major programs:		
Program / Cluster Student Financial Aid Cluster State Fiscal Stabilization Fund-Eduction State Grants (ARRA)		Number * ARRA
* Refer to the Schedule of Expenditures of Federal Awards for C programs.	FDA numbers	related to these
Dollar threshold used to distinguish between type A and type B prog	grams: \$300	,000
Auditee qualified as low-risk auditee?	_X_yes	no

SCHEDULE OF FINDINGS AND QUESTIONED COSTS--Continued

NORTHWESTERN OKLAHOMA STATE UNIVERSITY

June 30, 2011

Section II--Findings Required to be Reported in Accordance with *Government Auditing Standards:*

None to report for the June 30, 2011 period.

Section III--Finding Required to be Reported in Accordance with OMB Circular A-133:

None to report for the June 30, 2011 period.

SUMMARY SCHEDULE OF PRIOR AUDIT FINDINGS NORTHWESTERN OKLAHOMA STATE UNIVERSITY

June 30, 2011

No matters were reportable.