

## **Oklahoma City Metropolitan Area Public Schools Trust**

Annual Financial Report | The City of Oklahoma City, Oklahoma | for the Fiscal Year ended June 30, 2015

# OKLAHOMA CITY METROPOLITAN AREA PUBLIC SCHOOLS TRUST

A Discrete Component Unit of Oklahoma City, Oklahoma

## **Board of Trustees**

Carl E. Edwards, Jr., Chairman

Valerie R. Thompson, Vice-Chairman
J. W. Mashburn
Cary D. Decker
Patrick T. Rooney
Ruben Aragon
Anthony M. Francisco

## Management

James D. Couch, General Manager

Annual Financial Report for the Fiscal Year Ended June 30, 2015

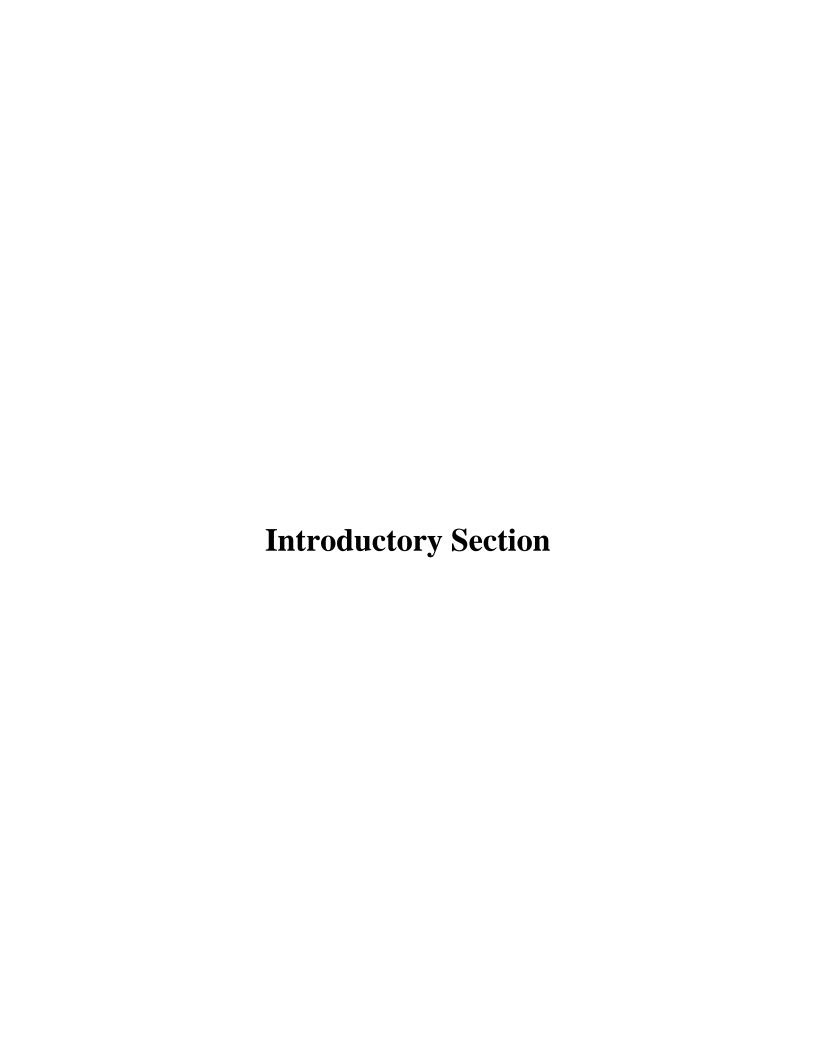
#### OKLAHOMA CITY METROPOLITAN AREA PUBLIC SCHOOLS TRUST

#### TABLE OF CONTENTS

For the Fiscal Years Ended June 30, 2015 and 2014

	PAGE
Transmittal Letter	1
Independent Auditor's Report on Financial Statements and Supplementary Information	5
Management's Discussion and Analysis	7
Basic Financial Statements:	
Trust-wide Financial Statements	
Statements of Net Position	12
Statements of Activities	13
Fund Financial Statements	
Balance Sheets	14
Statements of Revenues, Expenditures, and Changes in Fund Balances	15
Notes to Financial Statements	17
Supplementary Information:	
Schedule of Revenues, Expenditures, Encumbrances, and Changes in Fund Balance - Budget and Actual (Non-GAAP Budgetary Basis)	27
Independent Auditor's Report on Internal Control Over Financial Reporting and on Compliance and Other Matters Based on an Audit of the Financial Statements Performed in Accordance with Government Auditing Standards	29

This Page Intentionally Left Blank



# OKLAHOMA CITY METROPOLITAN AREA PUBLIC SCHOOLS TRUST

December 4, 2015

Board of Trustees Oklahoma City Metropolitan Area Public Schools Trust

The Oklahoma City Metropolitan Area Public Schools Trust (Trust) annual financial report (annual report) provides a comprehensive overview of the Trust's financial position and the results of operations during the past fiscal year. It complies with reporting requirements specified by Oklahoma State Statutes and the dictates of effective financial management practices. The Oklahoma City Finance Department, Accounting Services Division, prepared this report in compliance with generally accepted accounting principles in the United States (U.S. GAAP). It is fairly stated in all material respects. Responsibility for the accuracy of the reported information and the completeness and fairness of the presentation, including disclosures, rests with the Trust.

The Trust's annual report includes the report of independent auditor's, management's discussion and analysis (MD&A), financial statements, related notes, and supplementary information. Management's narrative on the financial activities of the Trust for the fiscal years ended June 30, 2015 and 2014, is in the MD&A section of this report, immediately following the independent auditor's report on financial statements and supplementary information. The Trust's reporting entity is comprised of financial and operating activities conducted within the legal framework of the Trust. The Trust is a discretely presented component unit of the City of Oklahoma City (City) and, as such, is included within the City's Comprehensive Annual Financial Report (CAFR).

The purposes of the Trust are to fund and provide for the improvement of public schools or public school facilities situated within school districts located in whole or in part within the corporate limits of the City and to accomplish the demolition of public schools or public school facilities that have been abandoned for public school use by a school district.

The seven Trustees are appointed by the City Council, three of which are nominated by the Oklahoma City Public School Board of Education (School Board). The City Manager is the General Manager of the Trust.

The current economic environment in Oklahoma City is positive; however, the economic outlook has been recently muted due to low oil and natural gas prices that are negatively impacting the many energy-related companies working in and around Oklahoma City. The cost of living rating is consistently below the national average and the City has a strong industry presence, low commuting times, convenient airline travel, high quality education, entertainment and sports opportunities, favorable weather, and is centrally located within the State of Oklahoma. According to The Brookings Institution, greater Oklahoma City ranks No. 7 in the U.S. for economic growth, and Forbes says that Oklahoma City is among the fastest growing cities in 2015.

In a report prepared by The Steven C. Agee Economic Research & Policy Institute of Oklahoma City University (Institute), dated February 10, 2015 and entitled "National, State, and Local Economic Outlook," the Institute reported that the U.S. economy will continue to have positive but slow growth in 2015. The baseline forecast is for Oklahoma City metro area private sector employment to expand at a 1.7% annual pace; roughly half the average of the last four years. Employment gains will be led again by demand for consumer services including construction, leisure, health care, and retail trade. Metro area unemployment rates are expected to tick up in 2015, averaging 4.3% for the year compared to the 4.1% average set in 2014. Oklahoma City per capita personal income is estimated to have grown to \$44,899 in 2014 and is expected to reach \$45,611 in 2015. The Institute described the economic and fiscal outlook as "conflicted." Short run challenges from falling oil prices are moving into the state's economy. The extent of the short run weakness will be determined by the future price path of oil and the speed with which economic activity rebounds in the state. Oklahoma City's fiscal outlook is bolstered somewhat by long-term trends favoring concentrations of economic activity along the I-35 corridor. The fiscal outlook will be determined by the interplay of short run distress and long run development. Using a model that balances both long and short-term influences the Institute projected sales tax growth of 2.15% for fiscal year 2015-2016.

Additionally, Chris Tatham, president of ETC Institute presented on July 28, 2015, the results of a Citizen Satisfaction Survey that was conducted in May and June of 2015. Of the residents surveyed, 88% rated Oklahoma City as an excellent or good place to live, 84% as a good place to work, and 81% as a good place to raise children. Overall, Oklahoma City residents have a very positive perception of the City and think the City is moving in the right direction. Among the largest U.S. cities, Oklahoma City is 19% above the national average in overall satisfaction with City services.

The Mayor and Council of Oklahoma City are committed to the quality of life of Oklahoma City citizens. In past years, there was a growing consensus to provide the highest quality public education to the children of City residents and improve the condition of educational facilities. In Oklahoma, school districts are separate government jurisdictions under the oversight of the State of Oklahoma; however, statutes permit municipalities the option to support the improvement of public school systems within the corporate limits. In response to this community priority, the City Council asked voters to consider a dedicated City sales tax for the support of public schools serving students within the corporate limits of Oklahoma City at an election held November 13, 2001. Citizens approved this limited term, dedicated City sales tax to be administered under the oversight and management of the City for the benefit of school districts serving City residents.

A limited purpose sales tax of one-half percent was levied from January 1, 2002 until April 1, 2003; the sales tax levy increased to one percent from April 1, 2003, continuing until December 31, 2008, when it expired. On December 22, 2009, the City Council resolved to keep all residual tax collections in the City for administration. The sales tax was projected to generate more than \$500 million. Over the life of the tax the Trust collected/earned \$565.53 million to improve public schools. The program is in its 14th year and is substantially upgrading educational facilities throughout the City. The Trust has cumulatively acquired or constructed and transferred \$270.55 million in assets to the Oklahoma City Independent School District (District) as of June 30, 2015. The Trust also had \$3.40 million of projects in construction at June 30, 2015. To date the Trust granted \$153.61 million to suburban school districts and expended \$27.38 million for administration and non-capital items. The Trust is holding \$17.37 million for capital projects and \$91.28 million in completed projects not yet donated to public schools.

The first high school and elementary school construction/renovation projects were completed and opened in fall 2004. Phase I technology projects, computers and presentation stations, were completed in the spring semester of that year. In 2005, as construction and technology improvements continued, a transportation project was accelerated resulting in early completion of a 160-unit bus fleet replacement program.

At the close of fiscal year 2015, 61 new or renovated schools were substantially complete (at least 95%): Adams Elementary, Belle Isle Middle School, Bodine Elementary, Britton Elementary, Buchanan Elementary, Capitol Hill Elementary, Cesar Chavez Elementary, Coolidge Elementary, Classen School of Advance Studies, Cleveland Elementary, Columbus at Jackson School, Downtown School, Dunbar Elementary, Edgemere Elementary, Edwards Elementary, Emerson Alternative School, Eugene Field Elementary, Fillmore Elementary, Gatewood Elementary, Green Pastures Elementary, Hawthorne Elementary, Hayes Elementary, Heronville Elementary, Hillcrest Elementary, Hoover Elementary, Horace Mann Elementary, Independence Charter Middle School, Jefferson Middle School, Kaiser Elementary, Lee Elementary, Linwood Elementary, Longfellow Elementary, Mark Twain Elementary, Martin Luther King Jr. Elementary, Monroe Elementary, Nichols Hills Elementary, North Highland Elementary, Northeast Academy, Northwest Classen High School, Oakridge Elementary, Parmalee Elementary, Pierce Elementary, Prairie Queen Elementary, Putnam Heights Elementary, Quail Creek Elementary, Rancho Village Elementary, Ridgeview Elementary, Rockwood Elementary, Rogers Middle School, Roosevelt Middle School, Sequoyah Elementary, Shidler Elementary, Southeast High School, Southern Hills Elementary, Spencer Elementary, Stand Watie Elementary, Taft Middle School, Thelma R. Parks Elementary, West Nichols Hill Elementary, Wheeler Elementary, and Wilson Elementary.

The technology plan consisted of the completion of the library automation system comprised of catalogue software, servers, and two computers in each of the District's 79 libraries. In addition, several hundred desktop computers were installed in schools throughout the District.

There were 16 early start roofing and 19 fire protection projects completed at 30 school sites: Adams Elementary, Bodine Elementary, Britton Elementary, Buchanan Elementary, Coolidge Elementary, Cleveland Elementary, Dunbar Elementary, Edwards Elementary, Green Pastures Elementary, Hawthorne Elementary, Independence Charter School, Jefferson Middle School, Lee Elementary, Linwood Elementary, Mark Twain Elementary, F.D. Moon Elementary, North Highland Elementary, Northwest Classen High School, Parmelle Elementary, Pierce Elementary, Putnam Heights Elementary, Rancho Village Elementary, Hoover Elementary, Rogers Elementary, Sequoyah Elementary, Shidler Elementary, Stand Watie Elementary, Spencer Elementary, Webster Elementary, and West Nichols Hills Elementary.

The Trust was established with cooperative partnerships between the public school districts and the City. The Trust administers the sales tax received from the City for the benefit of designated public schools according to a program implementation plan approved by the Trust, School Board, and City Council. In addition to District improvements, the Trust dedicates a portion of all sales tax to improve suburban schools with City resident students under a suburban schools program. The Trust reviews all requests for funding from the 23 surrounding school districts that serve City resident students.

The Trust participates in the City's comprehensive accounting and budgetary system. Interim financial statements provide Trust management and other interested readers with regular financial analyses. Additionally, the Trust's management maintains budgetary controls to ensure compliance with legal provisions.

By City Council resolution, public trusts of which the City is the beneficiary are encouraged to use the independent auditors competitively selected by the City. In compliance with that resolution, the Trust engaged BKD, LLP to conduct its annual audit. The Trust acknowledges the professional and competent services of its independent auditors.

Respectfully submitted,

James D. Couch General Manager

Craig Freeman

City of Oklahoma City

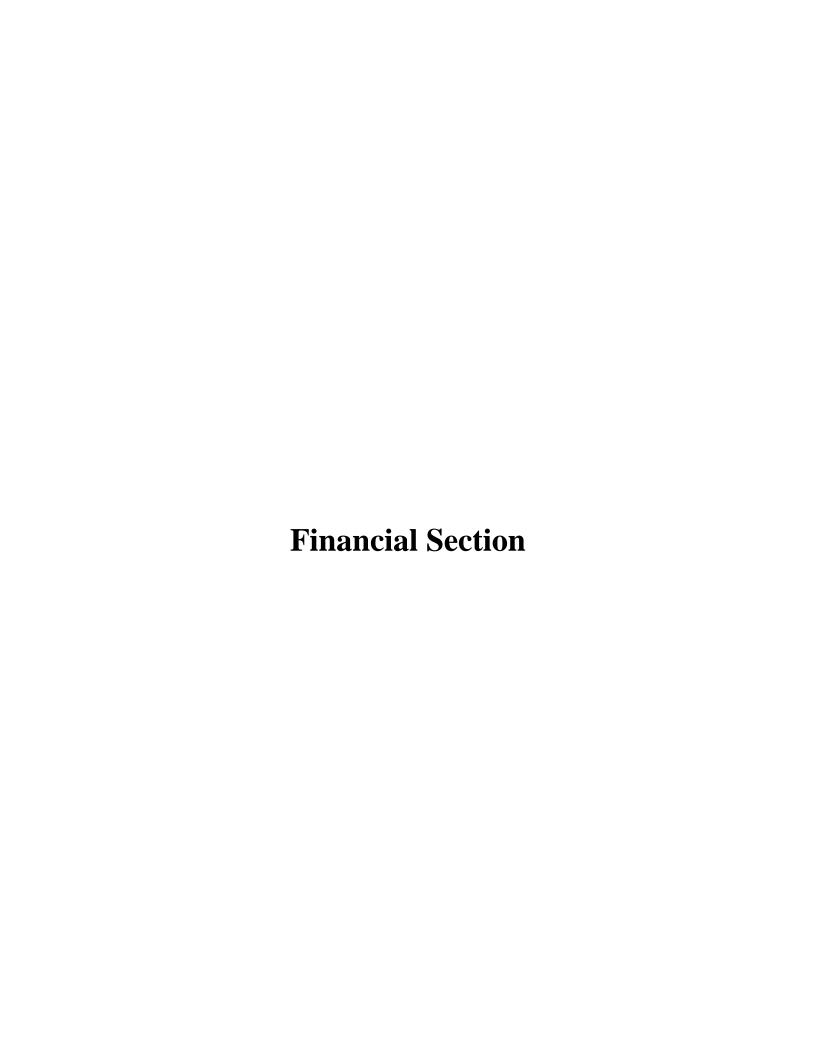
Finance Director

Laura L. Papas

City of Oklahoma City

Controller

This Page Intentionally Left Blank





9 405.606.2580 // fax 405.600.9799 // bkd.com

# Independent Auditor's Report on Financial Statements and Supplementary Information

Board of Trustees Oklahoma City Metropolitan Area Public Schools Trust Oklahoma City, Oklahoma

#### **Report on the Financial Statements**

We have audited the accompanying financial statements of the governmental activities and the major fund of Oklahoma City Metropolitan Area Public Schools Trust (the Trust), a discrete component unit of the City of Oklahoma City, Oklahoma, as of and for the years ended June 30, 2015 and 2014, and the related notes to the financial statements, which collectively comprise the Trust's basic financial statements as listed in the table of contents.

#### Management's Responsibility for the Financial Statements

Management is responsible for the preparation and fair presentation of these financial statements in accordance with accounting principles generally accepted in the United States of America; this includes the design, implementation and maintenance of internal control relevant to the preparation and fair presentation of financial statements that are free from material misstatement, whether due to fraud or error.

#### Auditor's Responsibility

Our responsibility is to express opinions on these financial statements based on our audits. We conducted our audits in accordance with auditing standards generally accepted in the United States of America and the standards applicable to financial audits contained in *Government Auditing Standards*, issued by the Comptroller General of the United States. Those standards require that we plan and perform the audit to obtain reasonable assurance about whether the financial statements are free from material misstatement.

An audit involves performing procedures to obtain audit evidence about the amounts and disclosures in the financial statements. The procedures selected depend on the auditor's judgment, including the assessment of the risks of material misstatement of the financial statements, whether due to fraud or error. In making those risk assessments, the auditor considers internal control relevant to the entity's preparation and fair presentation of the financial statements in order to design audit procedures that are appropriate in the circumstances, but not for the purpose of expressing an opinion on the effectiveness of the entity's internal control. Accordingly, we express no such opinion. An audit also includes evaluating the appropriateness of accounting policies used and the reasonableness of significant accounting estimates made by management, as well as evaluating the overall presentation of the financial statements.

We believe that the audit evidence we have obtained is sufficient and appropriate to provide a basis for our audit opinions.

#### **Opinions**

In our opinion, the financial statements referred to above present fairly, in all material respects, the respective financial position of the governmental activities and the major fund of the Trust as of June 30, 2015 and 2014, and the respective changes in financial position for the years then ended in accordance with accounting principles generally accepted in the United States of America.



Board of Trustees Oklahoma City Metropolitan Area Public Schools Trust

#### Required Supplementary Information

Accounting principles generally accepted in the United States of America require that the management's discussion and analysis be presented to supplement the basic financial statements. Such information, although not part of the basic financial statements, is required by the Governmental Accounting Standards Board, who considers it to be an essential part of financial reporting for placing the basic financial statements in an appropriate operational, economic or historical context. We have applied certain limited procedures to the required supplementary information in accordance with auditing standards generally accepted in the United States of America, which consisted of inquiries of management about the methods of preparing the information and comparing the information for consistency with management's responses to our inquiries, the basic financial statements and other knowledge we obtained during our audits of the basic financial statements. We do not express an opinion or provide any assurance on the information because the limited procedures do not provide us with sufficient evidence to express an opinion or provide any assurance.

#### Supplementary Information

Our audits were conducted for the purpose of forming opinions on the financial statements that collectively comprise the Trust's basic financial statements. The schedule of revenues, expenditures, encumbrances and changes in fund balance – budget and actual, listed in the table of contents, is presented for purposes of additional analysis and is not a required part of the basic financial statements. Such information is the responsibility of management and was derived from and relates directly to the underlying accounting and other records used to prepare the basic financial statements. The information has been subjected to the auditing procedures applied in the audits of the basic financial statements and certain additional procedures, including comparing and reconciling such information directly to the underlying accounting and other records used to prepare the basic financial statements or to the basic financial statements themselves, and other additional procedures in accordance with auditing standards generally accepted in the United States of America. In our opinion, the information is fairly stated in all material respects in relation to the basic financial statements as a whole.

#### Other Information

Our audits were conducted for the purpose of forming opinions on the basic financial statements as a whole. The transmittal letter preceding this report is presented for purposes of additional analysis and is not a required part of the basic financial statements. That letter has not been subjected to the auditing procedures applied in the audits of the basic financial statements and, accordingly, we do not express an opinion or provide any assurance on it.

#### Other Reporting Required by Government Auditing Standards

In accordance with *Government Auditing Standards*, we have also issued our report dated December 4, 2015, on our consideration of the Trust's internal control over financial reporting and our tests of its compliance with certain provisions of laws, regulations, contracts and grant agreements and other matters. The purpose of that report is to describe the scope of our testing of internal control over financial reporting and compliance and the results of that testing, and not to provide an opinion on the internal control over financial reporting or on compliance. That report is an integral part of an audit performed in accordance with *Government Auditing Standards* in considering the Trust's internal control over financial reporting and compliance.

Oklahoma City, Oklahoma December 4, 2015

BKD,LLP

#### MANAGEMENT'S DISCUSSION AND ANALYSIS

Within this section of the Oklahoma City Metropolitan Area Public Schools Trust (Trust) annual financial report, the Trust's management provides narrative discussion and analysis of the financial activities of the Trust for the fiscal years ended June 30, 2015 and 2014. The Trust's financial performance is discussed and analyzed within the context of the accompanying financial statements and disclosure following this section. Introductory information is available in the transmittal letter which precedes this discussion and analysis. The Trust is a discretely presented component unit of the City of Oklahoma City (City).

#### Financial Summary

- Trust assets exceeded liabilities by \$111,369,978 (net position) for 2015. This compares to the previous year when assets exceeded liabilities by \$219,847,430.
- Total net position is comprised of the following:
  - (1) Net investment in capital assets of \$2,726,724 and \$68,735,200 for 2015 and 2014, respectively, consists primarily of school construction and renovation projects.
  - (2) Net position restricted for capital projects of \$17,365,917 for 2015 and \$31,016,868 for 2014 represent the portion available to maintain the Trust's continuing obligations, restricted by constraints imposed by the city and schools sales tax.
  - (3) Net position restricted for education of \$91,277,337 and \$120,095,362 for 2015 and 2014, respectively, consists of completed school projects, held for donation to public schools.
- The Trusts's governmental fund reported total ending fund balance of \$16,648,191 this year. This compares to the prior year ending fund balance of \$25,752,299 showing a decrease of \$9,104,108 during the current year.

#### Overview of the Financial Statements

This discussion and analysis introduces the Trust's basic financial statements. The basic financial statements include: (1) statement of net position, (2) statement of activities, (3) balance sheet, (4) statement of revenues, expenditures, and changes in fund balances, and (5) notes to the financial statements. Supplementary information comparing the Trust budget to actual performance on a budgetary basis is also provided in a later section of this report.

#### **Trust-wide Financial Statements**

The Trust's annual report includes two Trust-wide financial statements. These statements provide both long-term and short-term information about the overall status of the Trust and are presented to demonstrate the extent the Trust has met its operating objectives efficiently and effectively using all the resources available and whether the Trust can continue to meet its objectives in the foreseeable future. Financial reporting at this level uses a perspective similar to that found in the private sector with its basis in full accrual accounting.

The first of these statements is the statement of net position. This statement presents information that includes all of the Trust's assets and liabilities, with the difference reported as net position. Over time, increases or decreases in net position may serve as a useful indicator of whether the financial position of the Trust as a whole is improving or deteriorating and identify financial strengths and weaknesses and assess liquidity.

The second statement is the statement of activities which reports how the Trust's net position changed during the current fiscal year and can be used to assess the Trust's operating results in its entirety and analyze how the Trust's programs are financed. All current year revenues and expenses are included regardless of when cash is received or paid.

#### **Fund Financial Statements**

A fund is an accountability unit used to maintain control over resources segregated for specific activities or objectives. The Trust has only one fund, a governmental fund which serves as the general fund of the Trust.

#### Governmental Fund

The governmental fund is reported in the fund financial statements and reports education functions as reported in the Trust-wide financial statements. Fund statements report short-term fiscal accountability focusing on the use of spendable resources and balances of spendable resources available at the end of the year. They are useful in evaluating annual financing requirements and the commitment of spendable resources for the near-term.

Since the Trust-wide financial statements focus includes the long-term view, comparisons between the two perspectives may provide useful insights. Both the governmental fund balance sheet and the governmental fund statement of revenues, expenditures, and changes in fund balance provide a reconciliation to assist in understanding the differences between these two perspectives.

#### **Notes to the Financial Statements**

The accompanying notes to the financial statements provide information essential to gain a full understanding of the Trust-wide and fund financial statements. The notes to the financial statements begin immediately following the basic financial statements.

#### Financial Analysis

The Trust's net position for fiscal year 2015 is \$111,369,978. This is a decrease of \$108,477,452 over last year's net position, a decline in financial position. The Trust's net position will continue to decrease due to the nature of the Trust.

		Sun	nmary of Net Po	sition			
			2015-2014	2015-2014		2014-2013	2014-2013
			Amount of	%		Amount of	%
	<u>2015</u>	<u>2014</u>	Change	<u>Change</u>	<u>2013</u>	Change	<u>Change</u>
Assets							
Current assets	\$17,885,281	\$30,988,075	(\$13,102,794)	(42.3%)	\$67,538,712	(\$36,550,637)	(54.1%)
Other non-current assets	91,277,337	120,095,365	(28,818,028)	(24.0)	141,254,543	(21,159,178)	(15.0)
Capital assets, net	3,395,841	73,936,346	(70,540,505)	(95.4)	102,971,951	(29,035,605)	(28.2)
Total assets	112,558,459	225,019,786	(112,461,327)	(50.0)	311,765,206	(86,745,420)	(27.8)
Liabilities							
Current liabilities	<u>1,188,481</u>	<u>5,172,356</u>	(3,983,875)	(77.0)	9,423,584	(4,251,228)	(45.1)
Net Position							
Net Investment in capital assets	2,726,724	68,735,200	(66,008,476)	(96.0)	93,653,198	(24,917,998)	(26.6)
Restricted for capital projects	17,365,917	31,016,868	(13,650,951)	(44.0)	67,399,404	(36,382,536)	(54.0)
Restricted for education	91,277,337	120,095,362	(28,818,025)	(24.0)	141,289,020	(21,193,658)	(15.0)
Total net position	<u>\$111,369,978</u>	<u>\$219,847,430</u>	<u>(\$108,477,452)</u>	(49.3)	<u>\$302,341,622</u>	<u>(\$82,494,192)</u>	(27.3)

The decrease in current assets of \$13.10 million at the end of fiscal year 2015 and \$36.55 million in 2014 is primarily due to reductions in cash and investments. The decrease of cash and investments of \$14.18 million and \$34.12 million at the end of fiscal year 2015 and 2014, respectively, is the result of continued decrease of resources as they are spent to fund construction projects. Interest receivable decreased \$5 and \$16 thousand at June 30, 2015 and 2014, respectively, from the lower amount of funds available to invest. Intergovernmental receivables increased \$1.18 million in 2015 and decreased \$2.41 million in 2014. The increase in 2015 is a result of the increase in the number of suburban school projects under construction. The decrease in 2014 is a result of the decrease in the number of suburban school projects under construction. Intergovernmental receivables from suburban schools represent unspent advances to suburban schools. As the schools complete projects and earn the advanced funds, the receivable is reduced and expenditures are recognized.

Substantially complete schools are transferred from construction in progress to other non-current assets. When the Board of Trustees officially approves the completion of school projects, the projects are then donated to the public schools and removed from other non-current assets. The decrease in other non-current assets of \$28.82 million at June 30, 2015 and \$21.16 million at June 30, 2014 is primarily the result of \$105.47 million and \$79.95 million donated to the Oklahoma City Public Schools, net of \$14.19 million and \$58.79 million in finalized but not yet donated public school projects in 2015 and 2014, respectively. The decrease in capital assets at June 30, 2015 of \$70.54 million and \$29.04 million at June 30, 2014 is the result of capital project expenditures, net of finalized projects.

The decrease in current liabilities of \$3.98 million and \$4.25 million at the end of 2015 and 2014, respectively, is primarily due to fluctuations in construction payables. At the end of 2015 there were 9 active construction projects in comparison to 14 active construction projects at the end of 2014.

		Summary	of Changes in N	Net Position			
			2015-2014	2015-2014		2014-2013	2014-2013
			Amount of	%		Amount of	%
	<u>2015</u>	<u>2014</u>	<u>Change</u>	<u>Change</u>	<u>2013</u>	<u>Change</u>	<u>Change</u>
Revenues							
Operating Grants &							
Contributions	\$10,030	\$167,448	(\$157,418)	(94.0%)	\$290,329	(\$122,881)	(42.3%)
Capital Grants &							
Contributions	_=	1,598,355	(1,598,355)	(100.0)	_=	1,598,355	100.0
Total revenues	10,030	1,765,803	(1,755,773)	(99.4)	290,329	1,475,474	508.2
Program expenses	108,487,482	84,259,995	24,227,487	28.8	<u>4,458,797</u>	<u>79,801,198</u>	1789.7
Change in net position	(108,477,452)	(82,494,192)	(25,983,260)	(31.5)	(4,168,468)	(78,325,724)	(1879.0)
	240.045.420	202 244 522	(02.404.402)	(25.2)	20 - 710 000	(1.150.150)	4.4
Beginning net position	219,847,430	302,341,622	(82,494,192)	(27.3)	306,510,090	(4,168,468)	(1.4)
Ending net position	<u>\$111,369,978</u>	<u>\$219,847,430</u>	<u>(\$108,477,452)</u>	(49.3)	<u>\$302,341,622</u>	<u>(\$82,494,192)</u>	(27.3)

The decrease in operating grants and contributions of \$157 thousand and \$123 thousand in 2015 and 2014 was the result of a reduction in interest earnings of \$57 and \$123 thousand, respectively, and was related to decreased cash available to invest. In addition, in 2015 there was a decrease of \$100 thousand for payments from the City's City and Schools Sales Tax Fund for community outreach services. In 2014, the Oklahoma City Economic Development Trust and the John W. Rex Charter Foundation made a capital contribution for the construction of the John W. Rex Charter School for \$1.5 million and \$98 thousand, respectively.

In fiscal year 2015, program expenses increased by \$24.23 million. The majority of this change consisted of an increase in assets transferred to Oklahoma City Public Schools of \$25.52 million and an increase in distributed computer supplies to public schools of \$149 thousand, net of a decrease of \$1.30 million in distributions to suburban schools. In fiscal year 2014, program expenses increased by \$79.80 million primarily related to an increase in assets transferred to Oklahoma City Public Schools of \$79.95 million and an increase in distributed computer supplies to Oklahoma City Public Schools of \$201 thousand, net of a decrease in amounts distributed to suburban schools of \$525 thousand.

#### Capital Assets

The Trust's investment in capital assets at June 30, 2015 and 2014 is \$3,395,841 and \$73,936,346, respectively.

			Capital Assets	;			
			2015-2014	2015-2014		2014-2013	2014-2013
			Amount	%		Amount	%
	<u>2015</u>	<u>2014</u>	Change	Change	<u>2013</u>	Change	Change
Construction in progress	\$3,395,841	<b>\$73,936,346</b>	(\$70,540,505)	(95.4%)	\$102,971,951	(\$29,035,605)	(28.2%)

The decrease in capital assets of \$70.54 million and decrease of \$29.04 million in 2015 and 2014, was due to construction expenditures of \$6.11 million and \$29.75 million, net of \$76.65 million and \$58.79 million in completed projects, respectfully. See Note II. C. for more information regarding capital assets.

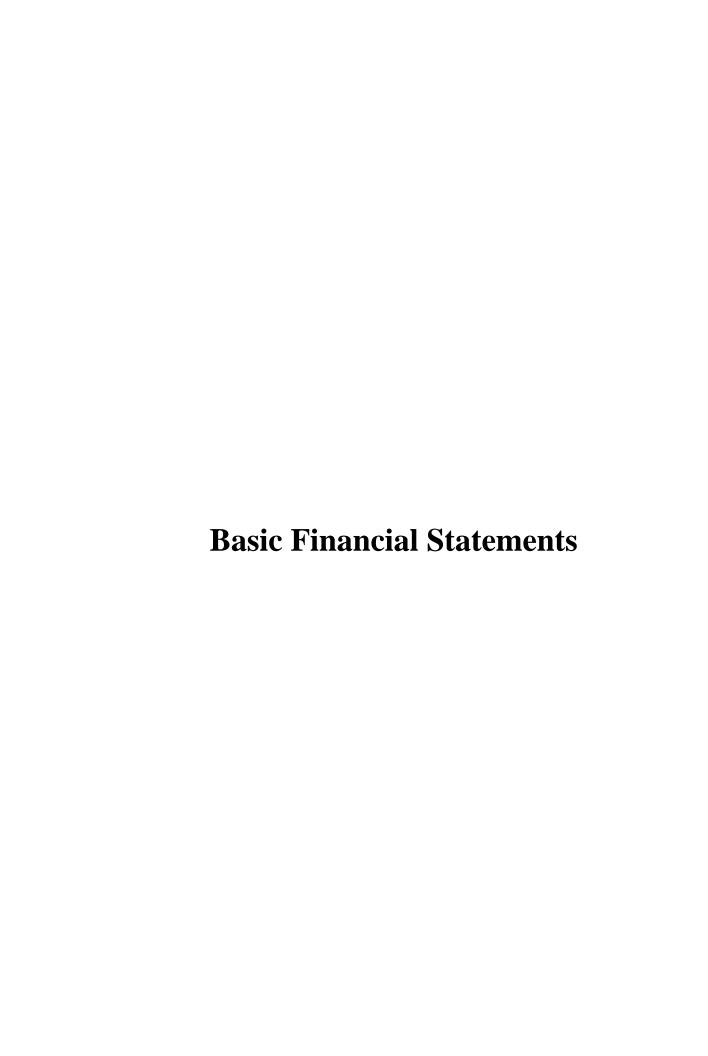
As of June 30, 2015 and 2014, the Trust was managing 9 and 14 construction projects, respectively. Since its inception, the Trust considered and approved nearly 515 suburban school project grants and has disbursed over \$164.86 million as of June 30, 2015.

#### **Economic Factors**

Due to the nature of the Trust, changes in the economy do not translate into an increased financial position in the Trust.

#### Contacting the Trust's Financial Management

This financial report is designed to provide a general overview of the Trust's finances, comply with finance-related laws and regulations, and demonstrate commitment to public accountability. If you have questions about this report or would like to request additional information, contact the City's Finance Department, Accounting Services Division, at 100 North Walker, Suite 300, Oklahoma City, Oklahoma 73102.



#### Trust-wide Financial Statements

Provide both long-term and short-term information about the Trust's overall status using full accrual accounting.

\* Governmental Activities – Reports education activities and the general revenues of the Trust.

#### Fund Financial Statements

#### **Governmental Fund Financial Statements**

Encompass essentially the same functions reported as governmental activities in the Trust-wide financial statements using modified accrual accounting and report the annual financing requirements of governmental programs and the commitment of spendable resources for the near-term.

	<u>2015</u>	<u>2014</u>
<u>ASSETS</u>	<u></u>	
CURRENT ASSETS		
Non-pooled cash	\$15,263,525	\$29,289,138
Investments	49,738	207,865
Interest, dividends, and royalties receivable	-	5
Receivable from City of Oklahoma City, General Fund	-	98,355
Intergovernmental receivable and advanced funding	2,572,018	1,392,712
Total current assets	17,885,281	30,988,075
NON-CURRENT ASSETS		
Completed projects not yet donated to public schools	91,277,337	120,095,365
Capital assets:		
Land and construction in progress	3,395,841	73,936,346
Total non-current assets	94,673,178	194,031,711
Total assets	112,558,459	225,019,786
LIABILITIES		
CURRENT LIABILITIES		
Accounts payable and accrued expenses	1,135,117	5,104,143
Payable to City of Oklahoma City, General Fund	53,364	68,213
Total liabilities	1,188,481	5,172,356
<u>NET POSITION</u>	_	
Net investment in capital assets	2,726,724	68,735,200
Restricted for:		
Capital projects	17,365,917	31,016,868
Education	91,277,337	120,095,362
Total net position	\$111,369,978	\$219,847,430

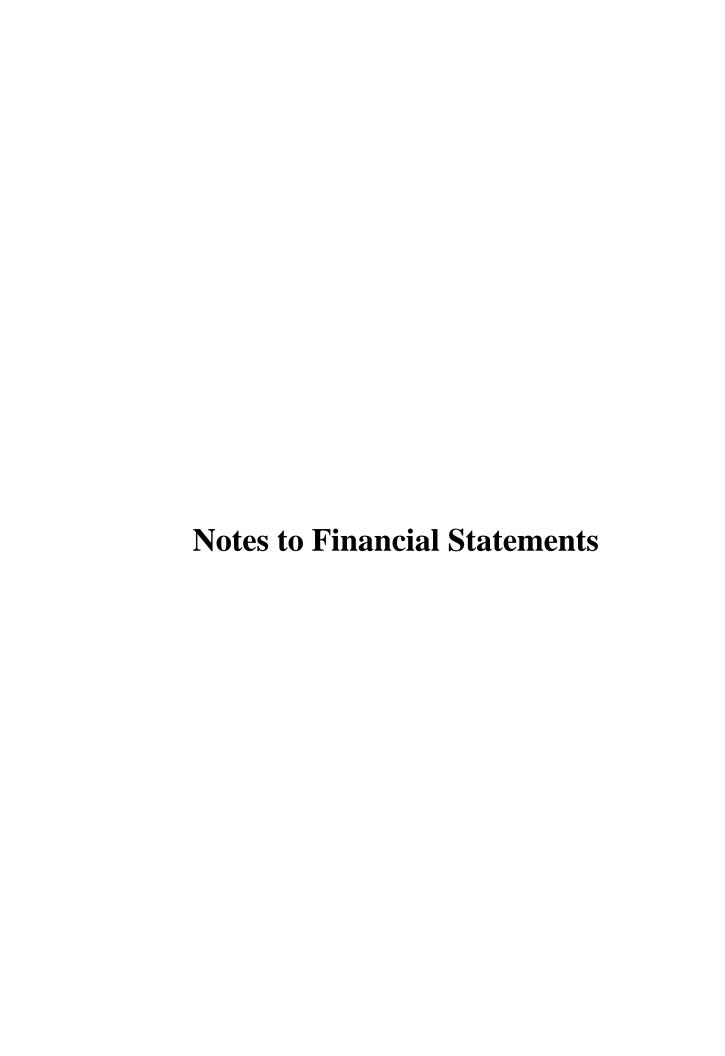
	2015	2014
PROGRAM EXPENSES		
EDUCATION		
Materials and supplies	\$975,587	\$825,837
Professional services		252,007
Payments to surburban schools	1,762,042	2,996,857
Payments to City of Oklahoma City, City and Schools Sales Tax Fund		239,879
Other services and charges		, -
Assets donated to public schools	105,466,745	79,945,415
Total program expenses		84,259,995
PROGRAM REVENUES OPERATING GRANTS AND CONTRIBUTIONS		
Payments from City of Oklahoma City, City and Schools Sales Tax Fund	-	100,000
Restricted investment income	10,030	67,448
Total operating grants and contributions	10,030	167,448
CAPITAL GRANTS AND CONTRIBUTIONS		
Capital payments from the Oklahoma City Economic Development Trust		1,500,000
Other capital grants and contributions		98,355
Total capital grants and contributions	-	1,598,355
Total program revenues	10,030	1,765,803
Changes in net position	(108,477,452)	(82,494,192)
Net position-beginning	219,847,430	302,341,622
Net position-ending	\$111,369,978	\$219,847,430

A CICENTEC	<u>2015</u>	<u>2014</u>
ASSETS	Φ15 0 C2 5 2 5	Φ <b>2</b> 0 <b>2</b> 00 <b>12</b> 0
Non-pooled cash		\$29,289,138
Investments	.,,	207,865
Interest receivable		5
Receivable from City of Oklahoma City, General Fund		98,355
Intergovernmental receivable and advance funding		1,392,712
Total assets	<u>\$17,885,281</u>	\$30,988,075
TOTAL LIABILITIES, DEFERRED INFLOWS OF RESOURCES,		
AND FUND BALANCES		
<u>LIABILITIES</u>		
Accounts payable		\$5,104,143
Payable to City of Oklahoma City, General Fund	53,364	68,213
Total liabilities	- 1,188,481	5,172,356
DEFERRED INFLOWS OF RESOURCES	48,609	63,420
<u>DEFERRED INFLOWS OF RESOURCES</u>	48,609	63,420
FUND BALANCES		63,420
		<b>63,420</b> 1,329,292
FUND BALANCES	- 2,523,409	
FUND BALANCES Non-spendable	- 2,523,409 - 14,124,782	1,329,292
FUND BALANCES  Non-spendable Restricted	- 2,523,409 - 14,124,782	1,329,292 24,423,007
FUND BALANCES  Non-spendable  Restricted  Total fund balances	2,523,409 - 14,124,782 - 16,648,191	1,329,292 24,423,007
FUND BALANCES  Non-spendable  Restricted  Total fund balances  Total liabilities, deferred inflows of resources,	2,523,409 - 14,124,782 - 16,648,191	1,329,292 24,423,007 25,752,299
FUND BALANCES  Non-spendable  Restricted  Total fund balances  Total liabilities, deferred inflows of resources,	2,523,409 - 14,124,782 - 16,648,191	1,329,292 24,423,007 25,752,299
FUND BALANCES  Non-spendable	2,523,409 - 14,124,782 - 16,648,191	1,329,292 24,423,007 25,752,299
FUND BALANCES  Non-spendable	2,523,409 - 14,124,782 - 16,648,191 - \$17,885,281	1,329,292 24,423,007 25,752,299
FUND BALANCES  Non-spendable	2,523,409 - 14,124,782 - 16,648,191 - \$17,885,281	1,329,292 24,423,007 25,752,299 <b>\$30,988,075</b> \$25,752,299
FUND BALANCES  Non-spendable Restricted Total fund balances  Total liabilities, deferred inflows of resources, fund balances	2,523,409 - 14,124,782 - 16,648,191 - \$17,885,281 - \$16,648,191 - 3,395,841	1,329,292 24,423,007 25,752,299 <b>\$30,988,075</b> \$25,752,299 73,936,346
FUND BALANCES  Non-spendable	2,523,409 - 14,124,782 - 16,648,191 - \$17,885,281 - \$16,648,191 - 3,395,841 - 48,609	1,329,292 24,423,007 25,752,299 \$30,988,075 \$25,752,299 73,936,346 63,420
FUND BALANCES  Non-spendable	2,523,409 14,124,782 16,648,191 - \$17,885,281 - \$16,648,191 3,395,841 48,609 91,277,337	1,329,292 24,423,007 25,752,299 <b>\$30,988,075</b> \$25,752,299 73,936,346

# STATEMENTS OF REVENUES, EXPENDITURES, AND CHANGES IN FUND BALANCES For the Years Ended June 30,

	<u>2015</u>	<u>2014</u>
REVENUES		
Investment income	\$10,030	\$83,239
Payments from City of Oklahoma City, City and Schools Sales Tax Fund	-	100,000
Capital revenue	-	98,355
Capital payments from the Oklahoma City Economic Development Trust		1,500,000
Total revenues	10,030	1,781,594
EXPENDITURES		
CURRENT:		
Materials and supplies	975,587	825,837
Professional services	116,298	252,007
Payments to City of Oklahoma City, City and Schools Sales Tax Fund	148,511	239,879
Payments to surburban schools	1,747,231	3,060,290
Other services and charges	18,299	· · ·
Capital outlay	6,108,212	29,750,630
Total expenditures	9,114,138	34,128,643
- -		<u> </u>
Net change in fund balances	(9,104,108)	(32,347,049)
Fund balances, beginning	25,752,299	58,099,348
Fund balances, ending	\$16,648,191	\$25,752,299
RECONCILIATION OF STATEMENTS OF REVENUES, EXPENDITURES,		
AND CHANGES IN FUND BALANCES TO STATEMENTS OF ACTIVITIES	(0.40.400)	(444 444 646)
Net change in fund balances	(\$9,104,108)	(\$32,347,049)
Capital outlay	6,108,212	29,750,630
Assets donated to public schools	(105,466,745)	(79,945,415)
Recognition of earned but unavailable revenue	(14,811)	47,642
Change in net deficit	(\$108,477,452)	(\$82,494,192)

This Page Intentionally Left Blank



#### I. SUMMARY OF SIGNIFICANT ACCOUNTING POLICIES

#### I. A. INTRODUCTION

The accounting and reporting framework and the more significant accounting principles and practices are discussed in subsequent sections of this note. The remainder of notes is organized to provide explanations, including required disclosures, of the Oklahoma City Metropolitan Area Public Schools Trust (Trust) financial activities. Reclassifications have been made to the 2014 balance sheet classification of fund balance from non-spendable to restricted for intergovernmental advance funding.

#### I. B. BASIS OF PRESENTATION

#### I. B. 1. REPORTING ENTITY AND RELATIONSHIP TO THE CITY OF OKLAHOMA CITY (CITY)

The Trust was created as a public trust pursuant to Title 60 of the Oklahoma Statutes, Section 176, et seq. on August 14, 2001, with the City named as the beneficiary. The purpose of the Trust is to provide for the improvement of public schools or public school facilities located within the corporate limits of the City. City employees manage Trust assets. The Trust received sales taxes designated for education collected by the City and passed to the Trust.

City Council appoints the seven Trustees, three of whom are nominated by the Oklahoma City Independent School District Board of Education. The Trust does not have the power to levy taxes. The City has no obligation for debt issued by the Trust.

#### Method of Reporting in the City's Comprehensive Annual Financial Report (CAFR)

The Trust is presented as a component unit of the City because the City appoints the voting majority of the Board of Trustees (Board) and the Trust is fiscally dependent on the City. The Trust's net position represents unspent receipts from the City for sales tax collections. The Trust is discretely presented because the majority of the Board is not the same as the voting majority of the City Council.

The Trust is a component unit of the City and is included in the City's financial reporting entity. The financial activity of the Trust is discretely presented in the City's CAFR. A copy of the City's CAFR may be obtained from the City's Accounting Services Division at 100 N. Walker, Suite 300, Oklahoma City, Oklahoma 73102.

#### Trust Administration

The Trust has no employees. Trust activities are performed by City employees. The Trust does not reimburse the City for the cost of these services.

#### I. B. 2. BASIC FINANCIAL STATEMENTS

The basic financial statements include the statement of net position, the statement of activities, balance sheet, and statement of revenues, expenditures, and changes in fund balances. These statements report financial information for the Trust as a whole.

#### Trust-wide Financial Statements

The statement of net position reports both short and long-term assets and liabilities specifically including capital assets acquired or constructed by the Trust that have not yet been donated to the school districts.

The statement of activities reports the expenses of the Trust's educational function.

#### **Fund Financial Statements**

The balance sheet and statement of revenues, expenditures, and changes in fund balances are also included in the basic financial statements. These statements report current assets, liabilities, and deferred outflows of resources and uses of these resources.

#### I. B. 3. MEASUREMENT FOCUS, BASIS OF ACCOUNTING, AND FINANCIAL STATEMENT PRESENTATION

#### Trust-wide Financial Statements

The financial statements of the Trust are prepared in accordance with accounting principles generally accepted in the United States of America (U.S. GAAP). The statement of net position and statement of activities report using the economic resources measurement focus and the accrual basis of accounting. Revenues are recorded when earned and expenses are recorded when a liability is incurred, regardless of the timing of related cash flows. Capital assets are recorded when purchased or constructed.

#### **Fund Financial Statements**

The remaining two financial statements report using the current financial resources measurement focus and the modified accrual basis of accounting. Revenues are recognized when they are both measurable and available. Available means collectible within the current period or soon enough thereafter to pay current liabilities. The Trust considers revenues to be available if they are collected within 60 days of the end of the fiscal year. Expenditures are recorded when the related liability is incurred.

#### I. C. BUDGET LAW AND PRACTICE

Oklahoma Statutes require the submission of financial information for public trusts. However, legal budgetary control levels are not specified. Accordingly, the Trust's budget is submitted to its governing body for approval. Appropriations are recorded and available for encumbrance or expenditure as revenue is received in cash. Budgetary control is exercised on a project-length basis. Therefore, appropriations are carried forward each year until projects are completed. Management's policy prohibits expenditures to exceed appropriations at the detail, line-item level.

# I. D. POLICIES RELATED TO ASSETS, DEFERRED OUTFLOWS OF RESOURCES, LIABILITIES, DEFERRED INFLOWS OF RESOURCES, AND FUND EQUITY

#### I. D. 1. CASH AND INVESTMENTS

The Trust participates in the investment policy approved by the City Council. The Trust's governing board formally adopted the updated City's deposit and investment policy in November 2012.

Investments are reported at fair value, which is determined using selected bases. Securities traded on a national or international exchange are valued at the last reported sales price at current exchange rates. Cash equivalents are reported with investments. Cash deposits are reported at carrying amount, which approximates fair value.

#### I. D. 2. OTHER NON-CURRENT ASSETS

Public schools completed by the Trust and awaiting transfer to the public school system by approval of the Board are reclassified to other non-current assets and recognized as an expenditure when the donation to the public schools is made.

Assets are recorded as other non-current assets when a project is accepted by the Board and remain until the project is legally transferred to the public school system. This legal transfer occurs when the Board is satisfied that the contractor will not be required to perform any additional work on the project under the project performance bond which is in place for two years after the project is initially accepted. No depreciation expense is recorded by the Trust on these completed projects because the projects are being used by the public school system and not the Trust.

#### I. D. 3. CAPITAL ASSETS AND DEPRECIATION

The Trust capitalizes assets as purchases and construction outlays occur. The Trust's capital assets are entirely comprised of construction in progress and are not depreciable. It is the intent of the Trust to transfer ownership of constructed assets to the public schools. As capital projects are completed the assets are reclassified to other non-current assets. The assets are donated to the public schools and are reported as education expense in the statement of activities. These assets are not depreciating while held in the Trust.

#### I. D. 4. DEFERRED INFLOWS OF RESOURCES

In addition to liabilities, the statement of net position and balance sheet will sometimes report a separate section for deferred inflows of resources. This separate financial statement represents an acquisition of net position that applies to a future or future periods and will not be recognized as revenue until that time. The Trust has only one type of item, which arises under a modified accrual basis of accounting, that qualifies for reporting in this category. Accordingly, unavailable revenue is reported only in the governmental funds balance sheet. Unavailable revenues are reported from investment income. These amounts are deferred and recognized as revenue in the period the amounts become available.

#### I. D. 5. FUND EQUITY

#### Fund Balance

#### Non-Spendable Fund Balance

Fund balance reported as non-spendable includes amounts that cannot be spent because it is not in spendable form or is not expected to be converted to cash including inventories, prepaid expenses and non-current receivables and advances.

#### **Restricted Fund Balance**

Restricted fund balance includes amounts that are constrained for specific purposes which are externally imposed by providers, such as creditors or amounts constrained due to constitutional provisions or enabling legislation including City ordinances approved by a vote of the Citizens.

#### **Committed Fund Balance**

Committed fund balance includes amounts that are constrained for specific purposes that are internally imposed by a vote of the Board of Trustees. Commitments of fund balance do not lapse at year-end.

#### **Assigned Fund Balance**

Assigned fund balance includes amounts that are intended to be used for specific purposes that are neither considered restricted or committed. Fund Balance may be assigned by formal action of the City Finance Director.

#### **Unassigned Fund Balance**

Unassigned fund balance includes positive fund balance within the General Fund which has not been classified within the above mentioned categories and negative fund balances in other governmental funds.

#### **Fund Balance Usage**

The Trust uses restricted amounts when both restricted and unrestricted fund balance is available unless there are legal documents or contracts that prohibit doing this, such as grant agreements requiring dollar for dollar spending. Additionally, the Trust uses committed, then assigned, and lastly unassigned amounts of unrestricted fund balance when expenditures are made.

#### Net Position

Net position invested in capital assets, net of related debt and legally restricted amounts are separated from unrestricted Net position.

#### **Net Investments in Capital Assets**

The amount reported is calculated as total capital assets less accumulated depreciation and outstanding debt used to purchase the assets net of unspent portions. Unspent portions of debt, along with any amounts used to fund debt reserves, are included with restricted net position.

#### **Restricted Net Position**

Amounts reported as restricted for education includes resources held for donation to public schools. Restricted amounts held to pay bond interest are reduced by accrued interest payable. Net position restricted for capital projects include unspent debt proceeds legally restricted for capital outlays. Restricted net position also includes purpose restrictions from enabling legislation and other external sources.

#### I. D. 6. USE OF ESTIMATES

The preparation of financial statements in conformity with U.S. GAAP requires management to make estimates and assumptions that affect certain reported amounts and disclosures; accordingly, actual results could differ from those estimates.

#### I. D. 7. RISK FINANCING

The Trust's risk management activities are recorded in the City Risk Management Fund and the Oklahoma City Municipal Facilities Authority (OCMFA) Services Fund. The purpose of these funds is to administer property and liability insurance programs of the City, in which the Trust participates. These funds account for the risk financing activities of the Trust and constitute a transfer of risk from the Trust.

The Trust has no costs or liabilities related to risk management activities. Costs and liabilities for commercial insurance, stop-loss insurance, and claims paid are recorded in the City Risk Management Fund and the OCMFA Services Fund.

#### I. E. MAJOR REVENUES

The Trust's primary source of revenue was payments from the City. Sales tax was collected by the City and paid to the Trust on a monthly basis. The sales tax dedicated to the purposes of this Trust expired December 31, 2008. On December 22, 2009, the City Council resolved to keep residual tax revenues in the City for administrative charges. After that time collections did not accrue to the Trust, however, the Trust will continue in existence until all funds are expended.

#### I. F. TAX STATUS

The Trust is exempt from Federal and state income taxes under Section 115 of the Internal Revenue Code for any trade or business related to the Trust's tax-exempt purpose or function.

#### I. G. RETAINAGES

It is the policy of the Trust to retain a percentage of construction contracts until a completed project has been accepted by the Trustees. Contractors may request to opt out of this retainage by providing a certificate of deposit with the City. The City holds the certificate of deposit and the Trust retains the risk of incurring costs related to a contractor's failure to perform. However, in the event of non-performance, the City calls the certificate and pays to the Trust to cover any costs incurred. The Trust does not record the effect of the City holding the certificates of deposit.

#### II. ASSETS

#### II. A. DEPOSITS AND INVESTMENTS

#### **Deposits**

Custodial credit risk for deposits is the risk that in the event of a bank failure, the Trust's deposits may not be returned or the Trust will not be able to recover collateral securities in the possession of an outside party. The Trust's policy requires deposits to be 110 percent secured by collateral valued at market less the amount of the Federal depository insurance. Deposited funds may be invested in certificates of deposit in institutions with an established record of fiscal health, as determined by the bank's institutional rating provided by commercially available bank rating services or on performance evaluations conducted pursuant to the Federal Community Reinvestment Act, 12 United States Code, Section 2901. Collateral agreements must be approved prior to deposit of funds as provided by law. The City Council approves and designates a list of authorized depository institutions based on evaluation by the City Treasurer of the institutions' financial strength in accordance with the investment policy.

At June 30, 2015 and 2014, the Trust's cash is collateralized with securities held by the pledging financial institution in the name of the Trust or the City, less Federal depository insurance.

#### **Investments**

The Trust invests in various investment securities. Investment securities are exposed to various risks such as interest rate risk and credit risk. Due to the level of risk associated with certain investment securities, it is at least reasonably possible that changes in the values of investment securities will occur in the near term and that such changes could materially affect the Trust's financial position. Subsequent to year-end, the Trust's investment portfolio has incurred a decline in fair value, consistent with the general decline in financial markets. However, because the values of individual investments fluctuate with market conditions, the amount of losses that will be recognized in subsequent periods, if any, cannot be determined.

		June 30, 2015			
	Fair Value/ Carrying Amount	<u>Cost</u>	Ratings (1)	Weighted Average  Months to  Maturity (2)	
Money market funds	<u>\$49,738</u>	<u>\$49,738</u>	AAA/Aaa	1.77 (continued)	

#### Investments (continued)

		June 3	30, 2014	
				Weighted Average
	Fair Value/			Months to
	Carrying Amount	Cost	Ratings (1)	Maturity (2)
Money market funds	<u>\$207,865</u>	<u>\$207,865</u>	AAA/Aaa	1.80

- (1) Ratings are provided where applicable to indicate associated Credit Risk.
- (2) Interest Rate Risk is estimated using weighted average months to maturity.

#### **Investment Policy**

The Trust's investment policy is maintained by the City Treasurer. Credit risk is the risk that an issuer or other counterparty to an investment will not fulfill its obligations. Trust funds may be invested in: (1) direct obligations of the U.S. government, its agencies or instrumentalities to the payment of which the full faith and credit of the U.S. government is pledged, or obligations to the payment of which the full faith and credit of the State of Oklahoma is pledged; (2) Federal agency or U.S. government-sponsored enterprise obligations, participations, or other instruments, including those insured by or fully guaranteed as principal and interest by Federal agencies or U.S. government-sponsored enterprises; (3) collateralized or insured certificates of deposit and other evidences of deposits at banks, savings and loan associations, and credit unions located in Oklahoma when secured by appropriate collateral or fully insured certificates of deposit and other evidences of deposits at banks, savings and loan associations, and credit unions located outside of Oklahoma; (4) repurchase agreements that have underlying collateral of direct obligations or obligations of the U.S. government, its agencies, and instrumentalities; (5) money market funds regulated by the Securities and Exchange Commission which consist of authorized domestic securities with restrictions as specified in state law; (6) savings accounts or certificates of savings and loan associations, banks, and credit unions, to the extent the accounts are fully insured by Federal depository insurance; (7) State and Local Government Series (SLGS); (8) City direct debt obligations for which an ad valorem tax may be levied or bonds issued by a public trust of which the City is a beneficiary and judgments rendered against the City by a court of record, provided it is a prudent investment; (9) prime commercial paper with a maturity date less than 180 days which represents less than 10% of the outstanding paper of an issuing corporation.

Under the policy, the Trust may not invest in reverse repurchase agreements, derivative instruments created from, whose value depends on, or is derived from, the value of one or more underlying assets or indices of asset values and/or has no call options prior to the City's desired maturity or is a variable rate instrument. Collateralization is further restricted to permitted investments shown previously as items (1) and (2).

Interest Rate Risk is the risk that changes in interest rates will adversely affect the fair value of an investment. Investments held for longer periods are subject to increased risk of adverse interest rate changes. The policy provides that to the extent practicable, investments are matched with anticipated cash flows. Investments are diversified to minimize the risk of loss resulting from over-concentration of assets in a specific maturity period, a single issuer, or an individual class of securities. Unless matched to a specific cash flow, investments are not made in securities maturing more than five years from the date of purchase. Certificates of deposit may not be purchased with maturities greater than 365 days from date of purchase.

Concentration of Credit Risk is the risk of loss attributed to the magnitude of the Trust's investment in a single issuer. Cumulatively, portfolios of the Trust may not be invested in any given financial institution in excess of 5% of such institution's total assets excluding U.S. government securities and those issued by government sponsored enterprises, SLGS, and City judgments. Additionally, no more than 5% of the total Trust portfolio may be placed with any single financial institution excluding U.S. government securities and those issued by government sponsored enterprises, savings, money market funds, SLGS, City judgments, and repurchase agreements are excluded from these restrictions.

#### Portfolio Structure (1)

**Investment Type Limitations Maturity Limitations** Percentage of Total Invested Principal Percentage of Total Invested Principal Maximum % (2) Maximum % (4) Repurchase agreements 100.0% 0-1 year 100% U.S. Treasury securities (3) 100.0 1-3 years 90 90 3-5 years Certificates of deposit 50.0 Money market funds 100.0 Savings accounts 100.0 U.S. noncallable agencies securities 100.0 U.S. Callable Agency Securities 20.0 Prime Commercial Paper 7.5 City judgments 5.0

- (1) Specifically matched cash flows are excluded.
- (2) For investments listed, there is no minimum percentage specified under the policy.
- (3) Includes SLGS
- (4) For maturities limited to 0-1 year, the minimum percentages allowed under the policy are 5-25%.

The policy also allows surplus cash, certificates of deposit, and repurchase agreements to be collateralized with securities with longer maturities if such maturity does not exceed ten years.

#### **Securities Held by Others**

For investments, custodial credit risk is the risk that, in the event of the failure of the counterparty, the Trust will not be able to recover the value of its investments or collateral securities in the possession of an outside party. Policy provides that investment collateral is held by a third party custodian with whom the Trust has a current custodial agreement in the City's name or be held in the name of both parties by the Federal Reserve Bank servicing Oklahoma. The Trust's investments are insured or collateralized with securities held by the Trust, or its agent in the Trust's name.

#### **Compliance with State Requirements**

The Trust's investment policy is more restrictive than the requirements of Oklahoma law found in Title 60 of the Oklahoma Statutes and the standards of the Oklahoma Uniform Prudent Investor Act. These statutes restrict public trust investing to the Prudent Investor Rule defined by Title 60 Oklahoma Statutes to consider the purposes, terms, distribution requirements, and other circumstances of the trust and to exercise reasonable care, skill, and caution. Investment decisions must be evaluated not in isolation, but in the context of the trust portfolio as a whole and as a part of the overall investment strategy having risk and return objectives reasonably suited to the Trust.

#### II. B. INTERGOVERNMENTAL RECEIVABLES AND ADVANCE FUNDING

The Trust reported intergovernmental receivables for cost reimbursements from Oklahoma City Public Schools for shared costs related to project administration. The Trust reported \$48,609 and \$63,420 at June 30, 2015 and 2014, respectively.

The Trust reported intergovernmental advance funding related to amounts granted to suburban school districts that have not been expended by the suburban schools of \$2,523,409 and \$1,329,292 as of June 30, 2015 and 2014, respectively.

#### II. C. CAPITAL ASSETS

#### Changes in Capital Assets

	2015		2014
	Construction in Progress		Construction in Progress
Capital Assets		Capital Assets	
Balance, June 30, 2014	\$73,936,346	Balance, June 30, 2013	\$102,971,951
Increases	6,108,212	Increases	29,750,632
Decreases	<u>(76,648,717)</u>	Decreases	(58,786,237)
Balance, June 30, 2015	<u>\$3,395,841</u>	Balance, June 30, 2014	<u>\$73,936,346</u>

#### II. D. OTHER ASSETS

#### Completed Projects Not Yet Donated to Public Schools

The Trust reported \$91,277,337 and \$120,095,365 as of June 30, 2015 and 2014, respectively, related to completed public school projects that have not been formally donated to the public schools.

	<u>2015</u>		<u>2014</u>
Balance, June 30, 2014	\$120,095,365	Balance, June 30, 2013	\$141,254,543
Completed projects	76,648,717	Completed projects	58,786,237
Assets donated	(105,466,745)	Assets donated	(79,945,415)
Balance, June 30, 2015	<u>\$91,277,337</u>	Balance, June 30, 2014	<b>\$120,095,365</b>

#### III. LIABILITIES AND DEFERRED INFLOWS OF RESOURCES

#### Deferred Inflows of Resources - Unavailable Revenues

Unavailable revenues are reported in governmental funds and represent revenue received more than 60 days following year-end (unavailable to pay liabilities of the current period). Unavailable revenue received after 60 days is fully recognized as revenue in the government-wide statements. At June 30, 2015 and 2014, the Trust reported \$48,609 and \$63,420, respectively, as unavailable for amounts receivable from Oklahoma City Public Schools.

#### IV. FUND EQUITY

#### IV. A. FUND BALANCE

#### Non-Spendable

	<u>2015</u>	<u>2014</u>
Intergovernmental advance funding	<u>\$2,523,409</u>	<u>\$1,329,292</u>

#### Restricted

	<u>2015</u>	<u>2014</u>
Restricted for capital projects	<u>\$14,124,782</u>	<u>\$24,423,007</u>

Encumbrances of \$3,660,329 and \$6,722,602 at June 30, 2015 and 2014, respectively, are reported with restricted fund balance.

#### IV. B. NET POSITION

#### Net Investment in Capital Assets

	Capital assets, net Retainages and capital related accounts payable	2015 \$3,395,841 (669,117) \$2,726,724	2014 \$73,936,346 (5,201,146) \$68,735,200
Restricted			
		<u>2015</u>	<u>2014</u>
	Restricted for capital projects	\$17,365,917	\$31,016,868
	Restricted for education	91,277,337	120,095,362
		<u>\$108,643,254</u>	<u>\$151,112,230</u>

#### V. INTERFUND TRANSACTIONS

#### V. A. INTERFUND BALANCES

Outstanding balances in which the City is a party are captioned as receivables/payables from primary government.

	<u>Purpose</u>	<u>2015</u>	<u>2014</u>
Receivable from Primary Government			
City General Fund	Deposit on behalf of the Trust	<u>\$ -</u>	<u>\$98,355</u>
Payable to Primary Government			
City General Fund	Reimbursement for capital administration costs	<u>\$53,364</u>	<u>\$68,213</u>
V. B. INTERFUND PAYMENTS TO/FROM	M THE CITY		
	<u>Purpose</u>	<u>2015</u>	<u>2014</u>
<b>Payments from Primary Government</b>			
City City and Schools Sales Tax Fund	Community outreach services	<u>\$ -</u>	<u>\$100,000</u>
Payments from Component Units			

#### **Payments to Primary Government**

City City and Schools Sales Tax Fund

Postage, banking services,

and information technology charges \$148,511 \$239,879

\$1,500,000

#### VI. CONSTRUCTION COMMITMENTS

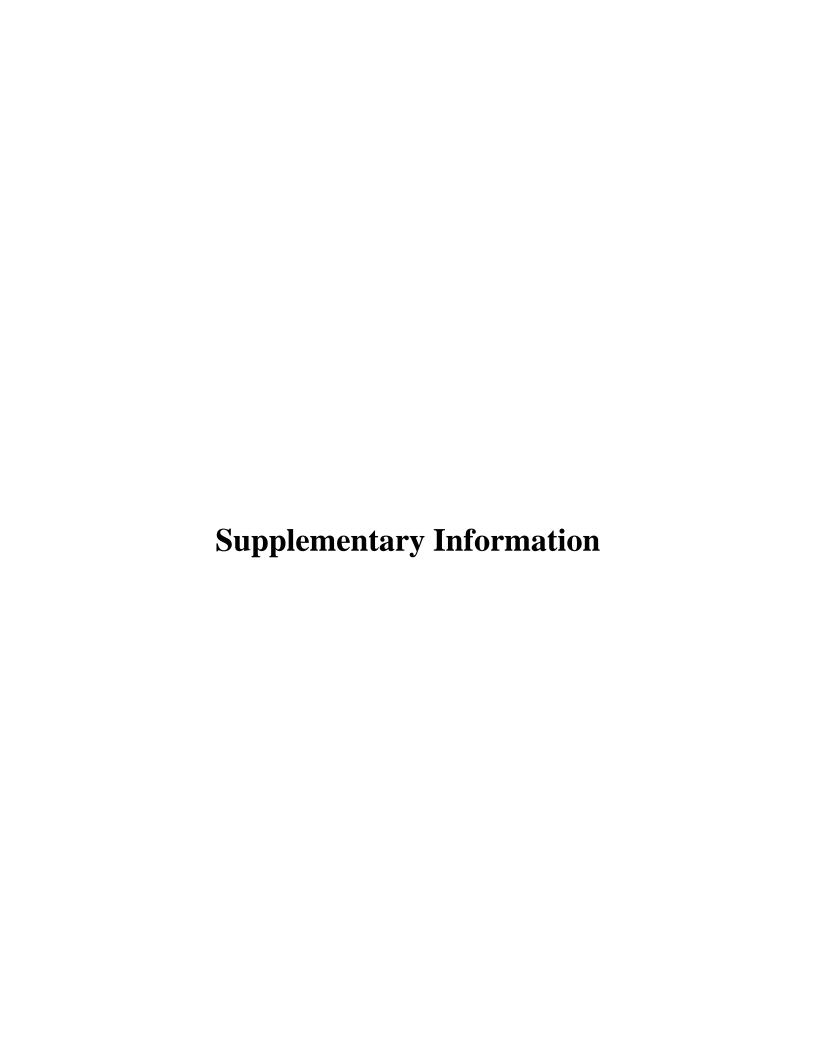
Oklahoma City Economic Development Trust

At June 30, 2015 and 2014, the Trust has outstanding construction commitments under contracts of \$2,173,132 and \$3,850,237, respectively.

Construction of John W. Rex

Charter School

This Page Intentionally Left Blank



#### SCHEDULE OF REVENUES, EXPENDITURES, ENCUMBRANCES, AND CHANGES IN FUND BALANCE BUDGET AND ACTUAL (NON-GAAP BUDGETARY BASIS) Inception to June 30, 2015

# OKLAHOMA CITY METROPOLITAN AREA PUBLIC SCHOOLS TRUST

	Original		Revised			Total	
	Budget	Revisions	Budget (1)	Expenditures	Encumbrances	Actual	Variance
REVENUES							
PAYMENTS FROM CITY OF OKLAHOMA CITY							
Oklahoma City Public School District	\$349,787,876	\$ -	\$349,787,876			\$349,787,876	\$ -
Suburban Public School Districts	149,896,943	-	149,896,943			149,915,252	18,309
Trust Administration	1,081,708	-	1,081,708			1,085,291	3,583
Total payments from City of Oklahoma City	500,766,527	-	500,766,527			500,788,419	21,892
INVESTMENT INCOME							
Oklahoma City Public School District	48,448,743	-	48,448,743			49,428,149	979,406
Suburban Public School Districts	4,932,553	-	4,932,553			5,222,640	290,087
Trust Administration		-	-			(6,526)	(6,526
Total investment income	53,381,296	-	53,381,296			54,644,263	1,262,967
Educare	579,673	-	579,673			579,673	-
Wilson Arts	735,477	-	735,477			735,477	-
GRANT REVENUE							
Oklahoma City Public School District		-	-			1,972,350	1,972,350
OTHER REVENUE							
Oklahoma City Public School District	2,627,591	-	2,627,591			8,891,439	6,263,848
Suburban Public School Districts	10,235,910	-	10,235,910			11,256,575	1,020,665
Trust Administration	100	-	100			100	-
Total other revenue	12,863,601	-	12,863,601			20,148,114	7,284,513
Total revenues	568,326,574	-	568,326,574			578,868,296	10,541,722
EXPENDITURES AND ENCUMBRANCES							
EDUCATION							
Oklahoma City Public School District:							
Other services and charges	1,877,053	_	1,877,053	\$1,876,538	\$ -	1,876,538	515
Supplies		_	25,874,649	24,401,555	1,437,075	25,838,630	36,019
Capital outlay		-	374,504,458	372,277,742	2,173,778	374,451,520	52,938
Suburban Public School Districts:	, ,						
Other services and charges	164,863,579	-	164,863,579	164,863,579	_	164,863,579	-
Trust Administration:	,,,,,,,,,						
Other services and charges	1,185,280	-	1,185,280	1,077,390	49,476	1,126,866	58,414
		_	21,555	21,555	-	21,555	· -
_	21.555						
Capital outlay		_	568.326.574	204.218.329	3,660,329	568.178.688	147,886
_	568,326,574	-	568,326,574 568,326,574	\$564,518,359 \$564,518,359	3,660,329 \$3,660,329	568,178,688 568,178,688	147,886 <b>147,886</b>

<sup>(1)</sup> Budgeted revenues and expenditures represent amounts budgeted for committed projects and for future projects. Sales tax revenues ended December 31, 2008. Therefore, additional revenues will not be budgeted from this source.

This Page Intentionally Left Blank



# Independent Auditor's Report on Internal Control over Financial Reporting and on Compliance and Other Matters Based on an Audit of the Financial Statements Performed in

Accordance with Government Auditing Standards

Board of Trustees Oklahoma City Metropolitan Area Public Schools Trust Oklahoma City, Oklahoma

We have audited, in accordance with auditing standards generally accepted in the United States of America and the standards applicable to financial audits contained in *Government Auditing Standards*, issued by the Comptroller General of the United States, the financial statements of the governmental activities and the major fund of the Oklahoma City Metropolitan Area Public Schools Trust (the Trust), a discrete component unit of the City of Oklahoma City, Oklahoma (the City), as of and for the year ended June 30, 2015, and the related notes to the financial statements, which collectively comprise the Trust's basic financial statements, and have issued our report thereon dated December 4, 2015.

#### Internal Control over Financial Reporting

Management of the Trust is responsible for establishing and maintaining effective internal control over financial reporting (internal control). In planning and performing our audit, we considered the Trust's internal control to determine the audit procedures that are appropriate in the circumstances for the purpose of expressing our opinions on the financial statements, but not for the purpose of expressing an opinion on the effectiveness of the Trust's internal control. Accordingly, we do not express an opinion on the effectiveness of the Trust's internal control.

A deficiency in internal control exists when the design or operation of a control does not allow management or employees, in the normal course of performing their assigned functions, to prevent or detect and correct misstatements on a timely basis. A material weakness is a deficiency, or a combination of deficiencies, in internal control such that there is a reasonable possibility that a material misstatement of the Trust's financial statements will not be prevented or detected and corrected on a timely basis. A significant deficiency is a deficiency, or a combination of deficiencies, in internal control that is less severe than a material weakness, yet important enough to merit attention by those charged with governance.

Our consideration of internal control was for the limited purpose described in the first paragraph of this section and was not designed to identify all deficiencies in internal control that might be material weaknesses or significant deficiencies. Given these limitations, during our audit we did not identify any deficiencies in internal control that we consider to be material weaknesses. However, material weaknesses may exist that have not been identified.



Board of Trustees Oklahoma City Metropolitan Area Public Schools Trust

#### **Compliance and Other Matters**

As part of obtaining reasonable assurance about whether the Trust's financial statements are free of material misstatement, we performed tests of its compliance with certain provisions of laws, regulations, contracts and grant agreements, noncompliance with which could have a direct and material effect on the determination of financial statement amounts. However, providing an opinion on compliance with those provisions was not an objective of our audit and, accordingly, we do not express such an opinion. The results of our tests disclosed no instances of noncompliance or other matters that are required to be reported under *Government Auditing Standards*.

The Independent Auditor's Report on Internal Control over Financial Reporting and on Compliance and Other Matters Based on an Audit of the Financial Statements Performed in Accordance with *Government Auditing Standards* of the City should be read in conjunction with this report.

#### Purpose of This Report

The purpose of this report is solely to describe the scope of our testing of internal control and compliance and the results of that testing, and not to provide an opinion on the effectiveness of the Trust's internal control or on compliance. This report is an integral part of an audit performed in accordance with *Government Auditing Standards* in considering the Trust's internal control and compliance. Accordingly, this communication is not suitable for any other purpose.

Oklahoma City, Oklahoma December 4, 2015

BKD,LLP

30