

Oklahoma City Water Utilities Trust

A discrete component unit of The City of Oklahoma City, Oklahoma Annual Financial Report | for the Fiscal Year ended June 30, 2020

OKLAHOMA CITY WATER UTILITIES TRUST

Consolidated Operations of the Oklahoma City Water Utilities Trust, A Discrete Component Unit of Oklahoma City, Oklahoma, And McGee Creek Authority of Farris, Oklahoma, A Blended Component Unit Enterprise Fund of the Oklahoma City Water Utilities Trust

Board of Trustees

Carl Edwards, Chairman, Independent Trustee

David Greenwell, Vice-Chairman, Council Trustee Jessica Martinez-Brooks, Independent Trustee David Holt, Mayor, Trustee Mark Stonecipher, Surrogate Trustee Craig Freeman, City Manager, Trustee Laura A. Johnson, Surrogate Trustee

Management

Chris Browning, General Manager

Annual Financial Report for the Fiscal Year Ended June 30, 2020

Prepared by The Oklahoma City Finance Department, Accounting Services Division Angela Pierce, CPA, Assistant Finance Director/Controller

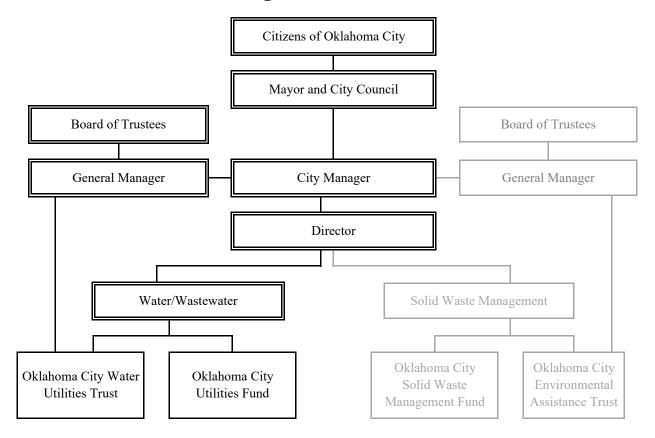
OKLAHOMA CITY WATER UTILITIES TRUST

TABLE OF CONTENTS

For the Fiscal Years Ended June 30, 2020 and 2019

	PAGE
Oklahoma City Utilities Department Organizational Chart	ii
Introductory:	
Transmittal Letter	1
Financial:	
Independent Auditor's Report on Financial Statements and Supplementary Information	3
Management's Discussion and Analysis	5
Basic Financial Statements:	
Statements of Net Position	14
Statements of Revenues, Expenses, and Changes in Net Position	15
Statements of Cash Flows	16
Notes to Financial Statements	19
Independent Auditor's Report on Internal Control Over Financial Reporting and on Compliance and Other Matters Based on an Audit of the Financial Statements Performed in Accordance with <i>Government Auditing Standards</i>	48

Oklahoma City Water Utilities Trust Organization Chart



Introductory Section



November 20, 2020

The Board of Trustees Oklahoma City Water Utilities Trust

The Oklahoma City Water Utilities Trust (Consolidated Trust) annual financial report (annual report) provides a comprehensive overview of the Consolidated Trust financial position and the results of operations during the fiscal years ended June 30, 2020 and 2019. It complies with reporting requirements specified by Oklahoma State Statutes. The Oklahoma City Finance Department, Accounting Services Division, prepared this report in compliance with accounting principles generally accepted in the United States of America (U.S. GAAP). It is fairly stated in all material respects. Responsibility for the accuracy of the reported information and the completeness and fairness of the presentation, including disclosures, rests with the Consolidated Trust's management.

The Consolidated Trust's annual report includes the report of independent auditors, management's discussion and analysis (MD&A), financial statements, and related notes. Management's narrative on the financial activities of the Consolidated Trust for the fiscal years ended June 30, 2020 and 2019, is in the MD&A section of this report, immediately following the independent auditor's report on financial statements and required supplementary information. The Consolidated Trust's reporting entity is comprised of financial and operating activities conducted within the legal framework of the Consolidated Trust. The Consolidated Trust is a discretely presented component unit of the City of Oklahoma City (City) and, as such, is included within the City's Comprehensive Annual Financial Report (CAFR).

The Consolidated Trust includes the blended operations of the Oklahoma City Water Utilities Trust (OCWUT) and McGee Creek Authority (MCA).

OCWUT was created on April 17, 1990, by renaming and replacing the Oklahoma City Municipal Improvement Authority (OCMIA) that had been established on August 1, 1960. The City operated the water system and separately operated the sewer system as City departments prior to signing lease agreements with the OCMIA. The water system was leased from the City by the OCMIA on August 1, 1960. The sewer system was leased from the City on July 1, 1986. Both leases were modified on April 17, 1990, to be leases of the water and sewer system by OCWUT. OCWUT is an enterprise fund and does not receive tax funding.

The purpose of OCWUT is to operate and maintain the City water and wastewater utility system and to provide financing, through loans and the issuance of revenue bonds or other debt instruments, for the construction and acquisition of water and wastewater facilities and other general improvements to and for the repair, replacement, and extension of the water and wastewater system serving the City. The provisions of the trust indenture, as amended, provide that OCWUT will lease or otherwise manage the related water and wastewater system. OCWUT will receive all revenues generated from the water and wastewater system to pay the debt service requirements on the revenue bonds or other debt instruments issued by OCWUT, plus costs and expenses incidental to operations and maintenance. The City is the sole beneficiary of OCWUT. The City Manager, the Mayor, one Council person, and two citizens of the City who are appointed by the City Council serve as trustees of OCWUT.

MCA was established on August 1, 1977, to develop, operate and maintain the McGee Creek Reservoir (Reservoir) and to provide a municipal and industrial water supply for participants of MCA (Participants) in central and southern Oklahoma, including OCWUT, the City of Oklahoma City (City), the City of Atoka, Atoka County, and the Southern Oklahoma Development Trust. MCA is a blended component of OCWUT because OCWUT is expected to fund the debt of MCA due to an agreement of support (OCWUT Agreement) between OCWUT and MCA dated October 11, 1979. The OCWUT Agreement details OCWUT's pledge of water utility revenues, not otherwise pledged or required by OCWUT.

The coronavirus pandemic has cast a large shadow over the economic outlook for Oklahoma City and the country as a whole. The economic contraction in the U.S. was unprecedented as local, state and federal leaders worked through impacts of the contraction caused by the measures designed to suppress the transmission of coronavirus.

Dr. Russel Evans, Executive Director of the Steven C. Agee Economic Research & Policy Institute of Oklahoma City University, provided his economic forecast to the City Council during the annual budget workshop in February 2020, but that forecast seems like ancient history with all that has transpired since. In a recent update, Dr. Evans estimated that US Gross Domestic Product (GDP) growth over the next couple of years is expected to be stronger than in recent years. However, he projects the US economy will not fully recover the losses incurred in the first half of calendar year 2020 until 2022.

Going forward, Oklahoma City has a number of factors in its favor when the threat of coronavirus is lifted. The cost of living and the cost of doing business are consistently rated among the best in the country. In addition, low commuting times, convenient airline travel, and excellent entertainment and sports opportunities make Oklahoma City a great place for businesses and residents. Oklahoma City has dedicated a significant portion of the CARES Act funds the City received to supporting small businesses and even carved out a portion for live performance venues in an effort to support local businesses and continued quality of life.

Oklahoma City is being recognized more and more as a great place to work, live and visit. As evidence, the Oklahoma City metropolitan area became the 25th largest metro area in the United States this year. Zillow ranked Oklahoma City No. 1 out of 42 large metro areas nationwide for tech companies and start-ups to expand. The study focused on these five factors: housing affordability, market "hotness," demographics & labor, tech availability and livability. Oklahoma City was named to Travel+Leisure's Top 50 Destinations worldwide in 2020 and was one of only seven destinations in the United States.

OCWUT specifically has not experienced significant financial or operational impacts from the coronavirus pandemic. Water and wastewater operating service charge revenues increased from \$253.4 million in fiscal year 2019 to \$278.5 million in fiscal year 2020. Service demands remained stable with water consumption increasing from 28.2 billion gallons in fiscal year 2019 to 28.7 billion gallons in fiscal year 2020.

OCWUT and MCA participate in the City's comprehensive accounting and budgetary system. Semi-annual financial statements provide OCWUT and MCA management and other interested readers with regular financial analysis. Additionally, OCWUT and MCA management maintain budgetary controls to ensure compliance with legal provisions.

By City Council resolution, public trusts of which the City is the beneficiary are encouraged to use the independent auditors competitively selected by the City. In compliance with that resolution the Consolidated Trust engaged AGH, L.C. to conduct its annual audit. The Consolidated Trust acknowledges the professional and competent services of its independent auditors.

Respectfully submitted,

Bret Weingart

Chris Browning General Manager City of Oklahoma City Utilities Department Director

City of Oklahoma City Utilities Department Assistant Director

Angela Pierce, CPA City of Oklahoma City Assistant Finance Director/Controller

Financial Section



INDEPENDENT AUDITOR'S REPORT

To the Board of Trustees **Oklahoma City Water Utilities Trust** Oklahoma City, Oklahoma

Report on the Financial Statements

We have audited the accompanying financial statements of the business-type activities and each major fund of the Oklahoma City Water Utilities Trust (Trust), a discrete component unit of The City of Oklahoma City, Oklahoma (City), as of and the years ended June 30, 2020 and 2019, and the related notes to financial statements, which collectively comprise the Trust's basic financial statements as listed in the table of contents.

Management's Responsibility for the Financial Statements

Management is responsible for the preparation and fair presentation of these financial statements in accordance with accounting principles generally accepted in the United States of America; this includes the design, implementation, and maintenance of internal control relevant to the preparation and fair presentation of financial statements that are free from material misstatement, whether due to fraud or error.

Auditor's Responsibility

Our responsibility is to express opinions on these financial statements based on our audits. We conducted our audits in accordance with auditing standards generally accepted in the United States of America and the standards applicable to financial audits contained in *Government Auditing Standards*, issued by the Comptroller General of the United States. Those standards require that we plan and perform the audit to obtain reasonable assurance about whether the financial statements are free from material misstatement.

An audit involves performing procedures to obtain audit evidence about the amounts and disclosures in the financial statements. The procedures selected depend on the auditor's judgment, including the assessment of the risks of material misstatement of the financial statements, whether due to fraud or error. In making those risk assessments, the auditor considers internal control relevant to the entity's preparation and fair presentation of the financial statements in order to design audit procedures that are appropriate in the circumstances, but not for the purpose of expressing an opinion on the effectiveness of the entity's internal control. Accordingly, we express no such opinion. An audit also includes evaluating the appropriateness of accounting policies used and the reasonableness of significant accounting estimates made by management, as well as evaluating the overall presentation of the financial statements.

We believe that the audit evidence we have obtained is sufficient and appropriate to provide a basis for our audit opinions.

Opinions

In our opinion, the financial statements referred to above present fairly, in all material respects, the respective financial position of the business-type activities and each major fund of the Trust as of June 30, 2020 and 2019, and the respective changes in its financial position and its cash flows thereof for the years then ended in accordance with accounting principles generally accepted in the United States of America.

Emphasis of Matter

As discussed in *Note I.B*, the financial statements present only the Oklahoma City Water Utilities Trust, a discrete component unit of the City, and do not purport to, and do not present fairly the financial position of the Oklahoma City Water Department as of June 30, 2020 and 2019, the changes in financial position and its cash flows for the years then ended in accordance with accounting principles generally accepted in the United States of America. Our opinions are not modified with respect to this matter.

Other Matters

Required Supplementary Information

Accounting principles generally accepted in the United States of America require the Management's Discussion and Analysis be presented to supplement the basic financial statements. Such information, although not a part of the basic financial statements, is required by the Governmental Accounting Standards Board who considers it to be an essential part of financial reporting for placing the basic financial statements in an appropriate operational, economic, or historical context. We have applied certain limited procedures to the required supplementary information in accordance with auditing standards generally accepted in the United States of America, which consisted of inquiries of management about the methods of preparing the information and comparing the information for consistency with management's responses to our inquiries, the basic financial statements, and other knowledge we obtained during our audits of the basic financial statements. We do not express an opinion or provide any assurance on the information because the limited procedures do not provide us with sufficient evidence to express an opinion or provide any assurance.

Other Information

Our audits were conducted for the purpose of forming opinions on the financial statements that collectively comprise the Trust's basic financial statements. The introductory section as listed in the table of contents is presented for purposes of additional analysis and is not a required part of the basic financial statements.

The introductory section has not been subjected to the auditing procedures applied in the audit of the basic financial statements, and accordingly, we do not express an opinion or provide any assurance on it.

Other Reporting Required by Government Auditing Standards

In accordance with *Government Auditing Standards*, we have also issued our report dated November 20, 2020 on our consideration of the Trust's internal control over financial reporting and on our tests of its compliance with certain provisions of laws, regulations, contracts, and grant agreements and other matters. The purpose of that report is solely to describe the scope of our testing of internal control over financial reporting and compliance and the results of that testing, and not to provide an opinion on the effectiveness of the Trust's internal control over financial reporting or on compliance. That report is an integral part of an audit performed in accordance with *Government Auditing Standards* in considering the Trust's internal control over financial reporting.

Allen, Gibbs & Houlik, L.C.

CERTIFIED PUBLIC ACCOUNTANTS

November 20, 2020 Wichita, KS

MANAGEMENT'S DISCUSSION AND ANALYSIS

Within this section of the Oklahoma City Water Utilities Trust (Consolidated Trust) annual financial report, the Consolidated Trust's management provides narrative discussion and analysis of the financial activities of the Consolidated Trust for the fiscal years ended June 30, 2020 and 2019. The Consolidated Trust's financial performance is discussed and analyzed within the context of the accompanying financial statements and disclosures following this section. Introductory information is available in the transmittal letter which precedes this discussion and analysis. The Consolidated Trust reports services for which customers are charged a fee. Services are provided to customers external to the Consolidated Trust consisting primarily of water and wastewater utility services provided to the public, and water storage and supply services. The Consolidated Trust is a discrete component unit of the City of Oklahoma City (City).

Financial Summary

- Consolidated Trust assets and deferred outflows of resources exceeded liabilities by \$1,116,606,011 (net position) for 2020. This compares to the previous year when assets exceeded liabilities by \$1,030,694,978.
- Total assets for the Consolidated Trust increased \$112,386,046 to \$1,981,221,540 during the fiscal year. This compares to the previous year when liabilities increased \$162,668,800 to \$1,868,835,494.
- Total liabilities for the Consolidated Trust increased \$26,013,051 to \$875,023,136 during the fiscal year. This compares to the previous year when liabilities increased \$45,317,260 to \$849,010,085.
- Total net position is comprised of the following:
 - (1) Net investment in capital assets, of \$789,775,177 and \$713,132,251 for the years ended June 30, 2020 and 2019, respectively, includes property and equipment, net of accumulated depreciation, reduced for outstanding debt related to the purchase or construction of capital assets.
 - (2) Restricted net position in the amount of \$39,632,070 and \$38,533,785 for the years ended June 30, 2020 and 2019, respectively, is restricted for capital projects and by debt service constraints imposed by debt covenants.
 - (3) Unrestricted net position of \$287,198,764 and \$279,028,942 is reported for the years ended June 30, 2020 and 2019, respectively.

Overview of the Financial Statements

This discussion and analysis introduces the Consolidated Trust's basic financial statements. The basic financial statements include: (1) statement of net position, (2) statement of revenues, expenses, and changes in net position, (3) statement of cash flows, and (4) notes to financial statements.

Financial Statements

The Consolidated Trust's annual financial report includes three financial statements. These statements provide both longterm and short-term information about the overall status of the Consolidated Trust, and are presented to demonstrate the extent to which the Consolidated Trust has met its operating objectives efficiently and effectively using all the resources available and whether the Consolidated Trust can continue to meet its objectives in the foreseeable future. Financial reporting at this level uses a perspective similar to that found in the private sector with its basis in full accrual accounting.

The first basic financial statement is the statement of net position. This statement presents all of the Consolidated Trust's assets and deferred outflows less liabilities resulting in net position. Increases or decreases in net position may indicate whether the financial position of the Consolidated Trust, as a whole, is improving or deteriorating, identify financial strengths and weaknesses, and be used to assess liquidity.

MANAGEMENT'S DISCUSSION AND ANALYSIS June 30, 2020 and 2019

The second statement is the statement of revenues, expenses, and changes in net position which reports how the Authority's net position changed during the fiscal year. This statement can be used to assess the Authority's operating results and analyze how the Authority's programs are financed. All current year revenues and expenses are included regardless of when cash is received or paid.

The third statement is the statement of cash flows that reports the inflows and outflows of the Consolidated Trust's cash.

Notes to the Financial Statements

The accompanying notes to the financial statements provide information essential to gain a full understanding of the Consolidated Trust financial statements. The notes to the financial statements begin immediately following the basic financial statements.

Financial Analysis

The Consolidated Trust's net position at June 30, 2020, is \$1,116,606,011. This is an increase of \$85,911,033 over fiscal year 2019 net position of \$1,030,694,978. The overall financial position of the Consolidated Trust improved during the 2020 fiscal year.

		Sum	mary of Net Po	sition			
			2020 - 2019	2020 - 2019		2019 - 2018	2019 - 2018
			Amount of	%		Amount of	%
	2020	2019	Change	Change	2018	Change	Change
Assets							
Current assets	\$338,692,750	\$338,509,274	\$183,476	0.1%	\$291,066,462	\$47,442,812	16.3%
Capital assets, net	1,535,602,888	1,425,461,062	110,141,826	7.7	1,313,046,086	112,414,976	8.6
Other non-current assets	106,925,902	104,865,158	2,060,744	2.0	102,054,146	2,811,012	2.8
Total assets	<u>1,981,221,540</u>	<u>1,868,835,494</u>	112,386,046	6.0	<u>1,706,166,694</u>	<u>162,668,800</u>	9.5
Deferred Outflows							
of Resources	<u>10,407,607</u>	<u>10,869,569</u>	<u>(461,962)</u>	(4.3)	<u>11,331,531</u>	<u>(461,962)</u>	(4.1)
Liabilities							
Current liabilities	130,619,811	128,516,794	2,103,017	1.6	93,613,605	34,903,189	37.3
Non-current liabilities	744,403,325	720,493,291	23,910,034	3.3	710,079,220	10,414,071	1.5
Total liabilities	875,023,136	849,010,085	26,013,051	3.1	803,692,825	45,317,260	5.6
Net position							
Net investment							
in capital assets	789,775,177	713,132,251	76,642,926	10.7	647,554,539	65,577,712	10.1
Restricted	39,632,070	38,533,785	1,098,285	2.9	37,938,930	594,855	1.6
Unrestricted	287,198,764	279,028,942	8,169,822	2.9	228,311,931	<u>50,717,011</u>	22.2
Total net position	<u>\$1,116,606,011</u>	<u>\$1,030,694,978</u>	<u>\$85,911,033</u>	8.3	<u>\$913,805,400</u>	<u>\$116,889,578</u>	12.8

Current assets increased by \$183 thousand in 2020. Cash and accounts receivable increased \$13.85 million offset by a decrease in investments of \$12.75 million and intergovernmental receivables of \$1.07 million. Current assets increased by \$47.44 million in 2019. Cash and investments increased \$47.23 million.

MANAGEMENT'S DISCUSSION AND ANALYSIS June 30, 2020 and 2019

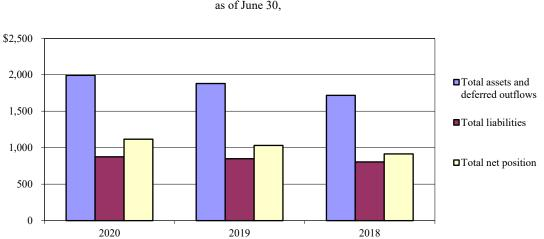
The \$110.14 million and \$112.41 million increase in capital assets for fiscal year 2020 and 2019, respectively, is primarily the result of continued construction and purchase of capital assets of \$167.23 million and \$162.88 million, offset by normal depreciation of \$57.04 million and \$50.09 million, respectively.

Other non-current assets increased \$2.06 million during 2020 primarily due to an increase in aliquot share receivable of \$2.06 million related to increased cash requirements. Other non-current assets increased \$2.81 million during 2019 due to an increase in aliquot share receivable of \$2.01 million related to increased cash requirements.

Deferred outflows of resources decreased by \$462 thousand at June 30, 2020 and June 30, 2019 due to normal amortization of deferred amounts on refunding.

Current liabilities increased at June 30, 2020 by \$2.10 million primarily due to an increase in commercial paper of \$7.00 million and notes payable of \$3.09 million offset by a decrease in Payable to the City of \$6.14 million for operational transfers to the City Water and Wastewater Fund reclassed from non-current liabilities and accounts payable of \$1.78 million due to timing of vendor payments. Current liabilities increased at June 30, 2019 by \$34.90 million primarily due to an increase in commercial paper of \$18.50 million, an increase in accounts payable of \$4.74 million due to timing of vendor payments and an increase in Payable to the City of \$7.84 million for operational transfers to the City Water and Wastewater Fund reclassed from non-current liabilities.

At June 30, 2020, non-current liabilities increased by \$23.91 million primarily due to an increase of \$43.54 million related to the loan draws of the 2018C clean water note and 2019 clean water note, offset by normally scheduled bond payments of \$22.68 million. At June 30, 2019, non-current liabilities increased by \$10.41 million due to an increase in notes payable of \$55.41 million related to the issuance of the 2019 clean water and drinking water notes, offset by normally scheduled bond payments of \$22.84 million and a \$12.50 million payment to OWRB for a water storage permit at Lake Sardis.



Summary of Net Position (dollars are in millions) as of June 30.

MANAGEMENT'S DISCUSSION AND ANALYSIS June 30, 2020 and 2019

OKLAHOMA CITY WATER UTILITIES TRUST

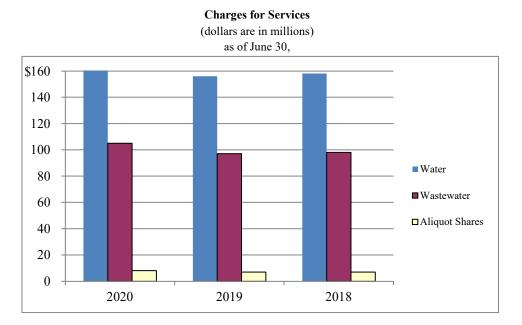
		Summary o	of Changes in N	let Position			
			2020 - 2019	2020 - 2019		2019 - 2018	2019 - 2018
			Amount of	%		Amount of	%
	2020	2019	Change	Change	2018	Change	Change
Operating revenues							
Charges for services:							
Water	\$173,851,562	\$155,916,902	\$17,934,660	11.5%	\$158,130,736	(\$2,213,834)	(1.4%)
Wastewater	104,680,128	97,484,670	7,195,458	7.4	98,334,630	(849,960)	(0.9)
Aliquot share charges	7,506,581	7,164,328	342,253	4.8	7,063,353	100,975	1.4
Other charges for services and							
other revenues	4,895,048	<u>5,778,997</u>	(883,949)	(15.3)	4,158,277	1,620,720	39.0
Total operating							
revenues	290,933,319	266,344,897	24,588,422	9.2	267,686,996	(1,342,099)	(0.5)
Operating expenses	<u>195,341,575</u>	<u>173,709,718</u>	21,631,857	12.5	170,033,197	3,676,521	2.2
Operating income	95,591,744	92,635,179	2,956,565	3.2	97,653,799	(5,018,620)	(5.1)
Net non-operating expenses	(9,680,711)	(10,227,408)	546,697	5.3	(19,526,792)	9,299,384	47.6
Net non-operating expenses	(9,000,711)	(10,227,408)	540,097	5.5	(19,520,792)	9,299,384	47.0
Capital contributions		<u>34,481,807</u>	(34,481,807)	(100.0)	<u>1,000,418</u>	33,481,389	3346.7
-							
Changes in net position	85,911,033	116,889,578	(30,978,545)	(26.5)	79,127,425	37,762,153	47.7
Beginning net position							
As previously reported	1,030,694,978	913,805,400	116,889,578	12.8	892,152,403	21,652,997	2.4
Change in accounting							
principle				0.0	(57,474,428)	57,474,428	100.0
As restated	1,030,694,978	913,805,400	116,889,578	12.8	834,677,975	79,127,425	9.5
Ending net position	<u>\$1,116,606,011</u>	<u>\$1,030,694,978</u>	<u>\$85,911,033</u>	8.3	<u>\$913,805,400</u>	<u>\$116,889,578</u>	12.8

Operating revenues were \$290.93 million at June 30, 2020, compared to \$266.34 million at June 30, 2019, for an increase of 9.2% or \$24.59 million due water and wastewater service charges resulting from a rate increase and increased water usage. Operating revenues were \$266.34 million at June 30, 2019, compared to \$267.69 million at June 30, 2018, for a decrease of 0.5% or \$1.34 million due decreased water consumption primarily due to changes in weather.

For the fiscal year ended June 30, 2020 operating expenses increased \$21.63 million or 12.5% primarily due to an increase in contractual services for emergency generators for \$1.35 million, independent engineering and program management of \$2.88 million, \$5.45 million to reimburse the City for operating expenses and depreciation expense of \$6.95 million. For the fiscal year ended June 30, 2019, operating expenses increased \$3.68 million or 2.2% due primarily to an increase in depreciation expense of \$4.19 million, offset by a decrease in personal services of \$2.93 million related to changes in the actuarially determined other post employment benefits liability.

During 2020 net non-operating expenses decreased \$547 thousand or 5.3%. This is primarily due to a decrease of \$308 thousand in loss on disposal of assets. During 2019 net non-operating expenses decreased \$9.30 million or 47.6%. This is primarily due to an increase in investment income of \$9.50 million related to market rate fluctuations and increased investments.

At June 30, 2020, OCWUT did not have any capital contributions. Capital contributions increased \$33.48 million in fiscal year 2019 due to the donation from the City Grant Management Fund of capital assets constructed for the Draper Water Treatment Plant Power Generation Facilities.



Capital Assets

The Consolidated Trust's investment in capital assets, net of accumulated depreciation, as of June 30, 2020 and 2019, was \$1,535,602,888 and \$1,425,461,062, respectively.

In fiscal year 2003 the water master plan was completed, which included a 50-year plan for water supply availability. In 2009 the wastewater system master plan was completed, which included plans for capital improvements through 2051. In 2014 the Southeast Oklahoma Raw Water Supply System Plan and the Hefner/Draper System Interconnection study were completed. These two studies enhance the water master plan and provide guidance for capital improvements for the next 40 years.

		Capital Assets				
	Net of A	ccumulated Dep	oreciation			
		2020 - 2019	2020 - 2019		2019 - 2018	2019 - 2018
		Amount of	%		Amount of	%
<u>2020</u>	<u>2019</u>	Change	<u>Change</u>	<u>2018</u>	<u>Change</u>	Change
\$122,567,449	\$122,283,892	\$283,557	0.2%	\$122,033,836	\$250,056	0.2%
312,925,977	219,023,599	93,902,378	42.9	194,836,558	24,187,041	12.4
435,493,426	341,307,491	<u>94,185,935</u>	27.6	316,870,394	24,437,097	7.7
48,701,191	50,261,742	(1,560,551)	(3.1)	37,949,945	12,311,797	32.4
982,075,429	967,019,265	15,056,164	1.6	919,503,469	47,515,796	5.2
69,332,842	66,872,564	2,460,278	3.7	38,722,278	28,150,286	72.7
<u>1,100,109,462</u>	<u>1,084,153,571</u>	<u>15,955,891</u>	1.5	<u>996,175,692</u>	<u>87,977,879</u>	8.8
<u>\$1,535,602,888</u>	<u>\$1,425,461,062</u>	<u>\$110,141,826</u>	7.7	<u>\$1,313,046,086</u>	<u>\$112,414,976</u>	8.6
	\$122,567,449 <u>312,925,977</u> <u>435,493,426</u> 48,701,191 982,075,429 <u>69,332,842</u> <u>1,100,109,462</u>	2020 2019 \$122,567,449 \$122,283,892 312,925,977 219,023,599 435,493,426 341,307,491 48,701,191 50,261,742 982,075,429 967,019,265 69,332,842 66,872,564 1,100,109,462 1,084,153,571	Net of Accumulated Dep 2020 - 2019 Amount of 2020 2019 Amount of 2020 2019 Change \$122,567,449 \$122,283,892 \$283,557 312,925,977 219,023,599 93,902,378 435,493,426 341,307,491 94,185,935 48,701,191 50,261,742 982,075,429 967,019,265 15,056,164 <u>69,332,842</u> <u>66,872,564</u> 1,100,109,462 1,084,153,571	Amount of % 2020 2019 Change Change \$122,567,449 \$122,283,892 \$283,557 0.2% 312,925,977 219,023,599 93,902,378 42.9 435,493,426 341,307,491 94,185,935 27.6 48,701,191 50,261,742 (1,560,551) (3.1) 982,075,429 967,019,265 15,056,164 1.6 <u>69,332,842</u> <u>66,872,564</u> <u>2,460,278</u> 3.7 1,100,109,462 1,084,153,571 15,955,891 1.5	Net of Accumulated Depreciation 2020 - 2019 2020 - 2019 Amount of % 2020 2019 Change Change 2018 \$122,567,449 \$122,283,892 \$283,557 0.2% \$122,033,836 312,925,977 219,023,599 93,902,378 42.9 194,836,558 435,493,426 341,307,491 94,185,935 27.6 316,870,394 48,701,191 50,261,742 (1,560,551) (3.1) 37,949,945 982,075,429 967,019,265 15,056,164 1.6 919,503,469 69,332,842 66,872,564 2,460,278 3.7 38,722,278 1,100,109,462 1,084,153,571 15,955,891 1.5 996,175,692	Net of Accumulated Depreciation 2020 - 2019 2020 - 2019 2020 - 2019 2019 - 2018 Amount of % Amount of Amount of 2020 2019 Change Change 2018 Change \$122,567,449 \$122,283,892 \$283,557 0.2% \$122,033,836 \$250,056 312,925,977 219,023,599 93,902,378 42.9 194,836,558 24,187,041 435,493,426 341,307,491 94,185,935 27.6 316,870,394 24,437,097 48,701,191 50,261,742 (1,560,551) (3.1) 37,949,945 12,311,797 982,075,429 967,019,265 15,056,164 1.6 919,503,469 47,515,796 69,332,842 66,872,564 2,460,278 3.7 38,722,278 28,150,286 1,100,109,462 1,084,153,571 15,955,891 1.5 996,175,692 87,977,879

Capital assets, net of accumulated depreciation, increased by \$110.14 million or 7.7% during 2020 due to OCWUT's construction and improvement projects for the water utilities system. Depreciation expense increased by \$6.95 million or 13.87% in 2020 due to construction projects completed during 2019. Major construction projects completed during 2020 include: Hefner Water Treatment Plant low lift pump station improvements and Lake Draper wastewater collection system. Major construction projects in progress at June 30, 2020, included the 10 million gallon clear well project at Draper Water Treatment Plant, improvements at the Hefner Water Treatment Plant, and the Atoka dam and spillway rehabilitation. Capital assets, net of accumulated depreciation, increased by \$112.41 million or 8.6% during 2019 due to OCWUT's construction and improvement projects for the water utilities system. Depreciation expense increased by \$4.19 million or 9.14% in 2019 due to construction projects completed during 2018. Major construction projects completed during 2019 include: emergency power facilities at Draper Water Treatment Plant and the Hefner sludge facility. Major construction projects in progress at June 30, 2019, included the 10 million gallon clear well project at Draper Water Treatment Plant, improvements at the Hefner Water Treatment Plant and the Hefner sludge facility. Major construction projects in progress at June 30, 2019, included the 10 million gallon clear well project at Draper Water Treatment Plant, improvements at the Hefner Water Treatment Plant, and the Atoka dam and spillway rehabilitation. See Note II. F. for more information regarding capital assets.

Long-term Liabilities

At the end of the 2020 and 2019 fiscal years, the Consolidated Trust had total debt outstanding of \$717,494,915 and \$693,526,214, respectively.

OWRB Notes Payable

The OWRB provided a portion of the debt funded capital through several clean water and drinking water programs since 2009. These agreements provided up to \$478.10 million in loans, of which \$279.31 million and \$232.68 million remained outstanding at June 30, 2020 and 2019, respectively. See Note III. D. for more information regarding notes payable.

Revenue Bonds

At June 30, 2020 and 2019, the Consolidated Trust had total revenue bond debt outstanding of \$438.15 million and \$460.83 million, respectively. See Note III. F. for more information regarding revenue bonds.

<u>OCWUT</u>

At June 30, 2020 and 2019, OCWUT had total revenue bond debt outstanding of \$420.42 million and \$437.87 million, respectively. This debt is supported by pledged water and wastewater revenues generated by OCWUT's utility services.

MCA

MCA issued Series 1992 Water Revenue Bonds to purchase water storage rights and related assets, which in effect, repaid construction costs to the Bureau of Reclamation for the McGee Creek Reservoir. These bonds are secured by aliquot share revenues from participants of MCA and an agreement of support with OCWUT. At June 30, 2020 and 2019, MCA had total revenue bond debt outstanding of \$17.73 million and \$22.96 million, respectively.

	Amount of%Amount of20202019ChangeChange2018ChangeChangeChangeChangeChange								
							2019 - 2018 %		
	2020	<u>2019</u>	Change	Change	<u>2018</u>	Change	Change		
Intergovernmental payable	\$32,371	\$19,447	\$12,924	66.5%	\$12,500,000	(\$12,480,553)	(99.8%)		
OWRB notes payable	279,311,804	232,679,678	46,632,126	20.0	173,075,774	59,603,904	34.4		
Revenue bonds	438,150,740	460,827,089	(22,676,349)	(4.9)	483,663,258	(22,836,169)	(4.7)		
	<u>\$717,494,915</u>	<u>\$693,526,214</u>	<u>\$23,968,701</u>	3.5	<u>\$669,239,032</u>	<u>\$24,287,182</u>	3.6		

OWRB notes payable increased \$46.63 million at June 30, 2020 primarily as a result of draws on OWRB notes payable of \$82.89 million, offset by regularly scheduled payments of \$36.26 million. OWRB notes payable increased \$59.60 million at June 30, 2019 as a result of draws on OWRB notes payable of \$63.75 million, offset by regularly scheduled payments of \$4.15 million.

Bond Ratings

On the OCWUT's bonded debt, as of June 30, 2020 and 2019, Standard and Poor's Rating Services reported a credit rating of AAA and Moody's Rating Services reported a credit rating of Aaa.

On the McGee Creek Authority's debt, as of June 30, 2020 and 2019, Moody's Rating Services reported a credit rating of Baa2. The Authority bonds are fully insured and the rating represents the credit rating of the insurer of the bonds.

Commercial Paper ratings

As of June 30, 2020 and 2019, respectively, OCWUT's short-term credit rating for its commercial paper program is A-1+ and P1 from Standard & Poor's and Moody's, these are the highest credit ratings available for commercial paper from each firm.

Economic Factors and Rates

Economic Factors

The primary factor that affects OCWUT's revenues is the weather. In years of heavy rain the system doesn't have to produce as much water. Conversely, when the weather is hot or dry, the system requires higher usage. Significant weather events can lead to significant increases in repairs and maintenance to the system. Tornadoes and ice storms are examples of two weather events that can lead to significant damage to treatment plants as well as pump and lift stations.

Utility Rates

In November 2017, the City Council approved an ordinance for a 4-year tiered rate plan for residential and commercial customers that went into effect January 2018. The four-year approved rate plan provided an average annual revenue adjustment of 5.4% and 3.8% for water and wastewater, respectively. The adjustment included two additional inclining block conservation-oriented rates. For residential customers, the first block is defined as water usage for the first 2,000 gallons. The second block is defined as the next 8,000 gallons. The third block is defined as the next 20,000 gallons, and the fourth block is defined as water usage over 30,000 gallons. For non-residential customers, the first block is for water usage of 100% through 250% of the customer's AWC, and the third block is for water usage of over 250% of the customer's AWC.

Aliquot Shares

Aliquot share revenue may be generated by payments from surrogates or designees of Participants. MCA uses OCWUT's rate study information as a basis for determining these charges. In October 2014, a new tiered rate structure went into effect with rates based on meter size and usage volume.

Contacting the Consolidated Trust's Financial Management

This financial report is designed to provide a general overview of the Consolidated Trust's finances, comply with financerelated laws and regulations, and demonstrate commitment to public accountability. If you have questions about this report or would like to request additional information, contact the City's Finance Department, Accounting Services Division, at 100 North Walker, Suite 300, Oklahoma City, Oklahoma 73102. This Page Left Intentionally Blank

Basic Financial Statements

Proprietary Fund Financial Statements

Provide both long-term and short-term information about the Trust's overall status using full accrual accounting.

Enterprise funds are used to account for operations that are financed and operated in a manner similar to private business enterprises.

STATEMENTS OF NET POSITION June 30,

OKLAHOMA CITY WATER UTILITIES TRUST

		202	20		2019					
	Water	Water McGee Creek			Water	McGee Creek				
	Utilities Trust	Authority	Eliminations	Consolidated	<u>Utilities Trust</u>	<u>Authority</u>	Eliminations	Consolidated		
ASSETS										
CURRENT ASSETS										
Non-pooled cash	\$31,740,131	\$720,882	\$ -	\$32,461,013	\$23,056,601	\$128,345	\$ -	\$23,184,946		
Investments	259,994,614	3,004,747	-	262,999,361	272,186,491	3,566,646	-	275,753,137		
Accounts receivable, net	35,974,650	74,535	-	36,049,185	31,447,693	32,385	-	31,480,078		
Interest, dividends, and royalties receivable	1,052,086	272,851	-	1,324,937	1,228,516	235,509	-	1,464,025		
Due from other funds		77,971	(77,971)	-	-	77,971	(77,971)	-		
Receivable from City of Oklahoma City	955,450	15	-	955,465	575,416	26,639	-	602,055		
Intergovernmental receivables	4,346,137	75,109	-	4,421,246	5,429,337	60,522	-	5,489,859		
Prepaids	475,531	6,012	-	481,543	527,062	8,112	-	535,174		
Total current assets	334,538,599	4,232,122	(77,971)	338,692,750	334,451,116	4,136,129	(77,971)	338,509,274		
NON-CURRENT ASSETS										
Investments	35,849,547	6,876,158	-	42,725,705	36,027,359	6,875,647	-	42,903,006		
Advance to McGee Creek Authority	61,139,929	-	(61,139,929)	-	59,118,418	-	(59,118,418)	-		
Intergovernmental aliquot share receivable		60,964,996	-	60,964,996	-	58,906,791	-	58,906,791		
Other non-current assets	3,149,640	-	-	3,149,640	2,839,935	-	-	2,839,935		
Prepaids	80,353	5,208	-	85,561	204,206	11,220	-	215,426		
Capital assets:										
Land, water storage rights										
and construction in progress	372,778,484	62,714,942	-	435,493,426	279,213,728	62,093,763	-	341,307,491		
Other capital assets, net of										
accumulated depreciation	1,088,948,439	11,161,023	-	1,100,109,462	1,072,495,716	11,657,855	-	1,084,153,571		
Total capital assets	1,461,726,923	73,875,965	-	1,535,602,888	1,351,709,444	73,751,618	-	1,425,461,062		
Total non-current assets	1,561,946,392	141,722,327	(61,139,929)	1,642,528,790	1,449,899,362	139,545,276	(59,118,418)	1,530,326,220		
Total assets	1,896,484,991	145,954,449	(61,217,900)	1,981,221,540	1,784,350,478	143,681,405	(59,196,389)	1,868,835,494		
DEFERRED OUTFLOWS										
OF RESOURCES	10,407,607	-	-	10,407,607	10,869,569	-	-	10,869,569		
<u>LIABILITIES</u>										
CURRENT LIABILITIES										
Accounts payable and accrued expenses	36,658,336	115,799	-	36,774,135	38,502,461	52,090	-	38,554,551		
NY 11 C 11										
Wages and benefits payable		12,491	-	12,491	-	13,783	-	13,783		
Wages and benefits payable Due to other funds		12,491	- (77,971)	12,491	- 77,971	13,783	- (77,971)	13,783		
•	77,971			12,491 - 3,882,029				13,783 - 10,017,960		
Due to other funds	77,971 3,876,780	-	(77,971)	-	77,971	-		-		
Due to other funds	77,971 3,876,780 2,077,031	-	(77,971)	3,882,029	77,971 10,015,137	-	(77,971)	10,017,960		
Due to other funds Payable to City of Oklahoma City Interest payable	77,971 3,876,780 2,077,031	5,249	(77,971) - -	3,882,029 2,077,031	77,971 10,015,137	2,823	(77,971) - -	10,017,960 1,933,360		
Due to other funds	77,971 3,876,780 2,077,031 38,000,000	5,249	(77,971) - -	3,882,029 2,077,031 16,905	77,971 10,015,137 1,933,360	2,823	(77,971) - -	10,017,960 1,933,360 15,978		
Due to other funds	77,971 3,876,780 2,077,031 38,000,000 10,680,702	5,249	(77,971) - - - -	3,882,029 2,077,031 16,905 38,000,000	77,971 10,015,137 1,933,360 - 31,000,000	2,823	(77,971) - -	10,017,960 1,933,360 15,978 31,000,000		
Due to other funds	77,971 3,876,780 2,077,031 38,000,000 10,680,702 120,082	5,249	(77,971) - - - - -	3,882,029 2,077,031 16,905 38,000,000 10,680,702	77,971 10,015,137 1,933,360 - 31,000,000 7,591,605	2,823	(77,971) - - - -	10,017,960 1,933,360 15,978 31,000,000 7,591,605		
Due to other funds	77,971 3,876,780 2,077,031 38,000,000 10,680,702 120,082 8,750,921	5,249	(77,971) - - - - -	3,882,029 2,077,031 16,905 38,000,000 10,680,702 120,082	77,971 10,015,137 1,933,360 - 31,000,000 7,591,605 118,811	2,823	(77,971) - - - -	10,017,960 1,933,360 15,978 31,000,000 7,591,605 118,811		
Due to other funds	77,971 3,876,780 2,077,031 38,000,000 10,680,702 120,082 8,750,921 14,075,000	5,249 16,905 - 533,400	(77,971) - - - - - -	3,882,029 2,077,031 16,905 38,000,000 10,680,702 120,082 9,284,321	77,971 10,015,137 1,933,360 - 31,000,000 7,591,605 118,811 9,074,396	2,823 15,978 - - 691,350	(77,971) - - - -	10,017,960 1,933,360 15,978 31,000,000 7,591,605 118,811 9,765,746		
Due to other funds	77,971 3,876,780 2,077,031 38,000,000 10,680,702 120,082 120,082 8,750,921 14,075,000 10,112,115	5,249 16,905 - 533,400 5,585,000	(77,971) - - - - - - - -	3,882,029 2,077,031 16,905 38,000,000 10,680,702 120,082 9,284,321 19,660,000	77,971 10,015,137 1,933,360 31,000,000 7,591,605 118,811 9,074,396 14,240,000	2,823 15,978 - - 691,350 5,265,000	(77,971) - - - - - - - -	10,017,960 1,933,360 15,978 31,000,000 7,591,605 118,811 9,765,746 19,505,000		
Due to other funds	77,971 3,876,780 2,077,031 38,000,000 10,680,702 120,082 8,750,921 14,075,000 10,112,115	5,249 16,905 - 533,400 5,585,000	(77,971) - - - - - - - - - - -	3,882,029 2,077,031 16,905 38,000,000 10,680,702 120,082 9,284,321 19,660,000 10,112,115	77,971 10,015,137 1,933,360 31,000,000 7,591,605 118,811 9,074,396 14,240,000 10,000,000	2,823 15,978 691,350 5,265,000	(77,971) - - - - - - - - - - -	10,017,960 1,933,360 15,978 31,000,000 7,591,605 118,811 9,765,746 19,505,000 10,000,000		
Due to other funds	77,971 3,876,780 2,077,031 38,000,000 10,680,702 120,082 8,750,921 14,075,000 10,112,115 124,428,938	5,249 16,905 - 533,400 5,585,000	(77,971) - - - - - - - - - - -	3,882,029 2,077,031 16,905 38,000,000 10,680,702 120,082 9,284,321 19,660,000 10,112,115	77,971 10,015,137 1,933,360 31,000,000 7,591,605 118,811 9,074,396 14,240,000 10,000,000	2,823 15,978 691,350 5,265,000	(77,971) - - - - - - - - - - -	10,017,960 1,933,360 15,978 31,000,000 7,591,605 118,811 9,765,746 19,505,000 10,000,000		
Due to other funds	77,971 3,876,780 2,077,031 38,000,000 10,680,702 120,082 8,750,921 14,075,000 10,112,115 124,428,938 	5,249 16,905 - 533,400 5,585,000 - 6,268,844	(77,971) - - - - - - - - - - -	3,882,029 2,077,031 16,905 38,000,000 10,680,702 120,082 9,284,321 19,660,000 10,112,115 130,619,811	77,971 10,015,137 1,933,360 31,000,000 7,591,605 118,811 9,074,396 14,240,000 10,000,000	2,823 15,978 691,350 5,265,000 6,041,024	(77,971) - - - - - - - - - - -	10,017,960 1,933,360 15,978 31,000,000 7,591,605 118,811 9,765,746 19,505,000 10,000,000 128,516,794		
Due to other funds	77,971 3,876,780 2,077,031 38,000,000 10,680,702 120,082 120,082 8,750,921 14,075,000 10,112,115 124,428,938 57,177,722	5,249 16,905 - 533,400 5,585,000 - 6,268,844	(77,971) - - - - - - - - - - -	3,882,029 2,077,031 16,905 38,000,000 10,680,702 120,082 9,284,321 19,660,000 10,112,115 130,619,811 71,390	77,971 10,015,137 1,933,360 31,000,000 7,591,605 118,811 9,074,396 14,240,000 10,000,000 122,553,741	2,823 15,978 691,350 5,265,000 6,041,024	(77,971) - - - - - - - - - - -	10,017,960 1,933,360 15,978 31,000,000 7,591,605 118,811 9,765,746 19,505,000 10,000,000 128,516,794 63,388		
Due to other funds	77,971 3,876,780 2,077,031 38,000,000 10,680,702 120,082 120,082 8,750,921 14,075,000 10,112,115 124,428,938 57,177,722 	5,249 	(77,971) - - - - - - - - - - - - - - - - - - -	3,882,029 2,077,031 16,905 38,000,000 10,680,702 120,082 9,284,321 19,660,000 10,112,115 130,619,811 71,390 57,177,722	77,971 10,015,137 1,933,360 31,000,000 7,591,605 118,811 9,074,396 14,240,000 10,000,000 122,553,741	2,823 	(77,971) - - - - - - - - - - - - - - - - - - -	10,017,960 1,933,360 15,978 31,000,000 7,591,605 118,811 9,765,746 19,505,000 10,000,000 128,516,794 63,388 53,995,230		
Due to other funds	77,971 3,876,780 2,077,031 38,000,000 10,680,702 120,082 120,082 8,750,921 14,075,000 10,112,115 124,428,938 57,177,722 268,631,102	5,249 	(77,971) - - - - - - - - - - - - - - - - - - -	3,882,029 2,077,031 16,905 38,000,000 10,680,702 120,082 9,284,321 19,660,000 10,112,115 130,619,811 71,390 57,177,722 32,371	77,971 10,015,137 1,933,360 31,000,000 7,591,605 118,811 9,074,396 14,240,000 10,000,000 122,553,741	2,823 	(77,971) - - - - - - - - - - - - - - - - - - -	10,017,960 1,933,360 15,978 31,000,000 7,591,605 118,811 9,765,746 19,505,000 10,000,000 128,516,794 63,388 53,995,230 19,447		
Due to other funds	77,971 3,876,780 2,077,031 38,000,000 10,680,702 120,082 120,082 14,075,000 10,112,115 124,428,938 57,177,722 268,631,102 268,631,102	5,249 16,905 - 533,400 5,585,000 - 6,268,844 71,390 32,371	(77,971) - - - - - - - - - - - - - - - - - - -	3,882,029 2,077,031 16,905 38,000,000 10,680,702 120,082 9,284,321 19,660,000 10,112,115 130,619,811 71,390 57,177,722 32,371	77,971 10,015,137 1,933,360 31,000,000 7,591,605 118,811 9,074,396 14,240,000 10,000,000 122,553,741	2,823 15,978 - 691,350 5,265,000 - 6,041,024 63,388 19,447	(77,971) - - - - - - - - - - - - - - - - - - -	10,017,960 1,933,360 15,978 31,000,000 7,591,605 118,811 9,765,746 19,505,000 10,000,000 128,516,794 63,388 53,995,230 19,447		
Due to other funds	77,971 3,876,780 2,077,031 38,000,000 10,680,702 120,082 120,082 8,750,921 14,075,000 10,112,115 124,428,938 57,177,722 268,631,102 	5,249 16,905 - 533,400 5,585,000 - 6,268,844 71,390 32,371	(77,971) - - - - - - - - - - - - - - - - - - -	3,882,029 2,077,031 16,905 38,000,000 10,680,702 120,082 9,284,321 19,660,000 10,112,115 130,619,811 71,390 57,177,722 32,371	77,971 10,015,137 1,933,360 31,000,000 7,591,605 118,811 9,074,396 14,240,000 10,000,000 122,553,741	2,823 15,978 - 691,350 5,265,000 - 6,041,024 63,388 19,447	(77,971) - - - - - - - - - - - - - - - - - - -	10,017,960 1,933,360 15,978 31,000,000 7,591,605 118,811 9,765,746 19,505,000 10,000,000 128,516,794 63,388 53,995,230 19,447 225,088,073		
Due to other funds	77,971 3,876,780 2,077,031 38,000,000 10,680,702 120,082 120,082 8,750,921 14,075,000 10,112,115 124,428,938 57,177,722 268,631,102 406,347,421	5,249 5,249 16,905 - 533,400 5,585,000 - 6,268,844 71,390 - 32,371 - 61,139,929	(77,971) - - - - - - - - - - - - - - - - - - -	3,882,029 2,077,031 16,905 38,000,000 10,680,702 120,082 9,284,321 19,660,000 10,112,115 130,619,811 71,390 57,177,722 32,371 268,631,102	77,971 10,015,137 1,933,360 31,000,000 7,591,605 118,811 9,074,396 14,240,000 10,000,000 122,553,741 - 53,995,230 - 225,088,073 - 5,064	2,823 15,978 691,350 5,265,000 6,041,024 63,388 19,447 59,118,418	(77,971) - - - - - - - - - - - - - - - - - - -	10,017,960 1,933,360 15,978 31,000,000 7,591,605 118,811 9,765,746 19,505,000 10,000,000 128,516,794 63,388 53,995,230 19,447 225,088,073 - 5,064		
Due to other funds	77,971 3,876,780 2,077,031 38,000,000 10,680,702 120,082 120,082 14,075,000 10,112,115 124,428,938 57,177,722 268,631,102 268,631,102 406,347,421 732,156,245	5,249 	(77,971) - - - - - - - (77,971) - - - - - - - - - - - - - - - - - - -	3,882,029 2,077,031 16,905 38,000,000 10,680,702 120,082 9,284,321 19,660,000 10,112,115 130,619,811 71,390 57,177,722 32,371 268,631,102	77,971 10,015,137 1,933,360 31,000,000 7,591,605 118,811 9,074,396 14,240,000 10,000,000 122,553,741 - 53,995,230 - 225,088,073 - 5,064 423,631,133	2,823 	(77,971) - - - - - - - (77,971) - - - - - - - - - - - - - - - - - - -	10,017,960 1,933,360 15,978 31,000,000 7,591,605 118,811 9,765,746 19,505,000 10,000,000 128,516,794 63,388 53,995,230 19,447 225,088,073 - 5,064 441,322,089		
Due to other funds	77,971 3,876,780 2,077,031 38,000,000 10,680,702 120,082 120,082 14,075,000 10,112,115 124,428,938 57,177,722 268,631,102 268,631,102 406,347,421 732,156,245	5,249 	(77,971) - - - - - - - (77,971) - - - (61,139,929) - - - - - - - - - - - - - - - - - - -	3,882,029 2,077,031 16,905 38,000,000 10,680,702 120,082 9,284,321 19,660,000 10,112,115 130,619,811 71,390 57,177,722 32,371 268,631,102 418,490,740 744,403,325	77,971 10,015,137 1,933,360 - 31,000,000 7,591,605 118,811 9,074,396 14,240,000 10,000,000 122,553,741 - 53,995,230 - 225,088,073 - 5,064 423,631,133 702,719,500	2,823 	(77,971) - - - - - - (77,971) - - (59,118,418) - - (59,118,418)	10,017,960 1,933,360 15,978 31,000,000 7,591,605 118,811 9,765,746 19,505,000 10,000,000 128,516,794 63,388 53,995,230 19,447 225,088,073 - 5,064 441,322,089 720,493,291		
Due to other funds	77,971 3,876,780 2,077,031 38,000,000 10,680,702 120,082 120,082 14,075,000 10,112,115 124,428,938 57,177,722 268,631,102 268,631,102 406,347,421 732,156,245 856,585,183	5,249 	(77,971) - - - - - - - (77,971) - - - (61,139,929) - - - - - - - - - - - - - - - - - - -	3,882,029 2,077,031 16,905 38,000,000 10,680,702 120,082 9,284,321 19,660,000 10,112,115 130,619,811 71,390 57,177,722 32,371 268,631,102 418,490,740 744,403,325	77,971 10,015,137 1,933,360 - 31,000,000 7,591,605 118,811 9,074,396 14,240,000 10,000,000 122,553,741 - 53,995,230 - 225,088,073 - 5,064 423,631,133 702,719,500	2,823 	(77,971) - - - - - - (77,971) - - (59,118,418) - - (59,118,418)	10,017,960 1,933,360 15,978 31,000,000 7,591,605 118,811 9,765,746 19,505,000 10,000,000 128,516,794 63,388 53,995,230 19,447 225,088,073 - 5,064 441,322,089 720,493,291		
Due to other funds	77,971 3,876,780 2,077,031 38,000,000 10,680,702 120,082 120,082 14,075,000 10,112,115 124,428,938 57,177,722 268,631,102 268,631,102 406,347,421 732,156,245 856,585,183	5,249 16,905 - 533,400 5,585,000 - 6,268,844 71,390 - 32,371 - 61,139,929 12,143,319 73,387,009 79,655,853	(77,971) - - - - - - - (77,971) - - - (61,139,929) - - - - - - - - - - - - - - - - - - -	3,882,029 2,077,031 16,905 38,000,000 10,680,702 120,082 9,284,321 19,660,000 10,112,115 130,619,811 71,390 57,177,722 32,371 268,631,102 418,490,740 744,403,325 875,023,136	77,971 10,015,137 1,933,360 - 31,000,000 7,591,605 118,811 9,074,396 14,240,000 10,000,000 122,553,741 - 53,995,230 - 225,088,073 - 5,064 423,631,133 702,719,500 825,273,241	2,823 15,978 - 691,350 5,265,000 - 6,041,024 63,388 19,447 59,118,418 17,690,956 76,892,209 82,933,233	(77,971) - - - - - - (77,971) - - (59,118,418) - - (59,118,418)	10,017,960 1,933,360 15,978 31,000,000 7,591,605 118,811 9,765,746 19,505,000 10,000,000 128,516,794 63,388 53,995,230 19,447 225,088,073 5,064 441,322,089 720,493,291 849,010,085		
Due to other funds	77,971 3,876,780 2,077,031 38,000,000 10,680,702 120,082 120,082 8,750,921 14,075,000 10,112,115 124,428,938 57,177,722 268,631,102 268,631,102 406,347,421 732,156,245 856,585,183 731,669,126	5,249 16,905 - 533,400 5,585,000 - 6,268,844 71,390 - 32,371 - 61,139,929 12,143,319 73,387,009 79,655,853	(77,971) - - - - - - - (77,971) - - - (61,139,929) - - - - - - - - - - - - - - - - - - -	3,882,029 2,077,031 16,905 38,000,000 10,680,702 120,082 9,284,321 19,660,000 10,112,115 130,619,811 71,390 57,177,722 32,371 268,631,102 418,490,740 744,403,325 875,023,136	77,971 10,015,137 1,933,360 - 31,000,000 7,591,605 118,811 9,074,396 14,240,000 10,000,000 122,553,741 - 53,995,230 - 225,088,073 - 5,064 423,631,133 702,719,500 825,273,241	2,823 15,978 - 691,350 5,265,000 - 6,041,024 63,388 19,447 59,118,418 17,690,956 76,892,209 82,933,233	(77,971) - - - - - - (77,971) - - (59,118,418) - - (59,118,418)	10,017,960 1,933,360 15,978 31,000,000 7,591,605 118,811 9,765,746 19,505,000 10,000,000 128,516,794 63,388 53,995,230 19,447 225,088,073 5,064 441,322,089 720,493,291 849,010,085		
Due to other funds	77,971 3,876,780 2,077,031 38,000,000 10,680,702 120,082 120,082 14,075,000 10,112,115 124,428,938 57,177,722 268,631,102 268,631,102 406,347,421 732,156,245 856,585,183 731,669,126 384	5,249 16,905 - 533,400 5,585,000 - 6,268,844 71,390 - 32,371 - 61,139,929 12,143,319 73,387,009 79,655,853	(77,971) - - - - - - - (77,971) - - - (61,139,929) - - - - - - - - - - - - - - - - - - -	3,882,029 2,077,031 16,905 38,000,000 10,680,702 120,082 9,284,321 19,660,000 10,112,115 130,619,811 71,390 57,177,722 32,371 268,631,102 418,490,740 744,403,325 875,023,136 789,775,177	77,971 10,015,137 1,933,360 - 31,000,000 7,591,605 118,811 9,074,396 14,240,000 10,000,000 122,553,741 - 53,995,230 - 225,088,073 - 5,064 423,631,133 702,719,500 825,273,241 660,315,426	2,823 15,978 - 691,350 5,265,000 - 6,041,024 63,388 19,447 59,118,418 17,690,956 76,892,209 82,933,233	(77,971) - - - - - - (77,971) - - (59,118,418) - - (59,118,418)	10,017,960 1,933,360 15,978 31,000,000 7,591,605 118,811 9,765,746 19,505,000 10,000,000 128,516,794 63,388 53,995,230 19,447 225,088,073 5,064 441,322,089 720,493,291 849,010,085 713,132,251		
Due to other funds	77,971 3,876,780 2,077,031 38,000,000 10,680,702 120,082 120,082 14,075,000 10,112,115 124,428,938 57,177,722 57,177,722 268,631,102 406,347,421 732,156,245 856,585,183 731,669,126 384 384 30,630,430	5,249 16,905 - 533,400 5,585,000 - 6,268,844 71,390 - 32,371 61,139,929 12,143,319 73,387,009 79,655,853 58,106,051	(77,971) - - - - - - (77,971) - (61,139,929) (61,217,900) - - - - - - - - - - - - -	3,882,029 2,077,031 16,905 38,000,000 10,680,702 120,082 9,284,321 19,660,000 10,112,115 130,619,811 71,390 57,177,722 32,371 268,631,102 418,490,740 744,403,325 875,023,136 789,775,177 384	77,971 10,015,137 1,933,360 - 31,000,000 7,591,605 118,811 9,074,396 14,240,000 10,000,000 122,553,741 - 53,995,230 - 225,088,073 - 5,064 423,631,133 702,719,500 825,273,241 660,315,426 367	2,823 15,978 - 691,350 5,265,000 - 6,041,024 63,388 - 19,447 59,118,418 - 17,690,956 76,892,209 82,933,233 52,816,825	(77,971) - - - - - - (77,971) - - (59,118,418) - - (59,118,418)	10,017,960 1,933,360 15,978 31,000,000 7,591,605 118,811 9,765,746 19,505,000 10,000,000 128,516,794 63,388 53,995,230 19,447 225,088,073 5,064 441,322,089 720,493,291 849,010,085 713,132,251 367		

See accompanying notes to financial statements.

STATEMENTS OF REVENUES, EXPENSES, AND CHANGES IN NET POSITION For the Years Ended June 30,

OKLAHOMA CITY WATER UTILITIES TRUST

		202	20		2019				
	Water	McGee Creek			Water	McGee Creek			
	Utilities Trust	<u>Authority</u>	Eliminations	Consolidated	Utilities Trust	<u>Authority</u>	Eliminations	Consolidated	
OPERATING REVENUES									
CHARGES FOR SERVICES									
Water charges	- \$173,851,562	\$ -	\$ -	\$173,851,562	\$155,916,902	\$ -	\$ -	\$155,916,902	
Wastewater charges	- 104,680,128	-	-	104,680,128	97,484,670	-	-	97,484,670	
Aliquot share charges		7,506,581	-	7,506,581	-	7,164,328	-	7,164,328	
Other charges	- 3,327,207	-	-	3,327,207	3,238,009	-	-	3,238,009	
Total charges for services	- 281,858,897	7,506,581	-	289,365,478	256,639,581	7,164,328	-	263,803,909	
Lease and rental income	- 711,885	-	-	711,885	691,957	-	-	691,957	
Other	- 855,829	127	-	855,956	1,848,760	271	-	1,849,031	
Total operating revenues	- 283,426,611	7,506,708	-	290,933,319	259,180,298	7,164,599	-	266,344,897	
OPERATING EXPENSES									
Personal services	- 48,510,739	306,474	-	48,817,213	45,915,987	288,347	-	46,204,334	
Maintenance, operations, and contractual services		394,970	-	76,030,014	65,173,919	180,550	-	65,354,469	
Materials and supplies		53,408	-	13,459,031	11,984,477	78,702	-	12,063,179	
Depreciation		722,758	-	57,035,317	49,336,206	751,530	-	50,087,736	
Total operating expenses	- 193,863,965	1,477,610	-	195,341,575	172,410,589	1,299,129	-	173,709,718	
Operating income	- 89,562,646	6,029,098		95,591,744	86,769,709	5 965 470		92,635,179	
Operating income	- 89,502,040	0,029,098	-	95,591,744	80,709,709	5,865,470	-	92,035,179	
NON-OPERATING REVENUES (EXPENSES)									
Grant operating		-	-	-	28,734	-	-	28,734	
Investment income	- 9,294,545	705,908	-	10,000,453	10,713,413	574,736	-	11,288,149	
Interest on bonds	- (13,957,017)	(1,262,113)	-	(15,219,130)	(14,986,107)	(1,578,289)	-	(16,564,396)	
Bond insurance		(8,112)	-	(8,112)	-	(10,093)	-	(10,093)	
Arbitrage		(12,925)	-	(12,925)	-	(19,447)	-	(19,447)	
Oil and gas royalties	- 26,862	-	-	26,862	46,384	-	-	46,384	
Payments to City of Oklahoma City	- (4,824,686)	-	-	(4,824,686)	(5,080,264)	-	-	(5,080,264)	
Other revenue (expenses)	- 258,259	98,568	-	356,827	88,781	(5,256)	-	83,525	
Net non-operating expenses	- (9,202,037)	(478,674)	-	(9,680,711)	(9,189,059)	(1,038,349)	-	(10,227,408)	
Income before contributions and transfers	- 80,360,609	5,550,424	-	85,911,033	77,580,650	4,827,121	-	82,407,771	
CONTRIBUTIONS AND TRANSFERS									
Other capital contributions		-	-	-	34,481,807	-	-	34,481,807	
Total contributions and transfers		-	-	-	34,481,807	-	-	34,481,807	
Changes in net position	- 80,360,609	5,550,424	-	85,911,033	112,062,457	4,827,121	-	116,889,578	
Total net position, beginning	- 969,946,806	60,748,172	-	1,030,694,978	857,884,349	55,921,051	-	913,805,400	
Total net position, ending	- \$1 050 307 415	\$66,298,596	\$ -	\$1,116,606,011	\$969,946,806	\$60,748,172	\$ -	\$1,030,694,978	

STATEMENTS OF CASH FLOWS For the Years Ended June 30,

OKLAHOMA CITY WATER UTILITIES TRUST

		202	20		2019			
-	Water McGee Creek				Water			
	Water Utilities Trust	Authority	Eliminations	Consolidated	<u>Utilities Trust</u>	McGee Creek <u>Authority</u>	Eliminations	Consolidated
CASH FLOWS FROM OPERATING ACTIVITIES	<u></u>	<u></u>		<u></u>	<u></u>	<u></u>		<u></u>
Cash received from customers	\$275,619,723	\$7,454,493	\$ -	\$283,074,216	\$258,897,489	\$6,993,832	\$ -	\$265,891,321
Cash payments to suppliers for goods and services	(51,925,033)	(445,003)	-	(52,370,036)	(43,519,832)	(205,840)	-	(43,725,672)
Cash payments to employees and professional contractors for services-	-	(298,836)	-	(298,836)	-	(279,266)	-	(279,266)
Cash payments for internal services	(4,492,596)	-	-	(4,492,596)	(1,829,937)	-	-	(1,829,937)
Operating payments from City of Oklahoma City	1,315,000	-	-	1,315,000	1,050,000	-	-	1,050,000
Cost reimbursements from (to) other funds	(85,600,000)	-	-	(85,600,000)	(80,800,000)	-	-	(80,800,000)
Other cash receipts	1,174	64,798	-	65,972	5,605	29,314	-	34,919
Net cash provided by operating activities	134,918,268	6,775,452	-	141,693,720	133,803,325	6,538,040	-	140,341,365
CASH FLOWS FROM NON-CAPITAL FINANCING ACTIVITIE Non-financing payments to City of Oklahoma City	<u>s</u> (4,824,686)	_	_	(4,824,686)	(5,080,264)	_	_	(5,080,264)
Net cash used by non-capital financing activities	(4,824,686)			(4,824,686)	(5,080,264)		_	(5,080,264)
Act cash used by non-capital infancing activities	(4,024,000)	-	-	(4,824,080)	(3,000,204)	-	-	(3,000,204)
CASH FLOWS FROM CAPITAL AND CAPITAL RELATED								
FINANCING ACTIVITIES								
Proceeds from issuance of long-term debt and commercial paper	89,894,085	-	-	89,894,085	82,249,723	-	-	82,249,723
Payments for acquisition and construction of capital assets	(158,320,626)	(784,579)	-	(159,105,205)	(130,976,079)	(437,134)	-	(131,413,213)
Principal paid on long-term debt and commercial paper	(50,501,957)	(5,265,000)	-	(55,766,957)	(18,725,819)	(4,970,000)	-	(23,695,819)
Interest paid on long-term debt and commercial paper	(25,286,367)	(1,382,700)	-	(26,669,067)	(24,177,743)	(1,680,900)	-	(25,858,643)
Proceeds from sale of assets	304,903	19,414	-	324,317	439,161	-	-	439,161
Capital grants and contributions received	-	-	-	-	120,458	-	-	120,458
Other capital and capital related financing activities	1,250,000	-	-	1,250,000	-	-	-	-
Net cash used by capital financing activities	(142,659,962)	(7,412,865)	-	(150,072,827)	(91,070,299)	(7,088,034)	-	(98,158,333)
CASH FLOWS FROM INVESTING ACTIVITIES								
Purchase of investments	(534,210,445)	(26,237,188)	-	(560,447,633)	(485,987,927)	(32,512,865)	_	(518,500,792)
Proceeds from sale of investments	549,854,893	26,870,758	-	576,725,651	440,586,782	32,613,604	_	473,200,386
Investment income received	5,573,717	596,380	-	6,170,097	5,149,618	382,408	-	5,532,026
Purchased interest	4,883	-	-	4,883	(26,232)		-	(26,232)
Receipts from oil and gas royalties	26,862	-	-	26,862	36,142	-	-	36,142
Net cash provided (used) by investing activities	21,249,910	1,229,950	-	22,479,860	(40,241,617)	483,147	-	(39,758,470)
Net increase (decrease) in cash	8,683,530	592,537	-	9,276,067	(2,588,855)	(66,847)	-	(2,655,702)
Cash, beginning	23,056,601	128,345	-	23,184,946	25,645,456	195,192	-	25,840,648
Cash, ending	\$31,740,131	\$720,882	\$ -	\$32,461,013	\$23,056,601	\$128,345	\$ -	\$23,184,946

STATEMENTS OF CASH FLOWS

For the Years Ended June 30,

OKLAHOMA CITY WATER UTILITIES TRUST

		202	20		2019				
-	Water <u>Utilities Trust</u>	McGee Creek <u>Authority</u>	Eliminations	Consolidated	Water <u>Utilities Trust</u>	McGee Creek <u>Authority</u>	Eliminations	Consolidated	
RECONCILIATION OF OPERATING INCOME									
PROVIDED BY OPERATING ACTIVITIES TO NET CASH									
Operating income	\$89,562,646	\$6,029,098	\$ -	\$95,591,744	\$86,769,709	\$5,865,470	\$ -	\$92,635,179	
ADJUSTMENTS TO RECONCILE OPERATING INCOME									
PROVIDED BY OPERATING ACTIVITIES TO NET CASH									
Depreciation	56,312,559	722,758	-	57,035,317	49,336,206	751,530	-	50,087,736	
Non-operating revenue (expense)	1,174	71,274	-	72,448	31,565	6,829	-	38,394	
Changes in assets and liabilities:									
(Increase) decrease in accounts receivable	(4,526,957)	(42,150)	-	(4,569,107)	675,248	(3,071)	-	672,177	
(Increase) decrease in due from other funds	-	-	-	-	-	40,385	-	40,385	
(Increase) decrease in receivable from City of Oklahoma City	(380,034)	26,624	-	(353,410)	157,371	(115)	-	157,256	
(Increase) decrease in prepaid assets	175,384	8,112	-	183,496	(234,790)	11,128	-	(223,662)	
(Increase) decrease in intergovernmental receivable	-	(14,587)	-	(14,587)	(28,734)	12,392	-	(16,342)	
(Increase) decrease in Intergovernmental aliquot share receivable	-	(2,058,205)	-	(2,058,205)	-	(2,009,297)	-	(2,009,297)	
(Increase) decrease in other assets	(309,705)	-	-	(309,705)	(668,042)	-	-	(668,042)	
Increase (decrease) in accounts payable and accrued expenses	(1,553,250)	954	-	(1,552,296)	1,261,380	12,732	-	1,274,112	
Increase (decrease) in wages and benefits payable	-	(1,292)	-	(1,292)	-	1,871	-	1,871	
Increase (decrease) in due to other funds	-	2,021,511	-	2,021,511	(40,385)	1,841,715	-	1,801,330	
Increase (decrease) in payable to City of Oklahoma City	(4,359,756)	2,426	-	(4,357,330)	(3,204,451)	(742)	-	(3,205,193)	
Increase (decrease) in compensated absences	-	8,929	-	8,929	-	7,213	-	7,213	
Increase (decrease) in unearned revenue	(3,793)	-	-	(3,793)	(251,752)	-	-	(251,752)	
Total adjustments	45,355,622	746,354	-	46,101,976	47,033,616	672,570	-	47,706,186	
Net cash provided by operating activities	\$134,918,268	\$6,775,452	\$ -	\$141,693,720	\$133,803,325	\$6,538,040	\$ -	\$140,341,365	
NON-CASH INVESTING, CAPITAL,									
AND FINANCING ACTIVITIES									
Net increase (decrease) in fair value of investments	\$3,274,754	\$72,185	\$ -	\$3,346,939	\$4,641,597	(\$18,195)	\$ -	\$4,623,402	
Donated assets	-	-	-	-	34,364,122	-	-	34,364,122	
Total non-cash investing, capital,									
and financing activities	\$3,274,754	\$72,185	\$ -	\$3,346,939	\$39,005,719	(\$18,195)	\$ -	\$38,987,524	

This Page Left Intentionally Blank

Notes to Financial Statements

I. SUMMARY OF SIGNIFICANT ACCOUNTING POLICIES

I. A. INTRODUCTION

The accounting and reporting framework and the more significant accounting principles and practices are discussed in subsequent sections of this note. The remainder of the notes are organized to provide explanations, including required disclosures, of the Oklahoma City Water Utilities Trust (Consolidated Trust) financial activities for the fiscal years ended June 30, 2020 and 2019. Certain amounts from the prior year have been reclassified to conform to the current year presentation.

I. B. REPORTING ENTITY

Fund Types and Major Funds

Major Proprietary Funds

Oklahoma City Water Utilities Trust (OCWUT) Fund

Accounts for balances and transactions related to water and wastewater utilities operations, construction, contracting, related debt, and other matters requiring commitment for more than one fiscal year.

OCWUT was created as a public trust pursuant to Title 60 of the Oklahoma Statutes, section 176, et seq (Title 60). OCWUT was created on April 17, 1990, by renaming and replacing the Oklahoma City Municipal Improvement Authority (OCMIA) that had been established on August 1, 1960. The purpose of OCWUT, generally, is to provide financing, through loans and the issuance of revenue bonds or other debt instruments, for the construction and acquisition of water and wastewater facilities and other general improvements to and for the extension of the water and wastewater system serving the City. The provisions of the trust indenture, as amended, provide that OCWUT will lease or otherwise manage the related water and wastewater system. OCWUT will receive all revenues generated from the water and wastewater system to pay the debt service requirements on the revenue bonds or other debt instruments issued by OCWUT, plus costs and expenses incidental to operations and maintenance.

The City Manager, the Mayor, one Council person, and two citizens of the City who are appointed by the City Council serve as trustees of OCWUT. OCWUT does not have the power to levy taxes, but may, with City Council approval, fix, demand, and collect charges, rentals, and fees for the services and facilities of OCWUT. Although the City has no obligation for debt issued by OCWUT, the City must approve the issuance of debt.

McGee Creek Authority (MCA) Fund

Accounts for balances and transactions related to the purchase of water storage rights, related debt and operations of the McGee Creek Reservoir (Reservoir).

MCA is a public trust created pursuant to Title 60. MCA was established on August 1, 1977. The purpose of MCA is, generally, to act as the contracting party for acquiring land, constructing facilities, operating, and maintaining a water storage and transportation facility at the Reservoir. Recreation activities at the Reservoir are managed by the Oklahoma Department of Wildlife Conservation and the Oklahoma Tourism and Recreation Department. MCA does not manage recreation activities. The beneficiaries of MCA (Beneficiaries) are the City; City of Atoka, Oklahoma; Atoka County, Oklahoma; and the Southern Oklahoma Development Trust. The participants of MCA (Participants) are the Beneficiaries and OCWUT.

The Mayor of Atoka, Oklahoma; the Mayor of Oklahoma City, Oklahoma; the Chairman of the Board of County Commissioners of Atoka County, Oklahoma; the Chairman of the Board of Trustees of OCWUT; and the Chairman of the Board of the Southern Oklahoma Development Trust serve as Trustees for MCA. The Beneficiaries do not have an obligation for debt issued by MCA.

Component Unit

MCA

MCA was established to finance the purchase of water storage rights at the McGee Creek Reservoir for the benefit of OCWUT. MCA Trustees are the Mayors/Chairpersons of the respective participants.

MCA meets the criteria of a blended component unit of OCWUT because OCWUT is expected to fund the debt of MCA due to an agreement of support (OCWUT Agreement) between OCWUT and MCA dated October 11, 1979. The OCWUT Agreement details OCWUT's pledge of water utility revenues, not otherwise pledged or required by OCWUT. OCWUT is required to provide cash payments as needed to MCA to fund debt service requirements, operation and maintenance, extraordinary expenses and capital improvements, as well as funding to maintain the bond fund minimum required balance reserve. Additionally, MCA is a significant source of OCWUT's water supply. Therefore, MCA's balances and transactions are blended with OCWUT's in the Consolidated Trust annual financial statements.

MCA issues separate audited financial statements. Copies of MCA's financial statements may be obtained from the City's Finance Department, Accounting Services Division, at 100 N. Walker, Suite 300, Oklahoma City, Oklahoma 73102.

I. B. 1. RELATIONSHIP WITH THE CITY

Due to restrictions of the state constitution relating to the issuance of municipal debt, public trusts are created to finance City services with revenue bonds or other non-general obligation financing, and to provide for multi-year contracting. Financing services provided by these public trusts are solely for the benefit of the City.

Method of Reporting in the City's Comprehensive Annual Financial Report (CAFR)

The Consolidated Trust is presented as a component unit because OCWUT utility rates and fees are set by City ordinance and the City must approve all debt issuances of OCWUT and MCA. The Consolidated Trust is discretely presented because the majority of the Board of Trustees of OCWUT is not the same as the voting majority of the City Council.

The Consolidated Trust is a component unit of the City and is included in the City's CAFR. Copies of the City CAFR financial statements may be obtained from the City's Finance Department, Accounting Services Division, 100 N. Walker, Suite 300, Oklahoma City, OK 73102.

Trust Administration

All administrative functions are performed by City employees. MCA employees perform operational functions at the McGee Creek Reservoir. OCWUT transfers funds to the City for the cost of these services including MCA administration. MCA does not reimburse OCWUT for its share of these costs.

I. B. 2. BASIC FINANCIAL STATEMENTS

The basic financial statements include the statement of net position; the statement of revenues, expenses, and changes in net position; and the statement of cash flows. These statements report financial information for the Consolidated Trust as a whole.

I. B. 3. MEASUREMENT FOCUS, BASIS OF ACCOUNTING, AND FINANCIAL STATEMENT PRESENTATION

Generally Accepted Accounting Principles (U.S. GAAP)

The financial statements of the Consolidated Trust are prepared in accordance with accounting principles generally accepted in the United States (U.S. GAAP).

Measurement Focus, Basis of Accounting, and Financial Statement Presentation

The basic financial statements report using the economic resources measurement focus and the accrual basis of accounting. Revenues are recorded when earned and expenses are recorded when a liability is incurred, regardless of the timing of related cash flows.

Operating income includes revenues and expenses related to the primary, continuing operations of the Consolidated Trust. Principal operating revenues are charges to customers for sales or services. Principal operating expenses are the costs of providing goods or services and include administrative expenses and depreciation of capital assets. Other revenues and expenses are classified as non-operating in the financial statements.

I. C. BUDGET LAW AND PRACTICE

OCWUT

Oklahoma Statutes require the submission of financial information for public trusts to the governing body. However, legal budgetary control levels are not specified. Accordingly, OCWUT's budget is submitted to its governing body for approval. Appropriations are recorded and available to pay expenses as revenue is received in cash. Budgetary control is exercised on a project-length basis. Therefore, appropriations are carried forward each year until projects are completed. Management's policy prohibits expenses to exceed appropriations. Management may transfer appropriations within OCWUT without governing body approval.

MCA

MCA submits financial information to it's governing body, however, appropriations are not recorded. Management's policy prohibits disbursements which exceed available cash.

I. D. POLICIES RELATED TO ASSETS, DEFERRED OUTFLOWS OF RESOURCES, LIABILITIES, DEFERRED INFLOWS OF RESOURCES, AND FUND EQUITY

I. D. 1. IMPLEMENTATION OF NEW ACCOUNTING STANDARDS

In May of 2020, the Governmental Accounting Standards Board (GASB) issued statement number 95, Postponement of the Effective Dates of Certain Authoritative Guidance, effective immediately to provide temporary relief to governments and other stakeholders in light of the COVID-19 pandemic. Certain Statements that first became effective after June 15, 2018 and later have been postponed by one year up to 18 months depending upon the pronouncement. The Consolidated Trust has elected to postpone implementation of GASB statement number 84 Fiduciary Activities and GASB statement number 90 Majority Equity Interests to fiscal year 2021.

I. D. 2. CASH AND INVESTMENTS

OCWUT's governing board has formally adopted an investment policy (OCWUT Investment Policy) different from the City's investment policy. Unrestricted investments are managed by the City Treasurer. Management of the restricted investments is performed in accordance with applicable bond indentures and at the direction of trustee bank trust departments.

The MCA governing board has not formally adopted deposit and investment policies other than applicable deposit and investment policies specified in the bond indenture and state law.

Investments are reported at fair value determined by quoted market prices except for guaranteed investment contracts which are carried at cost. Cash deposits are reported at carrying amount, which approximates fair value.

Fair value is defined as the price that would be received to sell an asset or paid to transfer a liability (i.e., the "exit price") in an orderly transaction between market participants at the measurement date.

Accounting guidance establishes a consistent framework for measuring fair value and establishes a fair value hierarchy based on the observability of inputs used to measure fair value. These different levels of valuation hierarchy are described as follows:

Level 1 - Quoted prices in active markets for identical assets or liabilities.

Level 2 - Quoted prices for similar assets or liabilities in active markets or inputs other than quoted prices that are observable.

Level 3 - Significant unobservable prices or inputs.

An investment's categorization within the valuation hierarchy is based upon the lowest level of input that is significant to the fair value measurement.

I. D. 3. RECEIVABLES AND UNCOLLECTIBLE ACCOUNTS

Significant receivables include amounts due from customers for utility services and amounts due from Participants and surrogates or designees of Participants for actual water usage. Unbilled accounts receivable represent amounts recognized as revenue for which invoices have not yet been sent to customers. Unbilled receivables are calculated as a ratio of days of the total billing period for water meters read after year-end. Accounts receivable are reported net of an allowance for uncollectible accounts and revenues net of uncollectibles. The allowance amount is estimated using accounts receivable past due more than 90 days.

I. D. 4. PREPAIDS

Prepaids are payments to vendors that benefit future reporting periods and are reported on the consumption basis. Noncurrent prepaids benefit periods beyond the following 12 month period. Payments to vendors that are less than \$5,000 are considered di minimus and are reported with expenses/expenditures in the year of payment.

I. D. 5. RESTRICTED ASSETS

Certain assets are restricted for capital projects funded through long-term debt and debt service reserves. Restricted deposits and investments are also legally restricted for the payment of currently maturing debt service and capital projects.

When both restricted and unrestricted resources are available for use, it is the Consolidated Trust's policy to use restricted resources first, then unrestricted resources as needed.

I. D. 6. INTERFUND BALANCES

Balances between OCWUT and MCA that represent lending/borrowing arrangements outstanding at the end of the fiscal year are reported as due to/from other funds (i.e., the current portion of interfund loans) or advances to/from other funds (i.e., the non-current portion of interfund loans). Balances between OCWUT and MCA are eliminated on the statement of net position.

Balances between OCWUT and the City that represent lending/borrowing arrangements outstanding at the end of the fiscal year are reported as payable to the primary government and receivable from the primary government, depending on the nature of related transactions. Balances between OCWUT and component units of the City are reported as payable to component units or receivable from component units.

City employees perform certain administrative and management services for OCWUT. Reimbursements for the costs of these services, which includes salaries, pension, and other post-employment benefits are included with payments to the primary government. The payable to primary government represents the unfunded liabilities of the City Funds.

I. D. 7. CAPITALIZED INTEREST

Interest costs incurred on commercial paper and tax-exempt bonds from which proceeds were used to finance the construction of assets are capitalized during the construction period.

I. D. 8. CAPITAL ASSETS, DEPRECIATION, AND AMORTIZATION

Capital assets are stated at cost. Generally, assets costing \$10,000 or more are capitalized as purchases and construction outlays occur. Depreciation and amortization is computed on the straight line method over the estimated useful life of the asset, as follows:

Buildings	10 - 50
Improvements	10 - 50
Mobile Equipment, Furniture, Machinery, and Equipment	5 - 20

Costs incurred during construction of long-lived assets are recorded as construction in progress and are not depreciated until placed in service. Interest is capitalized as a component of capital assets constructed.

Maintenance and repairs are charged to operations, while renewals and betterments are capitalized. When capital assets are disposed, the cost and applicable accumulated depreciation are removed from the respective accounts and the resulting gain or loss is recorded in non-operating revenues (expenses).

I. D. 9. BOND DISCOUNT/PREMIUM AND DEFERRED AMOUNTS ON REFUNDING

Bond discounts and premiums are capitalized and amortized over the term of the respective bonds using a method that approximates the effective interest method. Deferred charges on refunding of bonds results from a difference in the carrying value of refunded debt to its reacquisition price. The amounts are deferred and amortized over the shorter of the life of the refunded or refunding debt.

I. D. 10. DEFERRED OUTFLOWS OF RESOURCES AND DEFERRED INFLOWS OF RESOURCES

In addition to assets and liabilities, the statement of net position may report separate sections of deferred outflows of resources and deferred inflows of resources. Deferred outflows of resources represent a consumption of net position that applies to a future period which will not be recognized as an outflow of resources until that time. Deferred inflows of resources represent an acquisition of net position that applies to a future period which will not be recognized as an inflow of resources until that time.

I. D. 11. COMPENSATED ABSENCES

Compensated absences represent the accrued vested vacation and sick leave benefits attributable to full-time MCA employees based on the personnel policies of MCA.

I. D. 12. RISK MANAGEMENT

The Consolidated Trust's risk management activities are recorded in the City Risk Management Fund and the Oklahoma City Municipal Facilities Authority (OCMFA) Services Fund. The purpose of these funds is to administer property and liability insurance programs of the City, in which the Consolidated Trust participates. These funds account for the risk financing activities of the Consolidated Trust and constitute a transfer of risk from the Consolidated Trust. OCWUT pays premiums through the City Water and Wastewater fund and has no other costs or liabilities related to risk management activities. Costs and liabilities for commercial insurance, stop-loss insurance, and claims paid are recorded in the City Risk Management Fund and the OCMFA Services Fund.

Significant losses are covered by commercial insurance for the property and liability programs. The City offers several different employee health and life options which, except for the indemnity health plan are fully insured. The self-insured indemnity health plan is covered by stop-loss coverage. Settlement amounts have not exceeded insurance coverage for the current year or the three prior years.

On March 11, 2020, the World Health Organization declared COVID-19 a global pandemic and recommended worldwide mitigation measures. The extent of COVID-19's effect on OCWUT's operational and financial performance will depend on future developments, including the duration, spread and intensity of the pandemic, all of which are uncertain and difficult to predict considering the rapidly evolving landscape. As a result, it is not currently possible to ascertain the overall impact of COVID-19 on the operations. The pandemic and the resulting economic constraints has resulted in a small increase in the amount of unpaid accounts receivable. The allowance for doubtful accounts as a percentage of billed revenues is 1.9% and 0.8% at June 30, 2020 and 2019, respectively.

I. D. 13. FUND EQUITY

Net Position

Net position invested in capital assets, net of related debt, and legally restricted amounts are reported separately from unrestricted net position.

Net Investment in Capital Assets

The amount reported is calculated as total capital assets less accumulated depreciation and outstanding debt used to purchase the assets, net of unspent portions. Unspent portions of bonds payable, along with any amounts used to fund debt reserves, are included with restricted net position.

Restricted Net Position

Amounts reported as restricted for debt service include those amounts held in restricted accounts as required by the debt instrument. Restricted amounts held to pay bond interest are reduced by accrued interest payable. Net position restricted for capital projects include unspent debt proceeds legally restricted for capital outlays. Restricted net position also includes purpose restrictions from enabling legislation and other external sources.

I. D. 14. USE OF ESTIMATES

The preparation of financial statements in conformity with U.S. GAAP requires management to make estimates and assumptions that affect certain reported amounts and disclosures; accordingly, actual results could differ from those estimates.

I. E. MAJOR REVENUES

OCWUT

The major revenues for OCWUT consist of water and wastewater charges to the citizens of Oklahoma City and certain other entities within the Oklahoma City area. Other revenues are generated by recreational facilities located at Lake Hefner, Lake Stanley Draper, and Lake Overholser reservoirs.

MCA

Aliquot share revenues represent revenues collected by MCA or collectible from Participants. The OCWUT aliquot share payments are reported as transfers. The MCA trust indenture assigns the aliquot shares of the Participants and details the requirements of the Participants to fund MCA cash requirements based on the aliquot share ratio.

I. F. TAX STATUS

OCWUT and MCA are exempt from Federal and state income taxes under Section 115 of the Internal Revenue Code for any trade or business related to the tax-exempt purpose or function.

I. G. RETAINAGES

It is the policy of the Consolidated Trust to retain a percentage of construction contracts until a completed project has been accepted by the Trustees. Contractors may request to opt out of this retainage by providing a certificate of deposit to the City. The City holds the certificate of deposit and the Consolidated Trust retains the risk of incurring costs related to a contractor's failure to perform. However, in the event of non-performance, the City would call the certificate and pay the proceeds to the Consolidated Trust to cover any costs incurred. The Consolidated Trust does not record the effect of holding the certificates of deposit.

II. ASSETS AND DEFERRED OUTFLOWS

II. A. DEPOSITS AND INVESTMENTS

Deposits

Custodial credit risk for deposits is the risk that in the event of a bank failure, Consolidated Trust deposits may not be returned or the Consolidated Trust will not be able to recover collateral securities in the possession of an outside party. The OCWUT Investment Policy requires deposits to be 110 percent secured by collateral valued at market or par, whichever is lower, less the amount covered by the Federal Deposit Insurance Corporation (FDIC). Deposited funds may be invested in certificates of deposit in institutions with an established record of fiscal health and service, as determined by a rating of C minus or above by independent rating agencies. Collateral agreements must be approved prior to deposit of funds as provided by law. The City Council approves and designates a list of authorized depository institutions based on evaluation of solicited responses and certifications provided by financial institutions and recommendations of the City Treasurer. Custodial credit risk for deposits is not addressed by bond indentures. Bond indentures require that restricted deposits be maintained by the trustee bank specified in the indenture. MCA has not adopted a policy addressing custodial credit risk.

At June 30, 2020 and 2019, the Consolidated Trust's cash, less the amount of Federal deposit insurance, is insured or collateralized with securities held by OCWUT, MCA, or the City.

Investments

The Consolidated Trust invests in various investment securities. Investment securities are exposed to various risks such as interest rate risk and credit risk. Due to the level of risk associated with certain investment securities, it is at least reasonably possible that changes in the values of investment securities will occur in the near term and that such changes could materially affect the Consolidated Trust's financial position. Because the values of individual investments fluctuate with market conditions, the amount of losses that will be recognized in subsequent periods, if any, cannot be determined.

	2020							
		Fair Value/					Average	Weighted
		Carrying	Level 1	Level 2	Level 3	Measured at	Credit Quality/	Average
	Cost	Amount	Inputs	Inputs	Inputs	<u>NAV (1)</u>	Ratings (2)	(months) (3)
Federal								
obligations	\$70,507,682	\$71,738,835	\$ -	\$71,738,835	\$ -	\$ -	AA/Aaa	12.77
Money								
market (4)(5)	66,816,517	66,816,517	66,816,517	-	-	-	AAA/Aaa	1.31
Fannie Mae	20,704,560	21,246,900	-	21,246,900	-	-	AA/Aaa	9.17
U.S. Treasury								
Bills	1,861,555	1,907,154	-	1,907,154	-	-	N/A	6.13
U.S. Treasury								
notes	134,496,678	137,363,160	-	137,363,160	-	-	AAA/Aaa	13.67
Guaranteed								
investment								
contract (4)	6,652,500	6,652,500					A/A1	30.53
Total								
investments	<u>\$301,039,492</u>	<u>\$305,725,066</u>	<u>\$66,816,517</u>	<u>\$232,256,049</u>	<u>s -</u>	<u>s -</u>		

	2019							
		Fair Value/					Average	Weighted
		Carrying	Level 1	Level 2	Level 3	Measured at	Credit Quality/	Average
	Cost	Amount	Inputs	Inputs	Inputs	<u>NAV (1)</u>	Ratings (2)	(months) (3)
Federal								
obligations	\$98,175,763	\$98,748,938	\$ -	\$98,748,938	\$ -	\$ -	AA/Aaa	16.98
Money								
market (4)(5)	72,211,189	72,211,189	72,211,189	-	-	-	AAA/Aaa	0.94
Fannie Mae	30,662,380	30,927,651	-	30,927,651	-	-	AA/Aaa	16.80
U.S. Treasury								
Bills	438,744	442,236	-	442,236	-	-	N/A	3.40
U.S. Treasury								
notes	108,325,298	109,673,629	-	109,673,629	-	-	AAA/Aaa	19.40
Guaranteed								
investment								
contract (4)	6,652,500	6,652,500		_			A1/A	42.73
Total								
investments	<u>\$316,465,874</u>	<u>\$318,656,143</u>	<u>\$72,211,189</u>	<u>\$239,792,454</u>	<u>s -</u>	<u>\$ -</u>		

(1) The net asset value (NAV) is a practical expedient to estimate fair value.

(2) Ratings are provided where applicable to indicate associated credit risk.

(3) Interest rate risk is estimated using weighted average months to maturity.

(4) Cost approximates fair value.

(5) Consists solely of U.S. Treasury securities.

Fair Value Measurement

The following is a description of the valuation methodologies used for assets measured at fair value in the tables above. There have been no changes in the methodologies used at June 30, 2020 and 2019.

An investment's categorization within the valuation hierarchy is based upon the lowest level of input that is significant to the fair value measurement. Valuation techniques maximize the use of relevant observable inputs and minimize the use of unobservable inputs.

Federal obligations consist of Federal Home Loan Bank, Freddie Mac, and Fannie Mae notes. These securities use pricing models that maximize the use of observable inputs for similar securities and are valued at level 2. U.S. Treasury notes use similar pricing models and are also valued at level 2.

MCA's guaranteed investment contracts securities are valued at cost. They are considered nonparticipating contracts with redemption terms that do not consider market rates.

Money market funds are reported at cost which approximates fair value, are traded on active markets at quoted prices, and are valued at level 1.

OCWUT Investment Policy

OCWUT Trustees adopted a separate investment policy in addition to the investment provisions of bond indentures. OCWUT funds may be invested in: (1) direct obligations of the U.S. government, its agencies or instrumentalities, the payment of which the full faith and credit of the U.S. government is pledged; (2) obligations of the Government National Mortgage Association, Federal National Mortgage Association, or Federal Home Loan Mortgage Corporation, or any Federal farm credit bank, Federal land bank, or Federal home loan bank notes or bonds; (3) collateralized or insured certificates of deposit and other evidences of deposits at banks, savings and loan associations, and credit unions located in the City when secured by appropriate collateral; (4) repurchase agreements that have underlying collateral of obligations of the U.S. government, its agencies, and instrumentalities; and (5) money market funds regulated by the Securities and Exchange Commission which consist of authorized domestic securities with restrictions as specified in state law.

OCWUT may not invest in reverse repurchase agreements, derivative instruments created from, whose value depends on, or is derived from, the value of one or more underlying assets or indices of asset values and/or has no call options prior to OCWUT's desired maturity or is a variable rate instrument. Collateralization is further restricted to permitted investments shown in items (1) and (2) above.

The OCWUT Investment Policy provides that to the extent practicable, investments are matched with anticipated cash flows. Investments are diversified to minimize the risk of loss resulting from over-concentration of assets in a specific maturity period, a single issuer, or an individual class of securities. Unless matched to a specific cash flow, investments are not made in securities maturing more than five years from the date of purchase. Certificates of deposit may not be purchased with maturities greater than 365 days from date of purchase.

Concentration of credit risk is the risk of loss attributed to the magnitude of OCWUT's investments in a single issuer. Cumulatively, portfolios may not be invested in any given financial institution in excess of 5% of such institution's total assets. Additionally, no more than 5% of the OCWUT's total portfolio may be placed with any single financial institution with the exception of repurchase agreements and money market funds. U.S. government securities, State and Local Government Series (SLGS), and City judgments are excluded from these restrictions.

NOTES TO FINANCIAL STATEMENTS June 30, 2020 and 2019

Investment Type Li	mitations	Maturity Limitations			
Percentage of Total Invested Principal		Percentage of Total Invested Principal			
	<u>Maximum % (2)</u>		<u>Maximum % (4)</u>		
Repurchase agreements	100%	0-1 year	100%		
U.S. Treasury securities (3)	100	1-3 years	90		
Certificates of deposit	50	3-5 years	90		
Money market funds	100				
Savings accounts	100				

(1)

(1) Specifically matched cash flows are excluded.

(2) For investments listed, there is no minimum percentage specified under the policy.

(3) Includes SLGS.

(4) For maturities limited to 0-1 year, the minimum percentages allowed under the policy are 5-25%.

OCWUT's investment policy also allows surplus cash, certificates of deposit, and repurchase agreements to be collateralized with securities with longer maturities if such maturity does not exceed ten years.

Bond Indenture Restrictions

Credit risk is the risk that an issuer or other counterparty to an investment will not fulfill its obligations. The general bond indentures of OCWUT and MCA prescribe investing in (1) direct obligations unconditionally guaranteed by the U.S.; (2) bonds or debentures payable in cash issued by the following Federal agencies: (a) Export Import Bank of the U.S., (b) Federal Financing Bank, (c) Farmer's Home Administration, (d) Federal Housing Administration, (e) Maritime Administration, (f) Public Housing Authorities, and (g) Government National Mortgage Association; (3) investments fully insured by Federal deposit insurance: (a) certificates of deposit, (b) savings accounts, (c) deposit accounts, and (d) depository receipts; (4) certificates of deposit in excess of Federal deposit insurance properly secured by collateral security consisting of obligations described in (1) and (2) above; (5) commercial paper; (6) money market funds; (7) shares of mutual funds; and (8) investment agreements.

OCWUT

Concentration of credit risk is the risk of loss attributed to the magnitude of OCWUT's investment in a single issuer. Interest rate risk is the risk that changes in interest rates will adversely affect the fair value of an investment. Investments held for longer periods are subject to increased risk of adverse interest rate changes. The bond indenture provides that investments mature not later than the respective dates, as estimated, when the monies in said funds and accounts shall be required for the purposes intended, but in no event more than six months for the interest account, twelve months for the principal account and sixty months for the renewal and replacement account and the bond reserve account.

The general bond indenture for the OCWUT water revenue bonds requires the use of trust accounts. The interest and principal bond accounts are used to segregate resources accumulated for debt service payments over the next twelve months. The bond reserve account is used for proceeds of revenue bond issuances set aside to pay the final year of debt service.

MCA

Concentration of credit risk is the risk of loss attributed to the magnitude of the MCA's investment in a single issuer. Interest rate risk is the risk that changes in interest rates will adversely affect the fair value of an investment. Investments held for longer periods are subject to increased risk of adverse interest rate changes. The bond indenture provides that investments mature in no more than twelve months, depending on the purpose of the funds and the requirements of the account in which funds are deposited. This provision does not apply to the reserve fund which includes a guaranteed investment contract that is 105% collateralized with government backed securities.

The general bond indenture for the MCA Water Revenue Bonds requires the use of trust accounts. The interest and principal bond accounts are used to segregate resources accumulated for debt service payments over the next twelve months. The bond reserve account is used for proceeds of revenue bond issuances set aside to pay the final year of debt service.

Investments Held by Others

For investments, custodial credit risk is the risk that, in the event of the failure of the counterparty, OCWUT and MCA will not be able to recover the value of its investments or collateral securities in the possession of an outside party. The OCWUT Investment Policy provides that investment collateral is held by a third party custodian with whom the City has a current custodial agreement in OCWUT's or the City's name or be held in the name of both parties by the Federal Reserve Bank servicing Oklahoma. Investments are insured or registered with securities held by OCWUT. MCA has not adopted policies addressing custodial credit risk, concentration of credit risk, or interest rate risk for deposits or investments other than restrictions specified in the bond indenture applicable to restricted accounts.

Compliance with State Requirements

OCWUT and MCA investment practices are more restrictive than the requirements of Oklahoma law found in Title 60 of the Oklahoma Statutes and the standards of the Oklahoma Uniform Prudent Investor Act defined by Title 60 of the Oklahoma Statutes. These statutes require public trusts to consider the purposes, terms, distribution requirements, and other circumstances of the Consolidated Trust and to exercise reasonable care, skill, and caution. Investment decisions must be evaluated not in isolation, but in the context of the trust portfolio as a whole and as a part of the overall investment strategy having risk and return objectives reasonably suited to the Trust.

Restricted Deposits and Investments

Bond indentures require the use of trust accounts. The bond accounts are used to segregate resources accumulated for debt service payments over the next twelve months. The bond operating revenue account is used to receive gross revenues. The construction accounts are used for proceeds of commercial paper that is restricted for use in construction and new projects funded by initial bond proceeds. The bond reserve account is used for proceeds of revenue bond issuances set aside to make up potential future deficiencies in the bond accounts, or to make the final bond principal and interest payments.

	202	20	20	19
	OCWUT	MCA	OCWUT	MCA
Commercial paper construction account	\$247,584	\$ -	\$341,702	\$ -
Debt principal and interest accounts	24,777,378	3,538,147	25,647,167	3,566,646
Bond reserve	35,849,547	6,876,158	36,027,361	6,875,647
State revolving fund project account	384	-	367	-
	\$60,874,893	\$10,414,305	\$62,016,597	\$10,442,293

II. B. RECEIVABLES AND UNCOLLECTIBLE ACCOUNTS

OCWUT

	2020	2019
Accounts receivable	\$41,355,320	\$33,575,275
Less: allowance for uncollectible accounts	(5,380,670)	(2,127,582)
Net accounts receivable	\$35,974,650	\$31,447,693
Affect on revenues for change in uncollectibles	(\$3,253,088)	(\$1,096,217)

MCA

Receivables of \$74,535 and \$32,385 at June 30, 2020 and 2019, respectively, include billings for aliquot share services provided by MCA to surrogates and designees of the Participants and non-operating revenues. These receivables are due in less than one year. Since there are no delinquencies associated with these accounts, no allowance for uncollectible amounts has been accrued at June 30, 2020 and 2019.

II. C. PREPAIDS

Prepaids are payments to vendors that benefit future reporting periods and are also reported on the consumption basis. As of June 30, 2020 and 2019, the Consolidated Trust had prepaid items totaling \$567,104 and \$750,600, respectively.

	2020	2019
Memberships and dues	\$16,913	\$18,947
Software licenses and support	264,849	432,286
Other	<u>285,342</u>	299,367
	<u>\$567,104</u>	<u>\$750,600</u>

II. D. INTERGOVERNMENTAL RECEIVABLE

Receivable from The Chickasaw and Choctaw Nations

OCWUT is acting as the escrow agent for the Atoka and Sardis Lake conservation projects fund. At June 30, 2020 and 2019, OCWUT reported a receivable from the Chickasaw and Choctaw Nations of \$3,750,000 and \$5,000,000, respectively.

Receivable from the Federal Emergency Management Agency (FEMA)

OCWUT received \$830,231 during 2018 from FEMA related to the May 2015 flooding. The state match receivable balance was \$167,105 at June 30, 2020 and 2019.

Receivable from the United States Department of the Interior Bureau of Reclamation (Bureau)

Every year MCA performs minimal maintenance tasks for the Bureau. Charges to the Bureau for these services are based on agreed upon rates. MCA had amounts receivable from the Bureau for services provided in 2020 and 2019 of \$75,109 and \$60,522, respectively.

Receivable from the Oklahoma Department of Transportation (ODOT)

OCWUT prefunds engineering costs for several ODOT constructed projects. Once the project is complete, ODOT reimburses OCWUT for the engineering costs. OCWUT reported a receivable balance of \$419,032 at June 30, 2020 and \$262,232 at June 30, 2019.

Aliquot Share Receivable

In August 1992 the MCA trust indenture was amended to define the relationship between MCA and Participants including OCWUT. Payment of the aliquot share of the costs affords the Participants the right to store and transport water they are permitted to use. The portion of funds paid or transferred to MCA by the Participants for aliquot shares are a period cost. Unpaid aliquot share balances from the Participants are cumulative and recorded as non-current receivables in MCA. Payments to MCA from Participants reduce the amounts receivable from Participants for outstanding aliquot share payments receivable.

II. E. OTHER ASSETS

Advance Funded Costs

OCWUT Tinker Air Force Base Advance Funded Costs

On May 8, 2014, the Trust contracted with MWH Americas, Inc. to provide consulting services for the municipalization of Tinker Air Force Base's water and wastewater utilities. The consulting services were ongoing at June 30, 2020 and 2019; however, no formal agreement with Tinker Air Force Base was in effect. The balance at June 30, 2020 and June 30, 2019 was \$2,862,687 and \$2,552,982 respectively.

Non-Current Receivables

OCWUT Receivable From Gaillardia Golf Course, LLC

An agreement between the Trust and Gaillardia Golf Course, LLC (Gaillardia) to construct, operate and maintain a recycled water system to irrigate the Gaillardia Golf Course was entered into in 1996. Prior to completing the construction, the agreement was amended to a recycled water sales contract and the related asset, valued at \$617,688, was donated to the City and OCWUT. A new agreement was entered into in 2008 between Gaillardia and the Trust to recover the additional costs to the Trust for constructing ultraviolet and chlorination treatment facilities needed to comply with changes in the environmental regulations. A note receivable was recorded to recognize the unreimbursed costs.

On April 16, 2013, a new agreement between OCWUT and Gaillardia was made for the sale and purchase of recycled water and for settlement of all prior claims. The agreement was made effective January 1, 2013, for financial purposes, and effectively terminated all prior agreements and obligations. At June 30, 2020, the remaining balance payable to OCWUT is in negotiations.

OCWUT Security Deposit for 500 West Main Building Rental

On June 19, 2018, OCWUT entered into an agreement with 500 West Main LLC to lease commercial office space at 500 West Main Street to meet the office space requirements of the Utilities Department from June 19, 2018 through June 30, 2023. The lease required a security deposit of \$9,806 that was paid in fiscal year 2019, and is refundable when the lease expires.

Non-Current Prepaids

Prepaids are recorded when purchased and expensed when used. Prepaids consist of memberships and dues, subscriptions, bond insurance, and maintenance support agreements. Non-current prepaids will be expensed in periods beyond the twelve month period subsequent to the reporting date. As of June 30, 2020 and 2019, the non-current prepaid balances were \$85,561 and \$215,426, respectively.

NOTES TO FINANCIAL STATEMENTS June <u>30, 2020 and 2019</u>____

II. F. CAPITAL ASSETS

Changes in Capital Assets

	2020							
	Capital Assets, not depreciated				Capital Assets, depreciated			
					Improvements	Furniture,		Total
	Land and Water	Construction			Other Than	Machinery, &		Capital
	Storage Rights	In Progress	Total	Buildings	Buildings	Equipment	Total	Assets, net
CAPITAL ASSETS								
Balance, June 30, 2019	\$122,283,892	\$219,023,599	\$341,307,491	\$100,998,025	\$1,473,326,501	\$147,060,987	\$1,721,385,513	\$2,062,693,004
Increases	283,557	149,842,236	150,125,793	227,165	2,826,229	14,046,010	17,099,404	167,225,197
Decreases	-	-	-	-	(74,208)	(1,134,167)	(1,208,375)	(1,208,375)
Transfers	-	(55,939,858)	(55,939,858)	_	<u>53,897,766</u>	2,042,092	<u>55,939,858</u>	
Balance, June 30, 2020	122,567,449	312,925,977	435,493,426	101,225,190	1,529,976,288	162,014,922	1,793,216,400	2,228,709,826
ACCUMULATED DEPRECIATIO	<u>N</u>							
Balance, June 30, 2019				50,736,283	506,307,236	80,188,423	637,231,942	637,231,942
Increases				1,787,716	41,620,008	13,627,593	57,035,317	57,035,317
Decreases				_	(26,385)	<u>(1,133,936)</u>	<u>(1,160,321)</u>	<u>(1,160,321)</u>
Balance, June 30, 2020				52,523,999	547,900,859	92,682,080	693,106,938	693,106,938
Capital Assets, net	<u>\$122,567,449</u>	\$312,925,977	<u>\$435,493,426</u>	<u>\$48,701,191</u>	<u>\$982,075,429</u>	<u>\$69,332,842</u>	<u>\$1,100,109,462</u>	<u>\$1,535,602,888</u>

	2019							
	Capital Assets, not depreciated			Capital Assets, depreciated				
					Improvements	Furniture,		Total
	Land and Water	Construction			Other Than	Machinery, &		Capital
	Storage Rights	In Progress	Total	Buildings	Buildings	Equipment	Total	Assets, net
CAPITAL ASSETS								
Balance, June 30, 2018	\$122,033,836	\$194,836,558	\$316,870,394	\$87,243,359	\$1,387,300,395	\$118,367,069	\$1,592,910,823	\$1,909,781,217
Increases	250,056	106,373,362	106,623,418	380,756	5,475,232	50,402,535	56,258,523	162,881,941
Decreases	-	-	-	(140,836)	(170,719)	(9,658,599)	(9,970,154)	(9,970,154)
Transfers		(82,186,321)	(82,186,321)	13,514,746	80,721,593	(12,050,018)	82,186,321	_
Balance, June 30, 2019	122,283,892	219,023,599	341,307,491	100,998,025	<u>1,473,326,501</u>	147,060,987	1,721,385,513	2,062,693,004
ACCUMULATED DEPRECIATIO	<u>N</u>							
Balance, June 30, 2018				49,293,414	467,796,926	79,644,791	596,735,131	596,735,131
Increases				1,510,164	38,596,895	9,980,677	50,087,736	50,087,736
Decreases				(67,295)	(86,585)	(9,437,045)	(9,590,925)	(9,590,925)
Balance, June 30, 2019				50,736,283	506,307,236	80,188,423	637,231,942	637,231,942
Capital Assets, net	<u>\$122,283,892</u>	<u>\$219,023,599</u>	<u>\$341,307,491</u>	<u>\$50,261,742</u>	<u>\$967,019,265</u>	<u>\$66,872,564</u>	<u>\$1,084,153,571</u>	<u>\$1,425,461,062</u>

Depreciation Expense

Depreciation expense of \$57,035,317 in fiscal year 2020 and \$50,087,736 in 2019 was charged to the Consolidated Trust's utilities function.

Capitalized Interest

OCWUT

2020)	2019)
Total Interest	Capitalized	Total Interest	Capitalized
Costs Incurred	Interest	Costs Incurred	<u>Interest</u>
<u>\$25,106,562</u>	<u>\$8,402,795</u>	<u>\$24,252,746</u>	<u>\$6,395,943</u>

MCA

MCA had interest costs in 2020 and 2019 of \$1,262,113 and \$1,578,289, respectively. MCA has no investments restricted for construction and there was no capitalized interest.

II. G. DEFERRED OUTFLOW

Deferred Amount on Bond Refunding

Deferred charges on refunding of bonds results from a difference in the carrying value of refunded debt to its reacquisition price. The amounts are deferred and amortized over the shorter of the life of the refunded or refunding debt.

Original Bond Issue	Refunding Bond Issue	2020	2019
OCWUT Series 2009A Bonds	OCWUT Series 2016 Bonds	\$3,531,909	\$3,667,752
OCWUT Series 2004 and 2008 Bonds	OCWUT Series 2013 Bonds	<u>6,875,698</u>	7,201,817
		<u>\$10,407,607</u>	<u>\$10,869,569</u>

III. LIABILITIES

III. A. UNEARNED REVENUES

Unearned Revenues

	2020	2019
CURRENT		
Land and Property Rentals	\$57,761	\$55,517
Tower Rentals	<u>62,321</u>	<u>63,294</u>
	120,082	118,811
NON-CURRENT		
Tower Rentals	<u> </u>	<u>5,064</u>
	<u>\$120,082</u>	<u>\$123,875</u>

3010

III. B. COMMERCIAL PAPER

Commercial Paper

On January 17, 2006, OCWUT established a commercial paper program authorizing the issuance of tax-exempt commercial paper notes with letter of credit security. On May 26, 2020 OCWUT approved a resolution authorizing the commercial paper program to an amount not to exceed \$350 million in principal of tax-exempt commercial paper notes at any one time and not to exceed \$700 million in total aggregate principal amount issued. The commercial paper program provides interim financing for OCWUT's ongoing capital program. Maturity of commercial paper may range from 1 to 270 days, depending on market conditions at the time of issue.

During fiscal year 2020, new commercial paper issuances totaled \$7,000,000. In 2019, new commercial paper issuances totaled \$18,500,000. The total outstanding balance at June 30, 2020 and 2019, was \$38,000,000 and \$31,000,000, respectively, and the weighted average interest rate for the year was 1.25% and 1.49%, respectively.

2020

Commercial Paper Changes in Short-Term Debt

	2020	2019
Beginning Balance July 1,	\$31,000,000	\$12,500,000
Issuances	7,000,000	18,500,000
Balance June 30,	<u>\$38,000,000</u>	<u>\$31,000,000</u>

III. C. INTERGOVERNMENTAL PAYABLE

Payable to Atoka and Sardis Conservation Projects Fund

During 2017, OCWUT entered into an agreement with the Chickasaw Nation, the Choctaw Nation and the State of Oklahoma to create the Atoka and Sardis conservation projects fund for the benefit of Atoka and Sardis Lake areas. OCWUT is acting as the escrow agent. At June 30, 2020, the amount in the Atoka and Sardis Lake conservation projects fund consists of \$6,250,000 deposited by OCWUT and a \$3,750,000 receivable from the Chickasaw and Choctaw Nations. At June 30, 2019, the amount in the Atoka and Sardis Lake conservation projects fund consists of \$5,000,000 deposited by OCWUT and a \$3,750,000 receivable from the Chickasaw and Choctaw Nations.

Payable to the Oklahoma Department of Transportation (ODOT)

During 2017, ODOT took over the bidding and construction of the Oklahoma City Boulevard. OCWUT agreed to reimburse ODOT for the construction costs once the project was completed. OCWUT reported a payable balance of \$112,115 at June 30, 2020.

Arbitrage Compliance

Proceeds from tax-exempt bonds issued after September 1, 1986, are subject to the 1986 Tax Reform Act. The Consolidated Trust invests, records, and reports these proceeds in the manner set forth by the U.S. Treasury and Internal Revenue Service to maintain the tax-exempt status of the bonds. For MCA, arbitrage liability was \$32,371 and \$19,447 at June 30, 2020 and 2019, respectively.

III. D. NOTES PAYABLE

Notes Payable Revolving Loans

The Trust borrows funds from time to time for water and wastewater improvements from the Oklahoma Water Resources Board (OWRB) utilizing the Drinking Water State Revolving Fund (DWSRF) and the Clean Water State Revolving Fund (CWSRF). Upon completion of the construction projects allocated to each loan, the final loan amounts are determined and closed to a long-term debt schedule. The term of the loans are 30 years, except for the 2009 CWSRF, which is 20 years. Principal and interest payments are semi-annual on September 15 and March 15.

Additionally the 2009 DWSRF and CWSRF loans each had a provision for a \$2,000,000 match in the form of principal forgiveness from the American Recovery and Reinvestment Act (ARRA) of 2009. This amount was deducted from those loan amounts for calculation of their respective debt repayment schedules.

On December 18, 2018, the Trust approved two revolving loans for a maximum of \$54,150,000 for water and wastewater line improvements. The 2019 Drinking Water and Clean Water OWRB notes will finance several water and wastewater projects. The interim effective interest rate for the 2019 DWSRF loan is 3.00%, payable on March 15 and September 15. Principal payments will commence the March 15 or September 15 following the date the project is completed or on September 15, 2020, and will continue semiannually for the term of the loan. The interim effective interest rate for the 2019 CWSRF loan is 2.65%, payable on March 15 and September 15. Principal payments will commence the march 15 or September 15. Principal payments will commence the march 15 or September 15. Principal payments will commence the term of the loan. The interim effective interest rate for the 2019 CWSRF loan is 2.65%, payable on March 15 and September 15. Principal payments will commence the term of the loan is 2.65%, payable on the term of the loan. The interim effective interest rate for the 2019 CWSRF loan is 2.65%, payable on March 15 and September 15. Principal payments will commence the March 15 or September 15 following the date the project is completed or on March 15, 2021, and will continue semiannually for the term of the loan.

On August 13, 2019, the Trust approved two revolving loans for a maximum of \$23,697,014 for water and wastewater line improvements. The 2020 Drinking Water and Clean Water OWRB notes will finance several water and wastewater projects. The interim effective interest rate for the 2020 DWSRF loan is 2.78%, payable on March 15 and September 15. Principal payments will commence the March 15 or September 15 following the date the project is completed or on March 15, 2022, and will continue semiannually for the term of the loan. The interim effective interest rate for the 2020 CWSRF loan is 2.51%, payable on March 15 and September 15. Principal payments will commence the March 15 or September 15. Principal payments will commence the March 15 or September 15. Principal payments will commence the March 15 or September 15. Principal payments will commence the March 15 or September 15. Principal payments will commence the March 15 or September 15. Principal payments will commence the March 15 or September 15. Principal payments will commence the March 15 or September 15. Principal payments will commence the March 15 or September 15. Principal payments will commence the March 15 or September 15 following the date the project is completed or on September 15, 2020, and will continue semiannually for the term of the loan.

On April 14, 2020, the Trust approved two revolving loans for a maximum of \$78,650,000 for water and wastewater line improvements. The 2020A Clean Water and 2020B Drinking Water OWRB notes will finance several water and wastewater projects. The interim effective interest rate for the 2020A CWSRF loan is 1.80%, payable on March 15 and September 15. Principal payments will commence the March 15 or September 15 following the date the project is completed or on March 15, 2022, and will continue semiannually for the term of the loan. The interim effective interest rate for the 2020B DWSRF loan is 2.03%, payable on March 15 and September 15. Principal payments will commence the March 15 or September 15. Principal paymen

NOTES TO FINANCIAL STATEMENTS June 30, 2020 and 2019

OKLAHOMA CITY WATER UTILITIES TRUST

Agreement			Interest			
Date	Loan Name	Loan Amount	Rate	Maturity Date	2020	2019
11/1/2009	2009 DWSRF (1)	\$5,412,339	3.57%	9/15/2040	\$ -	\$4,351,591
11/1/2009	2009 CWSRF (1)	6,167,735	2.86	3/15/2031	3,825,077	4,116,161
12/1/2010	2010 DWSRF	29,424,009	3.74	3/15/2043	-	25,574,394
3/1/2015	2015 DWSRF	35,838,000	2.93	3/15/2046	32,680,225	33,479,586
6/1/2015	2015 CWSRF	611,235	2.71	3/15/2046	555,630	570,074
4/1/2016	2016 DWSRF	65,550,000	2.55	9/15/2047	61,111,807	62,617,606
11/1/2016	2017 DWSRF (2)	57,300,000	2.98	9/15/2049	54,319,722	49,326,600
12/1/2017	2018A CWSRF	15,550,000	2.43	3/15/2043	14,515,955	14,979,395
12/1/2017	2018B CWSRF	15,550,000	2.50	3/15/2043	15,374,821	13,970,137
12/1/2017	2018C CWSRF (2)	37,700,000	2.50	3/15/2043	19,893,874	-
1/1/2018	2018 DWSRF (2)	52,500,000	2.78	9/15/2049	37,495,109	7,863,421
1/1/2019	2019 DWSRF	20,000,000	3.00	3/15/2050	20,000,000	15,285,188
1/1/2019	2019 CWSRF (2)	34,150,000	2.65	9/15/2050	19,539,584	545,525
10/9/2019	2020 DWSRF (3)	21,750,014	2.78	9/15/2051	-	-
10/9/2019	2020 CWSRF (3)	1,947,000	2.51	3/15/2050	-	-
6/17/2020	2020A CWSRF (3)	4,650,000	1.80	9/15/2051	-	-
6/17/2020	2020B DWSRF (3)	74,000,000	2.03	9/15/2052		-
	、	· ·			<u>\$279,311,804</u>	<u>\$232,679,678</u>

(1) The 2009 DWSRF and CWSRF loan amounts are net of the \$2,000,000 ARRA Grant for each loan.

(2) Financing is not finalized.

(3) There are no draws on this loan as of June 30, 2020.

Notes Payable Requirements to Maturity

OCWUT's outstanding notes payable related to the state revolving fund loans of \$279,311,804 contain a provision that in the event of a default, all payments payable to the end of the agreement become immediately due if OCWUT is unable to make a payment.

	Notes Payable (1)			
	Principal	Interest		
2021	\$10,680,702	\$4,833,451		
2022	11,357,709	7,554,156		
2023	11,468,520	7,360,360		
2024	11,572,399	7,171,153		
2025	11,699,113	6,956,699		
2026-2030	55,117,966	30,676,115		
2031-2035	49,519,329	23,757,060		
2036-2040	50,081,036	17,068,346		
2041-2045	43,255,672	8,377,307		
2046-2050	24,559,358	2,089,420		
	<u>\$279,311,804</u>	<u>\$115,844,067</u>		

(1) All notes payable are from private placements.

III. E. COMPENSATED ABSENCES

MCA compensated absences balances changed from 2019 to 2020 by accruals of \$24,633 and usages of \$15,704 compared to changes in accruals of \$22,329 and usages of \$15,116 from 2018 to 2019.

III. F. REVENUE BONDS

Unamortized Bond Discount/Premium

	2020		2019	
	OCWUT	MCA	OCWUT	MCA
Bonds payable	\$383,205,000	\$17,780,000	\$397,445,000	\$23,045,000
Unamortized bond premium (discount)	37,217,421	<u>(51,681)</u>	40,426,133	<u>(89,044)</u>
Bonds payable, net	<u>\$420,422,421</u>	<u>\$17,728,319</u>	<u>\$437,871,133</u>	<u>\$22,955,956</u>

Water Revenue Bond Indentures and Covenants

OCWUT

OCWUT has at various times issued bonds for the purpose of financing the acquisition, construction, and equipping of the City's water and wastewater systems. The bonds are collateralized by a lien on all facilities constructed with the bond proceeds and by the OCWUT's leasehold interest in the presently existing water and wastewater systems of the City, including lease rentals, water revenues, wastewater revenues, and other revenues derived from these systems.

The general bond indenture and its supplements require the use of revenue, bond, operations and maintenance, reserve, construction, and renewal and replacement accounts, which have been combined for financial reporting purposes. These accounts are held in trust by banks and managed pursuant to terms of the indenture agreement. The indenture provides that gross revenues from operations will be deposited into the revenue account and transfers will be made to the other accounts for current requirements on a monthly basis.

However, if the payments and deposits required by the general bond indenture are made on or before the 20th day of the month, then during the subsequent month, the gross revenues may be deposited as received directly into OCWUT's operating fund, which is not subject to the lien of the indenture. For the years ended June 30, 2020 and 2019, required accounts were maintained in accordance with the bond indenture.

The bonds are generally subject to prior redemption, in part or in whole, at the option of the Trustees. Certain bonds are subject to a redemption premium of up to 2% of par value, as described in the various bond indentures, if redeemed prior to scheduled dates.

The general bond indenture provides the OCWUT Trustees will fix, maintain, charge, and collect a schedule of rates for use of the facilities of the Trust estate that will provide, in every year, net revenues which provide at least 120% of the maximum amount required for debt service. For the years ended June 30, 2020 and 2019, the schedule of rates in effect provided revenues in excess of the minimum requirements.

Bond discounts or premiums, and the difference between the reacquisition price and the net carrying value of refunded debt are capitalized and amortized over the terms of the respective bonds using a method that approximates the effective interest method.

MCA

In fiscal year 1993 MCA issued Series 1992 Water Revenue Bonds in the amount of \$91,860,000. The bonds are secured by the OCWUT Agreement, dated December 1, 1992, which details OCWUT's pledge of water utility revenues not otherwise pledged or required by OCWUT. OCWUT is required to provide cash payments as needed to MCA. Pursuant to the OCWUT Agreement, OCWUT granted a security interest in its revenues, which are not required for debt service, reserves, other outstanding requirements, and operations and maintenance expenses. OCWUT is required to transfer the funds necessary for MCA to pay the principal and interest on the bonds annually, net of funds available from MCA. MCA has recorded an advance from OCWUT to recognize the amount due under the OCWUT Agreement.

The general bond indenture provides the Trustees of MCA will generate an amount annually to equal 100% of the annual principal and interest requirements on the bonds for the year, plus generate an amount necessary to comply in all respects with the terms and provisions of the bond indenture. The MCA trust indenture details how the revenues will be generated from aliquot share payments from Participants for this purpose. Amounts received from Participants and OCWUT are considered in determining the amount needed to comply with the indenture requirements.

The bond indenture and its supplement require the use of bond proceeds, project, revenue, and bond accounts. These accounts are held in trust by banks and managed pursuant to terms of the indenture agreement. The indenture provides that gross revenues from operations will be deposited in the revenue account and transfers will be made to the other accounts for current requirements on a monthly basis. However, if the payments and deposits required by the bond indenture are made on or before the 25th day of the month, then during the subsequent month, the gross revenues may be deposited as received directly into MCA's operating fund, which is not subject to the lien of the indenture. For the years ended June 30, 2020 and 2019, required accounts were maintained in accordance with the bond indenture.

		OCWUT	
Fiscal Year	Principal	Interest	Total
2021	\$14,075,000	\$17,211,394	\$31,286,394
2022	13,160,000	16,607,219	29,767,219
2023	13,730,000	15,953,010	29,683,010
2024	17,630,000	15,174,667	32,804,667
2025	20,010,000	14,266,988	34,276,988
2026-2030	75,835,000	60,388,056	136,223,056
2031-2035	91,740,000	41,492,174	133,232,174
2036-2040	84,195,000	21,911,049	106,106,049
2041-2045	42,635,000	6,611,253	49,246,253
2046-2050	10,195,000	406,075	<u>10,601,075</u>
	<u>\$383,205,000</u>	<u>\$210,021,885</u>	<u>\$593,226,885</u>
		MCA	
Fiscal Year	Principal	Interest	Total
2021	\$5,585,000	\$1,066,800	\$6,651,800
2022	5,920,000	731,700	6,651,700
2023	6,275,000	376,500	<u>6,651,500</u>
	<u>\$17,780,000</u>	<u>\$2,175,000</u>	<u>\$19,955,000</u>

Bonded Debt Service to Maturity

Revenue Bonds Outstanding

					Principal	Balance
Water and Sewer	Original Amount	Interest	Issue	Final		
System Bonds	Issued	Rate	Date	Maturity	2020	2019
OCWUT Series 2009A	70,290,000	3.00% to 5.625%	10/20/2009	2039	\$10,775,000	\$12,665,000
OCWUT Series 2009B	47,470,000	3.00% to 5.625%	10/20/2009	2039	8,020,000	9,530,000
OCWUT Series 2011	68,725,000	0.60% to 4.80%	2/9/2011	2040	57,400,000	58,995,000
OCWUT Series 2013	167,760,000	3.25% to 5.00%	3/14/2013	2042	146,335,000	153,475,000
OCWUT Series 2015	67,650,000	3.00% to 5.00%	2/4/2015	2045	65,210,000	66,460,000
OCWUT Series 2016	97,135,000	3.04% to 5.00%	11/17/2016	2046	95,465,000	96,320,000
MCA Series 1992	91,860,000	3.00% to 6.00%	12/1/1992	2023	17,780,000	23,045,000
					<u>\$400,985,000</u>	<u>\$420,490,000</u>

Bond Defeasance

Prior Years Defeasance

OCWUT defeased certain outstanding revenue bonds by placing proceeds of new bonds in an irrevocable escrow account to provide for all future debt service payments on the old bonds. This resulted in a transfer of the liability to the irrevocable escrow account. Accordingly, the trust accounts and the defeased bonds are not included in the Consolidated Trust's financial statements.

Outstanding Defeased Bonds

Outstanding Dereased Donus	0.1.1		Outstanding Balance		
OCWUT Series 2009A	Original <u>Amount Defeased</u> \$51,030,000		<u>2020</u> \$ -	<u>2019</u> \$51,030,000	
Bond Coverage					
	2020)	201	19	
	OCWUT	MCA	OCWUT	MCA	
Gross revenue, including non-operating revenues and transfers in	\$293,006,277	\$8,311,184	\$270,057,610	\$7,739,335	
Expenses and transfers, excluding					
depreciation and amortization	142,376,092	<u>754,852</u>	128,154,647	<u>547,599</u>	
Net revenue available for debt service	<u>\$150,630,185</u>	<u>\$7,556,332</u>	<u>\$141,902,963</u>	<u>\$7,191,736</u>	
Principal amounts	\$20,010,000	\$5,265,000	\$20,010,000	\$4,970,000	
Interest amounts	14,266,988	1,382,700	14,266,988	1,680,900	
Total debt service requirements	<u>\$34,276,988</u>	<u>\$6,647,700</u>	<u>\$34,276,988</u>	<u>\$6,650,900</u>	
Revenue bond coverage (1)	<u>4.39</u>	<u>1.14</u>	<u>4.13</u>	<u>1.08</u>	

(1) Per the agreement of support between the Authority and OCWUT, the bond coverage is always 1.0 and any difference above or below the required coverage is attributed to the timing of transfers received from OCWUT.

NOTES TO FINANCIAL STATEMENTS June 30, 2020 and 2019

The OCWUT bond indentures require the payment of principal and interest before any other expenditures may be made. In addition, depreciation and amortization expenses are excluded from the direct expenses as they do not affect funds available for debt service. Per the bond indenture, principal and interest amounts are derived from the highest aggregate annual principal and interest amounts outstanding. The required revenue bond coverage for OCWUT is 1.2.

The MCA bond indenture requires the payment of principal and interest before any other expenditures may be made. Gross revenue includes operating and non-operating revenues and transfers. In addition, depreciation and amortization expenses are excluded from the direct expenses as they do not affect funds available for debt service. The required revenue bond coverage for MCA is 1.0.

III. G. CHANGES IN LONG-TERM LIABILITIES

	2020					
	Balance			Balance	Due Within	Due After One
`	July 1, 2019	Issued	Retired	June 30, 2020	One Year	Year
Intergovernmental payable (1)	\$19,447	\$12,924	\$ -	\$32,371	\$ -	\$32,371
Compensated absences	79,366	24,633	15,704	88,295	16,905	71,390
Notes payable (2)	232,679,678	82,894,083	36,261,957	279,311,804	10,680,702	268,631,102
OCWUT revenue bonds	437,871,133	-	17,448,712	420,422,421	14,075,000	406,347,421
MCA revenue bonds	22,955,956	<u> </u>	5,227,637	17,728,319	5,585,000	12,143,319
	<u>\$693,605,580</u>	<u>\$82,931,640</u>	<u>\$58,954,010</u>	<u>\$717,583,210</u>	<u>\$30,357,607</u>	<u>\$687,225,603</u>
	2019					
			20)19		
	Balance		20	Balance	Due Within	Due After One
	Balance July 1, 2018	Issued	20 Retired		Due Within One Year	Due After One Year
Intergovernmental payable (1)		Issued \$19,447		Balance		
Intergovernmental payable (1) Compensated absences	July 1, 2018		Retired	Balance June 30, 2019	One Year	Year
	July 1, 2018 \$12,500,000	\$19,447	Retired \$12,500,000	Balance June 30, 2019 \$19,447	One Year \$ -	Year \$19,447
Compensated absences	July 1, 2018 \$12,500,000 72,153	\$19,447 22,329	Retired \$12,500,000 15,116	Balance June 30, 2019 \$19,447 79,366	<u>One Year</u> \$ - 15,978	Year \$19,447 63,388
Compensated absences Notes payable (2)	July 1, 2018 \$12,500,000 72,153 173,075,774	\$19,447 22,329	Retired \$12,500,000 15,116 4,145,819	Balance June 30, 2019 \$19,447 79,366 232,679,678	One Year \$ - 15,978 7,591,605	Year \$19,447 63,388 225,088,073

(1) Intergovernmental payable does not include amounts payable within one year.

(2) All notes payable are from private placements.

III. H. SEGMENT INFORMATION AND PLEDGED REVENUES

OCWUT and MCA issued revenue bonds to support their water and wastewater activities. The financial statements report revenue-supported debt. OCWUT recognized \$173,851,562 and \$155,916,902 in water charges and \$104,680,128 and \$97,484,670 in wastewater charges in 2020 and 2019, respectively. MCA recognized \$7,506,581 and \$7,164,328 in aliquot share revenues in 2020 and 2019, respectively.

NOTES TO FINANCIAL STATEMENTS June 30, 2020 and 2019

OKLAHOMA CITY WATER UTILITIES TRUST

IV. NET POSITION

Net Investment in Capital Assets

	202	0	2019	
	OCWUT	MCA	OCWUT	MCA
Capital assets, net	\$1,461,726,923	\$73,875,965	\$1,351,709,444	\$73,751,618
Retainages and accounts payable	(24,988,038)	(91,173)	(25,278,911)	(28,415)
Notes payable	(279,311,804)	-	(232,679,678)	-
Commercial paper	(38,000,000)	-	(31,000,000)	-
Construction accounts funded with proceeds	247,968	-	342,069	-
Bonds payable, net	(420,422,421)	(17,728,319)	(437,871,133)	(22,955,956)
Deferred amount on refunding	10,407,607	-	10,869,569	-
Bond accounts funded with bond proceeds	19,171,892	1,152,500	21,105,190	1,152,500
Bond issuance costs paid with bond proceeds	2,836,999	897,078	3,118,876	897,078
- •	<u>\$731,669,126</u>	<u>\$58,106,051</u>	<u>\$660,315,426</u>	<u>\$52,816,825</u>

Restricted for Capital Projects

	2020		2019	
	OCWUT	MCA	OCWUT	MCA
Commercial paper reserve for construction projects	\$247,968	\$ -	\$341,702	\$ -
Commercial paper construction account				
funded with proceeds	(247,968)	-	(341,702)	-
State revolving fund project account	<u>384</u>		<u>367</u>	
	<u>\$384</u>	<u>s -</u>	<u>\$367</u>	<u>s -</u>

Restricted for Debt Service

	2020		2019	
	OCWUT	MCA	OCWUT	MCA
Debt principal and interest accounts	\$24,777,378	\$3,538,147	\$25,647,167	\$3,566,646
Bond reserve	35,849,547	6,876,158	36,027,361	6,875,647
Bond reserve funded with bond proceeds	(19,171,892)	(1,152,500)	(21,105,190)	(1,152,500)
Interest receivable on bond investments	3,349	272,851	137,884	235,509
Current bond interest payable and commercial paper	<u>(10,827,952)</u>	<u>(533,400)</u>	<u>(11,007,756)</u>	<u>(691,350)</u>
	\$30,630,430	\$9.001.256	\$29.699.466	\$8,833,952

Unrestricted

	2020		2019	
Unrestricted	<u>OCWUT</u> \$288.007.475	<u>MCA</u> (\$808.711)	<u>OCWUT</u> \$279 931 547	<u>MCA</u> (\$902,605)
Unrestricted	3200,007,473	<u>(3000,/11)</u>	32/9,931,347	13902,0031

V. REVENUES AND EXPENSES

Special Assessments

Water or sewer special assessments are levied against a group of homes to pay for construction or extension of service by OCWUT. OCWUT charges each homeowner for their individual share of the construction cost, amortized over a 10-year period. Amounts receivable are reported with accounts receivable. On March 27, 2018 the City Council adopted and set the assessment roll for the Water Improvement District for the Clifford Farms Subdivision. The total cost of improvements at Clifford Farms was \$445,555 to be paid equally by all residents over a 10-year period with an interest rate of 4.1%.

In fiscal year 2020 and 2019, OCWUT collected special assessment revenue of \$198,410 and \$9,153, respectively.

Lease Revenues

Cancelable and Short-Term Leases

	2020	2019
<u>CURRENT</u>		
Land and property rentals	\$319,176	\$339,966
Communication tower rentals	<u>139,933</u>	<u>124,321</u>
	<u>\$459,109</u>	<u>\$464,287</u>

Non-cancelable Leases

OCWUT leases certain land at Lake Hefner to the Oklahoma City Boat Club for its headquarters, docks, wet stalls, etc. The current lease term began September 1, 2009 and is for 25 years. In consideration, the Boat Club paid OCWUT \$750 annually for the first 5 years. Annual payments increase by \$250 every 5 years thereafter through the end of the lease term.

OCWUT leases a section of land at Lake Stanley Draper to the Cleveland County Public Facilities Authority. The lease is in effect until 2034 with annual payments of \$250.

OCWUT leases wet and dry boat stalls at various locations with lease terms from April 1st to March 31st. Rental income in 2020 and 2019 related to these leases was \$245 thousand and \$221 thousand, respectively.

OCWUT has a surface use lease with Sunoco Pipeline LP to use the Deer Creek Wastewater Treatment Plant property to operate and maintain a crude oil pipeline compressor station with related facilities. The lease is in effect until 2021 with annual payments of \$2 thousand.

OCWUT allows the City to utilize an area of Southeast Park otherwise known as Kitchen Lake Park for recreational and park purposes for the benefit of its citizens for an annual lease payment of \$2,736. The current lease term continues until October 31, 2052.

Minimum Rentals on Non-Cancelable Leases	
2021	\$167,107
2022	4,236
2023	4,236
2024	4,236
2025	4,257
Thereafter	<u>92,895</u>
	<u>\$276,967</u>
Rental Income	<u>\$252,854</u>

Lease Expenses

On November 3, 2009, OCWUT entered into a lease agreement with Oklahoma Property Investors II, LLC. for storage of line maintenance equipment in a climate controlled setting. On May 1, 2015 the lease was amended to add 1,735 of additional square feet. The lease may be renewed annually by written notice from OCWUT and written acceptance by Oklahoma Property Investors II, LLC and allows for an annual increase of 3%. The lease was renewed on November 4, 2019 for one year with an annual cost of \$49,681.

On June 19, 2018, OCWUT entered into a lease agreement with 500 West Main, LLC. to lease commercial office space. The term of the lease is 60 months with an annual payment of \$110,310 for the first three years and \$117,664 for the fourth and fifth year.

On December 3 ,2019, OCWUT entered into a lease agreement with Clifford Power Systems, Inc. for emegergency power generator services. The term of the lease was six years and has an annual estimated cost of \$1,500,000. On January 7, 2020, OCWUT entered into a seperate contract for emergency power generators at the Hefner Water Treatment Plant due to the plants electrical demand. The term of the lease is for three years and has an annual estimated cost of \$1,200,000.

Minimum Rentals on Non-Cancelable Leases

2021	\$1,567,990
2022	1,519,274
2023	1,009,274
2024	398,157
2025	194,482
	\$4,689,177

VI. INTERFUND TRANSACTIONS

VI. A. INTERFUND BALANCES

Advances Within the Consolidated Trust

Advance to MCA

The McGee Creek Project is a water supply reservoir constructed by the Federal government and accepted by the MCA in fiscal year 1991. MCA was required to repay the municipal and industrial portion of the construction costs, plus interest, to the Federal government. The original amount of the obligation to the Federal government was \$129,311,452. During fiscal year 1992, the U.S. Department of Interior, in response to MCA's protest, reduced the liability for reimbursable costs to \$86,045,326, provided that the buy-out would be financed with tax-exempt debt.

In fiscal year 1993, MCA sold Series 1992 Water Revenue Bonds in the amount of \$91,860,000. Proceeds from the Series 1992 Water Revenue Bonds, supplemented by an advance in the amount of \$5,500,000 from OCWUT, funded the prepayment of MCA's obligation to the Federal government along with costs of issuance and necessary bond reserves.

In August 1992, the MCA trust indenture was amended to define the relationship between MCA and Participants, including OCWUT. Payment of the aliquot share of the costs affords the Participants the right to store and transport water they are permitted to use. The portion of funds paid to MCA by the Participants for aliquot shares are a period cost. Payments to MCA from Participants reduce the aliquot share payments receivable.

Under the OCWUT Agreement, OCWUT has pledged its net revenues, which are not required for debt service, reserves, other outstanding requirements, and operations and maintenance expenses for the repayment of the Series 1992 Water Revenue Bonds. OCWUT will transfer the funds necessary to pay the principal and interest on MCA's liability under the MCA Bonds through December 31, 2021, at which time the MCA bond reserve will make the debt service payments until the bonds are fully paid January 1, 2023.

OCWUT has transferred funds in excess of it's aliquot share to MCA under the OCWUT Agreement. The amount of funds advanced to MCA was \$61,139,929 and \$59,118,418 as of June 30, 2020 and 2019, respectively.

Receivable from the City

	Purpose	<u>2020</u>	<u>2019</u>
City General Fund	Deposits held by City	\$121,905	\$127,469
City General Fund	Utility billing	128,415	-
City Public Property Authority	Utility billing	3,663	-
City Water and Wastewater Fund	Utility billing	694,518	474,586
City Grant Management Fund	Grant related		
	cost reimbursement	15	-
Oklahoma City Environmental Assistance Trust	Utility billing	5,351	-
City Medical Services Fund	Utility billing	554	-
City Stormwater Drainage Fund	Utility billing	<u>1,044</u>	<u> </u>
		<u>\$955,465</u>	<u>\$602,055</u>
Payable to the City			
Fuyable to the City			
<u>CURRENT</u>	Purpose	<u>2020</u>	<u>2019</u>
City General Fund	Payment in lieu of	\$2,675,684	\$3,114,388
	franchise fees (PILOT),		
	mowing and utility lease		
City General Fund	Procard reimbursements	157	2,733
City General Fund	Utility billing	-	589
City Fleet Service Fund	Utility billing	6,027	36,057
City Grants Management Fund	Federal Grant Match	185	-
Oklahoma City Environmental Assistance Trust	Utility billing	21,993	31,942
City Medical Services Fund	Utility billing	-	5,287
City Water and Wastewater Fund	Utility billing	9,483	19,532
City Water and Wastewater Fund	Cost reimbursement	1,163,251	6,801,519
City General Fund	Procard reimbursements	5,249	-
City Stormwater Drainage Fund	Utility billing	<u> </u>	<u>5,913</u>
		<u>\$3,882,029</u>	<u>\$10,017,960</u>
NON-CURRENT			
City Water and Wastewater Fund	Cost reimbursement	<u>\$57,177,722</u>	<u>\$53,995,230</u>

Cost Reimbursement Receivable (Payable) From City Water and Wastewater Fund

City employees perform all administrative and management services for OCWUT. Reimbursements for the costs of these services are included in OCWUT's expenses. The advance represents the unfunded non-current liabilities of the City Water and Wastewater Fund.

	<u>2020</u>	<u>2019</u>
Beginning balance	(\$60,796,749)	(\$63,723,735)
Personal Services	(49,825,740)	(46,965,987)
Other services	(23,204,244)	(21,065,171)
Material and supplies	(10,763,077)	(10,416,849)
Interest income	617,623	533,620
Other non operating revenue	31,214	54,579
Reimbursement to the City	85,600,000	80,786,794
Advance from City Water and Wastewater Fund	<u>(\$58,340,973)</u>	<u>(\$60,796,749)</u>

VI. B. INTERFUND PAYMENTS

Payments To and From the City

PAYMENTS TO THE CITY

NON-OPERATING		<u>2020</u>	<u>2019</u>
City General Fund	PILOT fees	\$4,824,686	\$4,491,229
Grant Management Fund	Grant matching funds	-	575,829
City Water and Wastewater Fund	Capital lease reimbursement		13,206
		<u>\$4,824,686</u>	<u>\$5,080,264</u>

PILOT

PILOT fees are paid by OCWUT to the City for the exclusive right to provide water services to the citizens of the City.

VI. C. OTHER INTERFUND TRANSACTIONS

Aliquot Share Payments to MCA

Payments from OCWUT to MCA during fiscal year 2020 and 2019 were \$5,017,622 and \$4,649,627, respectively for OCWUT's aliquot share requirements.

Utility Lease Agreement

A water lease agreement dated August 1, 1960, amended July 1, 1986, and a separate wastewater lease agreement dated July 1, 1986, between OCWUT and the City provide that all City-owned water and wastewater system assets (as of the date of the lease, as well as property acquired thereafter) be leased to the OCWUT. The lease also provides that all revenue generated by these assets will accrue to OCWUT. Pursuant to a lease extension dated May 20, 2003, the water and wastewater lease term continues until June 30, 2050, or until all bonded debt has been paid or provision has been made for it to be paid, whichever is later. In connection with the lease extension, OCWUT is required to pay an annual lease payment of one percent of gross revenue receipts from residential and commercial utilities sales.

OCWUT Administration

City employees perform administrative and management services for the Consolidated Trust. OCWUT reimburses the City for the cost of services reported in the City Water and Wastewater Fund. MCA does not reimburse OCWUT for its share of these costs.

OCWUT Parks Charges

OCWUT pays the City Parks Department a fee based on costs incurred for services performed by the Parks Department.

Billing Services

In order to reduce cost and simplify payment for services by citizens, OCWUT bills the City for services provided by the City Solid Waste Management Fund, the City Stormwater Drainage Fund, and the City Medical Services Fund. Each fund pays OCWUT a fee for the cost of these services.

VII. DEFINED CONTRIBUTION PENSION

MCA employees participate in a deferred compensation, defined contribution plan (Plan) administered by Nationwide Retirement Systems and established through the U.S. Conference of Mayors and approved by MCA. Participants of the Plan are comprised of all eligible employees of MCA. All full-time employees are eligible. At June 30, 2020 and 2019, all eligible employees were participating in the Plan.

MCA and participants contribute 8% and 6%, respectively, to the Plan. Plan provisions and contribution requirements are established and amended by the Board of Trustees.

	Contributions		
Fiscal Year	Employer	Employee	
2020	\$14,549	\$10,831	
2019	14,025	10,494	
2018	13,029	9,760	
2017	12,272	9,203	
2016	12,309	9,232	

The Plan annual financial report, which includes financial statements and required supplementary information for the Plan, may be obtained from Nationwide Retirement Solutions, P.O. Box 182787, Columbus, Ohio 43218-2797.

VIII. COMMITMENTS

OCWUT

	2020	2019
Construction projects - system improvements	\$91,029,437	\$121,619,599
Contracted wastewater treatment services	17,369,933	28,949,888
	<u>\$108,399,370</u>	<u>\$150,569,487</u>

Construction projects are funded with commercial paper, utility charges, and OWRB loans.

IX. CONTINGENCIES

Litigation

At June 30, 2020 and 2019, OCWUT was party to legal proceedings which normally occur in utility operations. These legal proceedings are not likely to have a material adverse impact on OCWUT's financial position. OCWUT has not accrued any amounts related to pending litigation.

MCA is not party to any legal proceedings at June 30, 2020 or 2019.

Federal and State Grants

In the normal course of operations OCWUT receives grant funds from various Federal and state agencies. The grant programs are subject to audit by agents of the granting authorities for the purpose of ensuring compliance with grant funding conditions. Any liability for reimbursement that may arise as the result of these audits is not believed to be material.

X. RELATED PARTY TRANSACTIONS

Lake Atoka Reservation Association (LARA) - Jointly Governed Organizations

LARA was formed under the provisions of an interlocal agreement. The agreement provides that OCWUT will reimburse LARA for the budgeted or actual expenditures. The Trust reimbursed LARA for actual expenditures in fiscal year 2020 and 2019 in the amount of \$246,512 and \$270,273, respectively.

XI. SUBSEQUENT EVENT

Other Assets

On August 4, 2020 the OCWUT trust authorized the General Manager of the Oklahoma City Water Utilities Trust and designated municipal counselor to execute a proposed award/contract with the United States of America for the municipalization of the water and wastewater systems at Tinker Air Force Base for a term of 50 years. The final contract was signed by the Federal Government on September 9, 2020.

Refunding Loan

On May 12, 2020 the OCWUT trust authorized the defeasance of its outstanding 2009 Water and Sewer Revenue bonds and outstanding commercial paper loans through a Financial Assistance Program loan provided by the Oklahoma Water Resource Board. On July 1, 2020 a promissory note in the amount of \$43,565,000 was signed.

OCEAT - OCWUT Merger

On October 27, 2020, the City of Oklahoma City approved the general managers of the Oklahoma City Water Utilities Trust and the Oklahoma City Environmental Assistance Trust to prepare any documents associated with the consolidation of the Oklahoma City solid waste management services, water services, and wastewater services under the Oklahoma City Water Utilities Trust. The consolidation is expected to be completed in fiscal year 2021.



INDEPENDENT AUDITOR'S REPORT ON INTERNAL CONTROL OVER FINANCIAL REPORTING AND ON COMPLIANCE AND OTHER MATTERS BASED ON AN AUDIT OF FINANCIAL STATEMENTS PERFORMED IN ACCORDANCE WITH GOVERNMENT AUDITING STANDARDS

To the Board of Trustees **Oklahoma City Water Utilities Trust** Oklahoma City, Oklahoma

We have audited, in accordance with the auditing standards generally accepted in the United States of America and the standards applicable to financial audits contained in *Government Auditing Standards* issued by the Comptroller General of the United States, the financial statements of the business-type activities and each major fund of the Oklahoma City Water Utilities Trust (Trust), a discrete component unit of the City of Oklahoma City, Oklahoma, as of and for the years ended June 30, 2020 and 2019, and the related notes to financial statements, which collectively comprise the Trust's basic financial statements as listed in the table of contents, and have issued our report thereon dated November 20, 2020.

Internal Control over Financial Reporting

In planning and performing our audits of the financial statements, we considered the Trust's internal control over financial reporting (internal control) to determine the audit procedures that are appropriate in the circumstances for the purpose of expressing our opinions on the financial statements, but not for the purpose of expressing an opinion on the effectiveness of the Trust's internal control. Accordingly, we do not express an opinion on the effectiveness of the Trust's internal control.

A deficiency in internal control exists when the design or operation of a control does not allow management or employees, in the normal course of performing their assigned functions, to prevent, or detect and correct misstatements on a timely basis. A *material weakness* is a deficiency, or combination of deficiencies, in internal control, such that there is a reasonable possibility that a material misstatement of the entity's financial statements will not be prevented, or detected and corrected on a timely basis. A *significant deficiency* is a deficiency, or a combination of deficiencies, in internal control that is less severe than a material weakness, yet important enough to merit attention by those charged with governance.

Our consideration of internal control was for the limited purpose described in the first paragraph of this section and was not designed to identify all deficiencies in internal control that might be material weaknesses or significant deficiencies. Given these limitations, during our audit we did not identify any deficiencies in internal control over financial reporting that we consider to be material weaknesses. However, material weaknesses may exist that have not been identified.

Compliance and Other Matters

As part of obtaining reasonable assurance about whether the Trust's financial statements are free of material misstatement, we performed tests of its compliance with certain provisions of laws, regulations, contracts and grant agreements, noncompliance with which could have a direct and material effect on the determination of financial statement amounts. However, providing an opinion on compliance with those provisions was not an objective of our audit and, accordingly, we do not express such an

opinion. The results of our tests disclosed no instances of noncompliance or other matters that are required to be reported under *Government Auditing Standards*.

Purpose of this Report

The purpose of this report is solely to describe the scope of our testing of internal control and compliance and the results of that testing, and not to provide an opinion on the effectiveness of the Trust's internal control or on compliance. This report is an integral part of an audit performed in accordance with *Government Auditing Standards* in considering the Trust's internal control and compliance. Accordingly, this communication is not suitable for any other purpose.

Allen, Gibbs & Houlik, L.C.

CERTIFIED PUBLIC ACCOUNTANTS

November 20, 2020 Wichita, Kansas